



Santa Monica Community College District BOARD OF TRUSTEES

> TUESDAY, NOVEMBER 2, 2010

Santa Monica College Board Room (Business Building Room 117) 1900 Pico Boulevard Santa Monica, California

> 5:30 p.m.– Closed Session 7:00 p.m. – Public Meeting

The complete agenda may be accessed on the Santa Monica College website: http://www.smc.edu/admin/trustees/meetings/

Written requests for disability-related modifications or accommodations, including for auxiliary aids or services that are needed in order to participate in the Board meeting are to be directed to the Office of the Superintendent/President as soon in advance of the meeting as possible.

PUBLIC PARTICIPATION Addressing the Board of Trustees

Members of the public may address the Board of Trustees by oral presentation **concerning any subject that lies within the jurisdiction of the Board of Trustees** provided the requirements and procedures herein set forth are observed:

1. Individuals wishing to speak to the Board at a Board of Trustees meeting during Public Comments or regarding item(s) on the agenda must complete an information card with name, address, name of organization (if applicable) and the topic or item on which comment is to be made.

Five minutes is allotted to each speaker per topic. If there are more than four speakers on any topic or item, **the Board reserves the option of limiting the time for each speaker**. A speaker's time may not be transferred to another speaker.

Each speaker is limited to one presentation per specific agenda item before the Board, and to one presentation per Board meeting on non-agenda items.

General Public Comments and Consent Agenda

- The card to speak during Public Comments or on a Consent Agenda item must be submitted to the recording secretary at the meeting **before** the Board reaches the Public Comments section in the agenda.
- Five minutes is allotted to each speaker per topic for general public comments or per item in the Consent Agenda. The speaker must adhere to the topic. Individuals wishing to speak during Public Comments or on a specific item on the Consent Agenda will be called upon during Public Comments.

Major Items of Business

- The card to speak during Major Items of Business must be submitted to the recording secretary at the meeting **before** the Board reaches that specific item in the Major Items of Business in the agenda.
- Five minutes is allotted to each speaker per item in Major Items of Business. The speaker must adhere to the topic. Individuals wishing to speak on a specific item in Major Items of Business will be called upon at the time that the Board reaches that item in the agenda.

Exceptions: This time allotment does not apply to individuals who address the Board at the invitation or request of the Board or the Superintendent

2. Any person who disrupts, disturbs, or otherwise impedes the orderly conduct of any meeting of the Board of Trustees by uttering loud, threatening, or abusive language or engaging in disorderly conduct shall, at the discretion of the presiding officer or majority of the Board, be requested to be orderly and silent and/or removed from the meeting.

No action may be taken on items of business not appearing on the agenda

Reference:	Board Policy Section 1570	
	Education Code Section 72121.5	
	Government Code Sections 54954.2, 54954.3, 54957.9	

••

REGULAR MEETING

SANTA MONICA COMMUNITY COLLEGE DISTRICT

November 2, 2010

AGENDA

A meeting of the Board of Trustees of the Santa Monica Community College District will be held in the Santa Monica College Board Room (Business Building Room 117), 1900 Pico Boulevard, Santa Monica, California, on Tuesday, November 2, 2010.

The agenda includes the following items: (Items for action - recommendations - are listed numerically; items for information are listed alphabetically).

I. ORGANIZATIONAL FUNCTIONS

- A Call to Order 5:30 p.m.
- B Roll Call
- C Public Comments on Closed Session Items

II. CLOSED SESSION

III. PUBLIC SESSION - ORGANIZATIONAL FUNCTIONS

- D Pledge of Allegiance
- E Closed Session Report
- F Public Comments

IV. SUPERINTENDENT'S REPORT

Updates:

- Associated Students
- Health Care Benefits

Management Association Report

V. ACADEMIC SENATE REPORT

VI. MAJOR ITEMS OF BUSINESS

G	Report: Institutional Effectiveness	6
#I	Appointment of Personnel Commissioner	7
#2	2010-2011 Quarterly Budget Report and Budget Outlook	8

VII. CONSENT AGENDA

<u>Approval of Minutes</u>

#3	Approval of Minutes:	October 5, 2010 (Regular Meeting)	9
----	----------------------	-----------------------------------	---

VII. **CONSENT AGENDA** (continued)

Grants and Contracts

# 4	Acceptance of Grants and Budget Augmentation	10
#5	Contract for Promotion Editor Certificate	13
#6	Change of Subcontractor Name/Term of Contract for AAPIA Project	14
#7	Contracts for KCRW	15
#8	Contracts to Establish Health Reimbursement Arrangement ("HRA")	16
# 9	Ratification of Contracts and Consultants	18

<u>Human Resources</u>

#10	Academic Personnel	19
#11	MOU with CSEA for Winter Intersession 2011	19
#I2	Classified Personnel – Regular	20
#I3	Classified Personnel – Limited Duration	22
#14	Classified Personnel – Non Merit	22

Facilities and Fiscal

#15	Budget Transfers	23
#I6	Resolution – Temporary Interfund Cash Borrowing	24
#17	Gann Limit, 2010-2011	25
#18	Commercial Warrant Register	26
#I 9	Direct, Benefit and Student Grant Payments	26
#20	Purchasing	
	A Award of Purchase Orders	27
	B Declaration of Surplus Vehicle	27

VIII. CONSENT AGENDA - Pulled Recommendations

IX. INFORMATION

ICitizens' Bond Oversight Committee Meeting, October 20, 201028

X. BOARD COMMENTS AND REQUESTS

IX. ADJOURNMENT

The next regular meeting of the Santa Monica Community College District Board of Trustees will be **Tuesday, December 7, 2010** at 7 p.m. (5:30 p.m. if there is a closed session) Santa Monica College Board Room and Conference Center, Business Building Room 117, 1900 Pico Boulevard, Santa Monica, California.

APPENDIX A:	Institutional Effectiveness
-------------	-----------------------------

APPENDIX B: 2009-10 Quarterly Budget Report

SANTA MONICA COMMUNITY COLLEGE DISTRICT

REGULAR MEETING

November 2, 2010

I. ORGANIZATIONAL FUNCTIONS

- A <u>CALL TO ORDER 5:30 p.m.</u>
- B <u>ROLL CALL</u> Judge David Finkel (Ret.), Chair Dr. Andrew Walzer, Vice-Chair Dr. Susan Aminoff Dr. Nancy Greenstein Louise Jaffe Dr. Margaret Quiñones-Perez Rob Rader Michael Song, Student Trustee
- C <u>PUBLIC COMMENTS ON CLOSED SESSION ITEMS</u>

II. CLOSED SESSION

CONFERENCE WITH LABOR NEGOTIATORS (Government Code Section 54957.6) Agency designated representatives: Marcia Wade, Vice-President, Human Resources		
Employee Organization:		Robert Myers, Campus Counsel CSEA, Chapter 36
CONFERENCE WITH LAB	OR NEGOTIA	TOR (Government Code Section 54957.6)
Agency designated represent	tatives:	Marcia Wade, Vice-President, Human Resources
		Robert Myers, Campus Counsel
Employee Organization:		Santa Monica College Faculty Association
CONFERENCE WITH LABOR NEGOTIATOR (Government Code Section 54957.6)		
Agency designated representatives:		Marcia Wade, Vice-President, Human Resources
		Robert Myers, Campus Counsel
Employee Organization:		Santa Monica College Police Officers Association
REAL PROPERTY (Governm	nent Code Sect	cion 54956.8)
Property Address:		College Olympic Shuttle Lot/3400-3500 Airport Avenue
Under Negotiation:		onditions of Land Swap with City of Santa Monica
	· · · · · · · · · · · · · · · · · · ·	

College Negotiator: Dr. Chui L. Tsang Property Representative: Rod Gould, City Manager

CONFERENCE WITH LEGAL COUNSEL-EXISTING LITIGATION (Government Code Section 54956.9(a))

- (1) Name of case: PERB Case No. LA-CE-5489-E
- (2) Name of Case: Appeal of Title 5 Complaint Determination

III. PUBLIC SESSION - ORGANIZATIONAL FUNCTIONS

- D <u>PLEDGE OF ALLEGIANCE</u>
- E <u>CLOSED SESSION REPORT</u>
- F PUBLIC COMMENTS

Santa Monica Community College District

November 2, 2010

MAJOR ITEMS OF BUSINESS

INFORMATION ITEM G

SUBJECT: INSTITUTIONAL EFFECTIVENESS

<u>SUBMITTED BY</u>: Superintendent/President

SUMMARY:

Institutional effectiveness is the systematic and continuous process of measuring performance of a college relative to its mission and goals. The report is an assessment of institutional effectiveness at Santa Monica College (SMC). Developed by the Office of Institutional Research with the college's senior administration and the Research Advisory Board, the contents of the SMC Institutional Effectiveness Report are guided by the college's vision and mission, the goals and supporting goals, and the key strategic initiatives in the college's Master Plan for Education. The purpose of the report is to document performance across various indicators related to college programs, services, and the diverse constituencies it serves; in addition, the report serves to support college planning and decision-making processes with focused data and information. This is the first edition of the SMC Institutional Effectiveness Report. Subsequent reports will be reviewed and updated on an annual basis.

At the highest level, the Institutional Effectiveness Report is guided by SMC's mission, vision and core values, and institutional learning outcomes. The report is divided into five sections which coincide with the five supporting goals -- innovative and responsive academic environment; supportive learning environment; supportive collegial environment; stable fiscal environment; and sustainable physical environment. Each section contains a set of performance indicators that provide a gauge for how well the college is doing in terms of meeting the supporting goals.

As the college's first report on institutional effectiveness, the document aims to provide baseline data to support college-wide discussion around college effectiveness and to guide departments and programs in their strategy/goal setting and planning. In addition, the first report focuses largely on the first two college supporting goals -- innovative and responsive academic and supportive learning environments. The report, in its first edition, is not meant to be comprehensive but rather to provide a starting point for building a functional framework for monitoring institutional effectiveness. The other three supportive goals will be expanded in future reports.

The baseline data included in the full report will be broadly disseminated as to facilitate, what is expected to be, a year-long debate through the college governance process that will lead to the adoption of target goals for each performance indicator. Those targets will be included in subsequent reports of institutional effectiveness and will become the basis against which to the college will monitor progress towards the established targets.

The Executive Summary of the Institutional Effectiveness report is included in Appendix A. The full report is available at:

http://mysmc.smc.edu/Projects/32/Trustees_Meeting_Information/Board_of_Trustees_Meetings/2010/IE _Executive_Summary.pdf

Santa Monica Community College District

November 2, 2010

MAJOR ITEMS OF BUSINESS

RECOMMENDATION NO. 1

SUBJECT:	APPOINTMENT OF PERSONNEL COMMISSIONER
SUBMITTED BY:	Chair and Vice-Chair, Board of Trustees
REQUESTED ACTION:	It is recommended that the Board of Trustees appoint a Santa Monica College Personnel Commission for a three-year term that commences December 1, 2010 and expires November 30, 2013.
<u>SUMMARY:</u>	The process of filling a position on the Personnel Commission requires that two members be appointed by Board of Trustees; two members be appointed by the classified employees of the District; and the fifth member is appointed by the four appointed commissioners. There were six qualified applicants for the Board-appointed position. The recommendation will be presented at the meeting.
	CSEA is reappointing Personnel Commission Dolores Press for another three-year term, commencing December 1, 2010.

MOTION MADE BY: SECONDED BY: STUDENT ADVISORY: AYES: NOES:

Santa Monica Community College District

November 2, 2010

MAJOR ITEMS OF BUSINESS

RECOMMENDATION NO. 2

SUBJECT: 2010-2011 QUARTERLY BUDGET REPORT/BUDGET OUTLOOK

SUBMITTED BY: Superintendent/President

<u>REPORT:</u> On October 8, 2010 the Governor signed into law the 2010-2011 State Budget. Over 100 days late, it was the latest State Budget in California history surpassing the previous record of 85 days in 2008-2009. The State Budget attempts to close an approximate \$19.4 billion dollar shortfall through (major items only):

- \$7.8 billion in budget cuts
- \$5.4 billion in federal funds (estimate)
- \$2.7 billion from borrowing and funding shifts
- \$1.4 billion in increased revenue assumptions
- \$1.2 billion in tax break delays
- \$900 million in one-time revenues from the sale and lease back of state office buildings

The 2010-2011 State Budget also suspends Prop 98 which results in a \$4.1 billion funding shortfall for K-14 when compared to the calculation. Under Prop 98 this shortfall will be made up in future years. The Community College portion of the State Budget contains a 0.00% Inflationary Adjustment, a 2.21% Enrollment Growth (approx. \$2.1 million for SMC), no increase in enrollment fees, no cuts to Cal Grants, and an increase in deferrals of \$129 million (resulting in a total deferral of payments by the State to the Community Colleges of \$832 million in 2010-2011).

As a result of the above and other changes the Districts projected deficit for the year has been reduced from approximately \$5.99 million to approximately \$5.21 million.

<u>REQUESTED ACTION</u>: Acknowledge receipt of the 2010-2011 Quarterly Budget Report and 311 Quarterly State Financials, as of September 30, 2010 (Appendix B).

<u>COMMENT</u>: The Board of Trustees is presented on a quarterly basis with a set of financial statements for the general fund along with the quarterly 311Q report required by the Chancellor's Office.

MOTION MADE BY: SECONDED BY: STUDENT ADVISORY: AYES: NOES:

BOARD OF TRUSTEES	Αςτιον
SANTA MONICA COMMUNITY COLLEGE DISTRICT	November 2, 2010

VII. CONSENT AGENDA

Any recommendation pulled from the Consent Agenda will be held and discussed in Section VIII, Consent Agenda – Pulled Recommendations

RECOMMENDATION:

The Board of Trustees take the action requested on Consent Agenda Recommendations #3-#20.

Recommendations pulled for separate action and discussed in Section VIII, Consent Agenda – Pulled Recommendations:

MOTION MADE BY: SECONDED BY: STUDENT ADVISORY: AYES: NOES:

VIII. CONSENT AGENDA – Pulled Recommendations

Recommendations pulled from the Section VII, Consent Agenda to be discussed and voted on separately. Depending on time constraints, these items might be carried over to another meeting.

RECOMMENDATION NO. 3 APPROVAL OF MINUTES

Approval of the minutes of the following meeting of the Santa Monica Community College District Board of Trustees:

October 5, 2010 (Regular Meeting)

ACTION

November 2, 2010

Santa Monica Community College District

CONSENT AGENDA: GRANTS AND CONTRACTS

RECOMMENDATION NO. 4-A ACCEPTANCE OF GRANTS AND BUDGET AUGMENTATION

Requested Action:	Approval/Ratification
Requested by:	Laurie McQuay-Peninger, Director of Grants
Approved by:	Jeff Shimizu, Vice-President, Academic Affairs
	Mike Tuitasi, Vice-President, Student Affairs

Title of Grant: Child Care Access Means Parents in School (CCAMPIS)

Granting Agency: Award Amount: Matching Funds: Performance Period: Summary:	U.S. Department of Education \$432,528 over four years (\$108,132 per year) \$-0- October 2, 20102 – September 30, 2014 The CCAMPIS Program will support 10 to 15 low-income student families, including single parents and/or parents from racial and ethnic backgrounds traditionally underrepresented in higher education, who are struggling to overcome the simultaneous challenges of parenting, full-time college enrollment, and financial stability. SMC will contract with local child care providers to provide care for the children of SMC students. In addition to financial assistance, students will receive an array of wraparound services, including academic advising, parenting workshops, parent support group, resource and referral, and social networking opportunities. This grant will help the college achieve its mission to "create a learning environment that both challenges our students and supports them in achieving their educational goals" by 1) increasing student access to high quality, yet affordable child care services; 2) reducing the number of hours that a student parent at SMC must work; and 3) increasing the retention and graduation rates of student parents at SMC.
Budget Augmentation:	Restricted fund 01.3 Income 8190 Other Federal Revenue \$432,528 Expenditures 4000 Supplies/Materials \$ 6,000 5000 Other Operating Expenses 417,224 7000 Student Assistance/Indirect Costs 9,304

Santa Monica Community College District

CONSENT AGENDA: GRANTS AND CONTRACTS

RECOMMENDATION NO. 4-BACCEPTANCE OF GRANTS AND BUDGET AUGMENTATION (continued)

Title of Grant:	Center of Excellence for Veteran Student Success		
	Fund for the Improvement of Postsecondary Education (FIPSE)		
Granting Agency:	U.S. Department of Education		
Award Amount:	\$399,613 over three years		
Matching Funds:	\$-0-		
Performance Period:	October 1, 2010 – September 30, 2013		
Summary:	Santa Monica College will develop a Center of Student Success that will utilize a two-prong teaching and learning needs of student veto academic student success rates.	approach to address the	
	The first component of this project will exofferings currently available in the Veterans coordinate delivery with other campus en Students. New services will include faculty mentoring, computer mediated student center facilitated by regional four-year institutions, an career planning workshops.	s' Resource Center and tities, including Disabled and peer tutoring and , on-site transfer advising	
	The second component of this project will racampus community of the needs and concert through professional development activities to staff, and administrators. Through the Center, success of student veterans, including cour- persistence, and goal completion, as defined and/or employment; and 2) create a campus of the needs and concerns of student veterans integration into their campus community. In address ILO #1 and #2, as well as a Supportive	erns of student veterans argeting students, faculty, , SMC will 1) improve the se retention, fall to fall by graduation, transfer, limate that is sensitive to and supportive of their doing so, this project will	
Budget Augmentation:	Restricted fund 01.3 Income 8190 Other Federal Revenue Expenditures 1000 Academic 2000 Classified 3000 Benefits 4000 Supplies/Materials	 \$ 399,613 \$ 122,156 162,647 56,960 6,000 	
	5000 Other Operating Expenses	51,850	

ACTION

Santa Monica Community College District

CONSENT AGENDA: GRANTS AND CONTRACTS

RECOMMENDATION NO. 4-C ACCEPTANCE OF GRANTS AND BUDGET AUGMENTATION (continued)

Title of Grant:Curriculum Improvement Partnership Award for the Integrationof Research into the Undergraduate Curriculum (CIPAIR)

- Granting Agency: National Aeronautics and Space Administration
- Award Amount: \$147,362 (Year One award total; Years Two and Three contingent upon satisfactory program results and sound financial management)

Matching Funds: \$ -0-

Performance Period: October 2, 2010 – September 30, 2011

With these funds, SMC's STEM (Science, Technology, Engineering, Math) Summary: programs, under the leadership of the CSIS Department, will develop the Curriculum Alignment and Research Advancement (CARA) Project: Bridging Community College STEM Education with the NASA Mission. Through this initiative, SMC will strengthen its STEM curricula using a two pronged interdisciplinary approach designed to raise faculty and student awareness of NASA's strategic goals and career opportunities. Faculty will utilize grant funds to support curriculum revisions in the Physical Sciences, Computer Sciences, Earth Sciences, and Environmental Sciences, thus ensuring that students from multiple disciplines have access to program resources and are aware of the career opportunities at NASA. Faculty will also work to develop out of classroom research opportunities at let Propulsion Laboratory and the University of California, Los Angeles, which will expose SMC students to research experiences early in their college careers and increase the likelihood that students will continue to pursue STEM degrees and careers. This project will target traditionally underrepresented minority students and build upon the college's existing partnership with JPL and NASA. Lastly, the CIPAIR project will address the college's first and second Institutional Learning Outcomes.

Budget Augmentation:	Restricted fund 01.3
----------------------	----------------------

Income

8190	Other Federal Revenue	\$147,362
1.		

Expenditures	
1000 Academic	\$ 76,000
2000 Classified	7,680
3000 Benefits	9,990
4000 Supplies/Materials	14,925
5000 Other Operating Expenses	22,500
6000 Capital Outlay	I,750
7000 Student Assistance/Indirect Costs	14,517

ACTION

Santa Monica Community College District

CONSENT AGENDA: GRANTS AND CONTRACTS

RECOMMENDATION NO. 5 CONTRACT FOR PROMOTION EDITOR CERTIFICATE

Requested Action:	Approval/Ratification
Requested by:	Patricia Ramos, Dean, Workforce and Economic Development
Approved by:	Jeff Shimizu, Vice-President, Academic Affairs

Title of Contract: Promotion Editor Certificate Program (Promo Pathway)

Organization: South Bay Center for Counseling

Contract Receipt: \$248,466 (Fiscal years 2010-2011 and 2011-2012)

Performance Period: August 30, 2010- December 31, 2011

Summary: SMC has been contracted to develop a Promotion Editor Certificate Program in partnership with the South Bay Center for Counseling. The creation of this program is being driven by the television industry trade group Promax, who has determined a need for the merging of two separate jobs (that of television commercial producer and editor) into one career track. This agreement with South Bay Center for Counseling is for curriculum development, program development and to provide for-credit contract education for one cohort of thirty students. A second cohort will begin next year under a separate contract agreement.

Budget Estimates:

Income:	
8000	\$248, 266
Expenditures:	
Instructional/Non instructional Salaries	\$121,707
Benefits	23,211
Books & Supplies	22,000
Other	15,000
Total Expenditures	\$181,918

ACTION

Santa Monica Community College District

CONSENT AGENDA: GRANTS AND CONTRACTS

RECOMMENDATION NO. 6 CHANGE ON SUBCONTRACTOR NAME/ TERM OF CONTRACT FOR AAPIA PROJECT SUBCONTRACT WITH UCLA

Requested Action?	Approval/Ratification
Requested by:	Laurie McQuay-Peninger, Director of Grants
Approved by:	Jeff Shimizu, Vice-President, Academic Affairs
	Mike Tuitasi, Vice-President, Student Affairs

- Subcontractor: The Regents of the University of California fbo the Center for Community College Partnerships
- Amount of Contract: Not to exceed \$250,000

Term of Contract: June 1, 2010 – June 30, 2011

Reason for Change: <u>Change in Name</u>: In May 2010, SMC's Board of Trustees approved a subcontractual agreement with the Center for Community College Partnerships at the University of California, Los Angeles, as part of SMC's AAPIA Project. The purpose of this subcontract is to plan and execute a comprehensive program designed to improve retention and transfer rates among AAPIA students. During the past few months, the Sponsored Research Office at UCLA has determined that the subcontract should be with the Regents of the University of California in care of the Center for Community College Partnerships. This change will have no significant impact on the terms of the subcontract.

<u>Change in Term of Contract</u>: The initial subcontract agreement with UCLA's Center for Community College Partnerships was through September 30, 2010, which provided the Center sufficient time to conduct a six-day summer residential program for AAPIA students. However, this timeframe does not allow the Center to provide follow-up with these students during the 2010-2011 academic year. This amendment in the term of contract will correct this oversight and enable the Center to fulfill its contractual responsibilities.

Αстіон

Santa Monica Community College District

CONSENT AGENDA: GRANTS AND CONTRACTS

<u>RECOMMENDATION NO. 7</u> KCRW PAYMENTS/CONTRACTS/CONSULTANTS

Requested by: KCRW

Approved by: Donald Girard, Senior Director, Government Relations/Institutional Communications

	Provider	Term/Amount	Service	Funding Source
Α	Borrego Fire Protection	\$3,708.00	Lease agreement, tower,	KCRW Donations/
			and building space rental	KCRW Foundation,
		September 20, 2010 –	for KCRW's K225BA	Inc.
		September 19, 2011	translator station.	
В	Clear Channel/Capstar	\$8,232.00/per month	Renewal of lease	KCRW Donations/
	Radio Operating Company		agreement for 2555	KCRW Foundation,
		December 1, 2010 –	Briarcrest Road site and	Inc.
		November 31, 2015	space on owner's tower	
			located at 34-07-08N	
			118-23=33W, for	
			installation, operation,	
			and maintenance of	
			transmitter.	
С	Fisher Wireless Services,	\$1,400/per month—	Continuation of site	KCRW Donations/
	Inc.	Month-to-month	license for Indio Hills	KCRW Foundation,
			site, near Indio,	Inc.
		July 1, 2010	California.	
D	KCRW Foundation, Inc.	None	Donation of 2007	KCRW Donations/
			Toyota FJ Cruiser Sport	KCRW Foundation,
		October 8, 2010	Utility 2D, Vin	Inc.
			#JTEBUIIF670026288;	
			Kelly Blue Book value of	
			\$28,695. KCRW Takes	
E	29 Palms Marine Corps	\$1,900	ownership, October 2010. Renewal of KCRW	KCRW Donations/
_	Base	\$1,700		KCRW Foundation,
	Base	Five-Year renewal	agreement to continue broadcasting from the	Inc.
		contract	site at 29 Palms Marine	IIIC.
		#N6871196RPO6P49,	Corp Base. The funds	
		commencing March I,	are not for rental costs,	
		2011	but will be used to	
			cover the administrative	
			costs of the license	
			renewal only.	

Santa Monica Community College District

November 2, 2010

CONSENT AGENDA: GRANTS AND CONTRACTS

<u>RECOMMENDATION NO. 8</u> <u>CONTRACTS TO ESTABLISH HEALTH</u> REIMBURSEMENT ARRANGEMENT ("HRA")

Requested by: Human Resources

Approved by: Marcia Wade, Vice-President, Human Resources

Effective September 7, 2010, the Board of Trustees approved a resolution to establish maximum District contributions for health insurance benefits for Boards and Commissions, Academic Managers, Classified Managers, and Confidential Employees and directed the Superintendent/President to prepare for approval of a health reimbursement plan meeting the requirements of Section 105 of the Internal Revenue Service Code of 1986, as amended.

The following service contract with Keenan and Associates and administrative service agreement with MidAmerica Administrative Solutions, Inc. ("MidAmerica") are for the establishment of a Health Reimbursement Arrangement ("HRA") for Board of Trustees, Personnel Commissioners, Academic Administrators, Classified Managers and Confidential Employees effective January I, 2011.

А	Keenan and	During the first year of the	Keenan & Associates will	District Budget/
	Associates	Program, the group annuity	select vendors to provide	Fiscal Services
		carrier shall pay a	products and services	
		commission of 1.9% on total	("Vendors"); evaluate and	
		plan assets. Beginning with	review the performance of	
		the second year of the	the Vendors; in its	
		Program, the carrier shall pay	discretion, remove, replace	
		a renewal commission of	or change Vendors; act as	
		0.75% on the deposits, and an	liaison between District and	
		"asset trailer" of 0.9%	Vendors; act as Broker in	
		accumulated assets in the	securing one or more group	
		group annuity contract. The	annuity contracts for	
		asset trailer commission shall	District's HRA; conduct	
		be calculated based upon the	periodic meetings with	
		total plan assets beginning in	Employer to review the	
		the 13th month. Keenan and	status of its HRA; inform	
		MidAmerica shall receive half	District of any changes	
		of the total commissions paid	affecting the program,	
		by the annuity carrier. In	including without limitation,	
		addition to the commissions	any change in Vendors;	
		described above, Keenan	coordinate the services of	
		shall also receive \$2.00 per	Vendors; assist District with	
		active employee per quarter	the implementation of the	
		of the Administrative Fee	HRA; provide ongoing	
		(\$7.00 per active Employee	consultation to District with	
		per quarter) paid by the	respect to the HRA; work	
		District to MidAmerica.	with the Vendors to resolve	
			any customer service issues;	
			review communication,	
			sales, marketing and	
			customer service materials	

		January I – December 31, 2011, and shall continue year to year thereafter unless and until terminated by either party upon written notice.	prepared by Vendors; assist District in informing its employees about the availability of the HRA and will assist the District in providing educational programs about the HRA to employees.	
В	MidAmerica Administrative Solutions, Inc.	Administrative Fee: \$7.00 per active Employment per quarter. Distribution Fee: \$7.00 for each claim processed up to an annual maximum of \$42.00 (Paid by the Employer) January I – December 3I, 2011, and shall continue year to year thereafter unless and until terminated by either party upon written notice.	Keenan & Associates has a program for employers wishing to establish a health reimbursement arrangement (HRA) to cover the health benefit claims of those of specified employees. MidAmerica, is the exclusive provider of administrative services and technical support for the Keenan HRA Program. The District desires to engage MidAmerica to provide technical support and administrative services in conjunction with the HRA Program.	District Budget/ Fiscal Services

ACTION

Santa Monica Community College District

CONSENT AGENDA: GRANTS AND CONTRACTS

RECOMMENDATION NO. 9 RATIFICATION OF CONTRACTS AND CONSULTANTS

Requested Action:RatificationApproved by:Chui L. Tsang, Superintendent/President

The following contracts for goods, services, equipment and rental of facilities, and acceptance of grants in the amount of \$50,000 or less have been entered into by the Superintendent/President and are presented to the Board of Trustees for ratification.

Authorization: Board Policy Section 6255, Delegation to Enter Into and Amend Contracts Approved by Board of Trustees: 9/8/08 Reference: Education Code Sections 81655, 81656

	Provider/Contract	Term/Amount	Service	Funding Source	
Α	Recycling	\$36,488	RONA will support the	U.S. Department	
	Organization of		efforts of SMC's Community	of Labor/	
	North America	October 2, 2010 –	Based Job Training project	Community	
	(RONA)	September 30, 2011	entitle California Works	Based Job	
			Alliance: Jobs through	Training Grant	
			Recycling and Resource	(2010-2013)	
			Management, by serving as a		
			subject matter expert,		
			providing leadership and		
			assistance to project		
			partners, including		
			community college faculty		
			and staff, as they work		
			together to develop a for-		
			credit educational		
			curriculum.		
Requ	Requested by: Laurie McQuay-Peninger, Director of Grants				
Аррі	Approved by: Jeff Shimizu, Vice-President, Academic Affairs				

ACTION

Santa Monica Community College District

November 2, 2010

CONSENT AGENDA: HUMAN RESOURCES

RECOMMENDATION NO. 10 ACADEMIC PERSONNEL

Requested Action:	Approval/Ratification
Reviewed by:	Sherri Lee-Lewis, Dean, Human Resources
Approved by:	Marcia Wade, Vice-President, Human Resources

All personnel will be properly elected in accordance with district policies, salary schedules, and appropriate account numbers.

<u>ESTABLISH</u>

Grant Manager, Veterans Resource Center, 50%

Funding Source: FIPSE (Fund for the Improvement of Postsecondary Education) Grant Comment: The half-time Grant Manager will oversee the Center of Excellence for Veteran Student Success FIPSE grant, assist with project implementation, monitor program expenditures, work closely with the external evaluator, and complete annual performance reports. The project will expand direct service offerings in the Veterans Resource Center and provide professional development opportunities designed to enlighten the college community about the needs and concerns of the student veteran

ELECTIONS

<u>Adjunct Faculty</u> Approval/ratification of the hiring of adjunct faculty. (List on file in the Office of Human Resources)

population.

Long Term Substitute Goldstein, Martin, Instructor, Communications 80%

10/18/10-12/21/10

SEPARATIONS

<u>RETIREMENT</u> Joann Ortiz, Director, Institutional Advancement

12/31/10

RECOMMENDATION NO. 11 MEMORANDUM OF UNDERSTANDING WITH CSEA FOR WINTER INTERSESSION 2011

Requested Action:Approval/RatificationReviewed by:Robert Myers, Campus CounselApproved by:Marcia Wade, Vice-President, Human Resources

It is recommended that the Board of Trustees approve and ratify the Memorandum of Understanding (see Appendix C) between the District and CSEA Chapter 36, adjusting the hours of certain classified employees necessary because of the scaled-back offerings during the Winter Intersession 2011.

Comment: The MOU was unanimously ratified by the CSEA Chapter membership on October 27, 2010.

ACTION

Santa Monica Community College District

November 2, 2010

CONSENT AGENDA: HUMAN RESOURCES

RECOMMENDATION NO. 12 CLASSIFIED PERSONNEL - REGULAR

Requested Act	tion: A	Approval/Ratification	on				
Reviewed by:	9	Sherri Lee-Lewis, D	ean, Human Reso	urces			
Approved by:	1	Marcia Wade, Vice	e-President, Humai	n Resources			
		ources Analyst – ources, 12 mos, 4		abor Relations (Co	nfidential) (I position)	EFFECTIVE DATE
-		ruction Technici s, 12 mos, 27 hrs	an- Light (1 posit s	ion)			11/02/10
Adm	inistrat	CLASSIFICATION ive Clerk (1 posi ources, 12 mos, 4	tion)				11/02/10
Veter Salar	rans Re y Alloc	esource Center, ation: Range 30 (Bargaining Unit S	alary)			11/02/10
Stude	ent Ser	vices Clerk (1 pc ffice, 11 mos, 20	osition)	ent of Postsecondary	y Educatio	on) Grant	11/02/10
-		ruction Technici s, 12 mos, 40 hrs	,				11/02/10
From	n: Com		Police Officer Tra lice Officer Recru				11/02/10
<u>ELECTIONS</u>							
		<u>NARY</u> Hildreath, Admin	istrative Assistant	t II, Office of Judici	al Affairs		09/27/10
Gonz From	zalez, D n: Custo	omingo odian/NS-II, Ope	<u>- PERMANENT</u> rations, 12 mos, 4 ations, 12 mos, a				10/04/10
Bedw Dura Pede Thro	vorth, S in, Fran rson, E ockmor	cine, Administra velyne, Administ ton, Elena, Disab	nal Assistant-Engli tive Assistant I, A			1.5% 1.5% .75% 1.5% 1.5%	/0 /10 /0 /10 /0 /10 /0 /10 /0 /10

EMPLOYEE WITH CHANGE IN WINTER ASSIGNMENT UNDER MOU AGREE	<u>EMENT</u>
LEAVE OF ABSENCE WITHOUT PAY W/BENEFITS	
Kolbly, Joseph, Instructional Assistant – Math, Math Department	01/03/11 – 02/10/11
SEPARATIONS	
<u>RESIGNATION</u>	
Ferreill, Matthew, Library Assistant, Library	10/18/10
RELEASED FROM PROBATION	
Banuelos, Daniel, Groundskeeper/Gardener, Grounds	10/22/10

ACTION

Santa Monica Community College District

CONSENT AGENDA: HUMAN RESOURCES

RECOMMENDATION NO. 13 CLASSIFIED PERSONNEL – LIMITED DURATION

Requested Action:	Approval/Ratification
Reviewed by:	Sherri Lee-Lewis, Dean, Human Resources
Approved by:	Marcia Wade, Vice-President, Human Resources

ELECTIONS

<u>PROVISIONAL</u>: Temporary personnel who meet minimum qualifications and are assigned to work 90 working days; who have not come from an eligibility list.

Alvarado, Vanessa, Library Assistant, Library	10/12/10-03/02/11
Cheung, Kai Hong, Instructional Assistant-Math, Student Services	09/30/10-12/30/10
McNaughton, Joellen R, Accompanist-Voice, Academic Program Dev	09/13/10-06/11/11
Nesteruk, Gary, Accompanist-Voice, Emeritus	08/30/10-12/31/10

<u>LIMITED TERM</u>: Positions established to perform duties not expected to exceed 6 months in one Fiscal Year or positions established to replace temporarily absent employees; all appointments are made from eligibility lists or former employees in good standing.

Luna, Yadira, Cash Receipts Clerk, Bursar's Office

09/20/10-10/01/10

<u>SUBSTITUTE - LIMITED TERM</u>: Positions established to replace temporarily absent employees. Substitute limited-term appointment may be made for the duration of the absence of a regular employee but need not be for the full duration of the absence.

Tong, Galen, Administrative Clerk, Purch/Rec/Mail	10/20/10-11/24/10
Yahnian, Vanan, Administrative Clerk, Cosmetology	10/05/10-04/06/11

RECOMMENDATION NO. 14 CLASSIFIED PERSONNEL - NON MERIT

Requested Action:	Approval/Ratification
Reviewed by:	Sherri Lee-Lewis, Dean, Human Resources
Approved by:	Marcia Wade, Vice-President, Human Resources

All personnel assigned will be elected on a temporary basis to be used as needed in accordance with District policies and salary schedules.

<u>STUDENT EMPLOYEES</u>

College Student Assistant, \$8.00/hr (STHP)	64
College Work-Study Student Assistant, \$8.00/hr (FWS)	92
CalWorks, \$8.00hr	I
SPECIAL SERVICE	
Art Models, \$18.00/hr	2
Community Services Specialist I, \$35.00/hr	I.
Community Services Specialist 2, \$50.00/hr	5

Santa Monica Community College District

November 2, 2010

CONSENT AGENDA: FACILITIES AND FISCAL

RECOMMENDATION NO. 15 BUDGET TRANSFERS

Requested by:	Chris Bonvenuto, Director, Fiscal Services
Approved by:	Robert G. Isomoto, Vice-President, Business/Administration
Requested Action:	Approval/Ratification

15-A FUND 01.0 – GENERAL FUND - UNRESTRICTED

Period: July 1, 2010 thru October 19, 2010

Object	Description	Net
Code		Amount of
		Transfer
1000	Academic Salaries	0
2000	Classified/Student Salaries	3,000
3000	Benefits	0
4000	Supplies	898
5000	Contract Services/Operating Exp	34,856
6000	Sites/Buildings/Equipment	-3,000
7000	Other Outgo/Student Payments	-35,754
Net Total:		0

<u>15-B</u> FUND 01.3 – GENERAL FUND - RESTRICTED Period: July 1, 2010 thru October 19, 2010

Object	Description	Net
Code		Amount of
		Transfer
1000	Academic Salaries	187,530
2000	Classified/Student Salaries	24,85 I
3000	Benefits	34,724
4000	Supplies	-8,006
5000	Contract Services/Operating Exp	-326,599
6000	Sites/Buildings/Equipment	87,500
7000	Other Outgo/Student Payments	0
Net Total:		0

Comment: The Adopted Budget needs to be amended to reflect the totals of the departmental budgets. The current system of the Los Angeles County Office of Education requires Board approvals each month for budget adjustments. Only the net amount of the transfers in or out of the object codes is shown. In addition to the budget adjustments, transfers result from requests by managers to adjust budgets to meet changing needs during the course of the year.

Santa Monica Community College District

CONSENT AGENDA: FACILITIES AND FISCAL

RECOMMENDATION NO. 16 RESOLUTION – TEMPORARY INTERFUND CASH BORROWING Requested by: Chris Bonyenuto Director, Fiscal Services

Approved by: Ro	pris Bonvenuto, Director, Fiscal Services bert G. Isomoto, Vice-President, Business/Administration proval/Ratification
WHEREAS,	Sufficient cash is needed to pay obligations for current operating requirements lawfully incurred in the fiscal year, and;
WHEREAS,	Temporary transfer of cash between District funds is permitted by Education Code Section 42603, and;
WHEREAS,	 The following restrictions apply to this authorization: Maximum amount of authorized borrowing: \$75,000,000 For Fiscal Year 2010-2011. Shall not exceed 75 percent of any moneys held in any fund. Funds borrowed shall not be available for appropriation or considered income to the borrowing fund. Borrowing shall occur only when the fund receiving the money will earn sufficient income during the current fiscal year. The amount borrowed shall be repaid either in the same fiscal year or in the following fiscal year if the borrowing takes place within the final 120 calendar days of a fiscal year.
NOW THEREFORE,	The Governing Board of the Santa Monica Community College District hereby approves this blanket resolution to authorize the use of an aggregate cash balance in all district funds if the need arises. The maximum amount that is allowable in the borrowing would be \$75,000,000.
	is an annual recommendation that ensures all financial responsibilities and

Comment: This is an annual recommendation that ensures all financial responsibilities and obligations of the District can be met during the 2010-2011 fiscal year. While the District is in a fairly solid cash position, Fiscal Services believes it is prudent to pass this resolution.

ACTION

Santa Monica Community College District

November 2, 2010

CONSENT AGENDA: FACILITIES AND FISCAL

RECOMMENDATION NO. 17 GANN LIMIT, 2010-2011

Requested by:Chris Bonvenuto, Director, Fiscal ServicesApproved by:Robert G. Isomoto, Vice-President, Business/AdministrationRequested Action:Approval/Ratification

Adopt the 2010-2011 Gann Appropriations Limit for the Santa Monica Community College District as \$130,491,987 and the 2010-2011 Appropriation Subject to Limitation as \$95,250,605.

Comment: Proposition 4 (November 1979, Special Election) added Article XIIIB to the State Constitution to place limitations of the expenditures of State and local governments. The calculation of the GANN Limit was completed using the method and worksheets prescribed by the Chancellors Office and approved by the Department of Finance.

The Gann Limit figures are based on the prior year limit amended by a State formula. The Appropriation Subject to Limitation is based on the Adopted Budget for 2010-2011.

The idea of the Gann is to limit the growth of government by only allowing expenditures that are tax driven to grow by a certain amount each year (Fund 01.0 only). There are two parts in the calculation: The Appropriations Limit and the Appropriations Subject to Limit. The Appropriations Limit is the maximum amount that the District can budget from tax driven revenue. (Essentially the Gann Limit). This is calculated based on previous years Gann Limit, growth in FTES and an inflation factor determined by the Department of Finance. For 2010-2011 the Appropriations Limit is \$130,491,987.

The second factor, the Appropriations Subject to Limit, is how much the District has budgeted that is from tax driven revenues. This essentially is the tax driven revenue (General Apportionment, Taxes, etc) less the budget of any mandated programs (DSPS fund 01.0). For 2010-2011 the Appropriations Subject to Limit is \$95,250,605.

As long as the Appropriations Limit is more than the Appropriations Subject to Limit, the District is in compliance. For 2010-2011 there is \$35,241,382 left in the GANN Limit. This "extra" will be transferred to other Districts in the state that are over their limit. The transfer will be handled by the System Office.

Santa Monica Community College District

CONSENT AGENDA: FACILITIES AND FISCAL

RECOMMENDATION NO. 18 COMMERCIAL WARRANT REGISTER

Requested by:	Robin Quaile, Accounts Payable Supervisor				
Approved by:	Robert G. Isomoto, Vice-President, B	usiness/Administration			
Requested Action: Approval/Ratification					
Sep	otember 1 – September 30, 2010	4210 – 4250	\$5,510,908.13		

Comment: The detailed Commercial Warrant documents are on file in the Accounting Department.

RECOMMENDATION NO. 19 DIRECT, BENEFIT & STUDENT GRANT PAYMENTS

Requested by:	Robin Quaile, Accounts Payable Supervisor
Approved by:	Robert G. Isomoto, Vice-President, Business/Administration
Requested Action:	Approval/Ratification

Payments were authorized upon delivery and acceptance of the items ordered, or performance of the service. All payments were made in accordance with Education Code requirements and allocated to approve budgets. List on file in Business Office.

September I – September 30, 2010	
D000355 –D000485	\$ 224,854.42
B000090 – B000133	\$ 118,732.57
ST00017 – ST00037	\$ 1,654.00

D – Direct Payments

B – Benefit Payments (Health Insurance, Retirement, etc.)

S – Student Payments

Santa Monica Community College District

November 2, 2010

CONSENT AGENDA: FACILITIES AND FISCAL

RECOMMENDATION NO. 20 PURCHASING

Requested by:Cynthia Moore, Director, PurchasingApproved by:Robert G. Isomoto, Vice-President, Business/AdministrationRequested Action:Approval/Ratification

20-A AWARD OF PURCHASE ORDERS

Establish purchase orders and authorize payments to all vendors upon delivery and acceptance of services or goods ordered. All purchases and payments are made in accordance with Education Code requirements and allocated to approve budgets. Lists of vendors on file in the Purchasing Department

September 1 – September 30, 2010 \$3,137,081.60

20-B DECLARATION OF SURPLUS VEHICLE

Declare as surplus the following KCRW vehicle and authorize the District to dispose/recycle the vehicle because it is no longer of any use to KCRW.

Non-operational vehicle 1993 4WD Ford Truck, Vehicle ID #IFTHX26GXPKB29764

Comment: This action is in accordance with SMC Board Policy 6531 and Education Code Section 81452.

INFORMATION

Santa Monica Community College District

November 2, 2010

INFORMATION ITEM ICITIZENS' BOND OVERSIGHT COMMITTEEMEETING - OCTOBER 20, 2010

A meeting of the Santa Monica Community College District Citizens' Bond Oversight Committee was held on Wednesday, October 20, 2010 in Drescher Hall Room 300-E (the Loft) at Santa Monica College, 1900 Pico Boulevard, Santa Monica, California.

I. <u>CALL TO ORDER - 8:09 a.m.</u>

2. <u>ROLL CALL</u>

Bruce Sultan, Chair - Present Paul Leoni, Vice-Chair –Present Deborah Arvesen – Not Present Clarence Chapman – Present Todd Flora - Present Cameron Henton –Present Corin Kahn - Present Nimish Patel - Present Christine Thornton - Present

Others Present: Greg Brown, Director of Facilities and Planning Don Girard, Senior Director, Government Relations/Institutional Communications Bob Isomoto, Vice-President, Business/Administration Lee Paul, LPI Inc. Lisa Rose, Committee Coordinator Charlie Yen, Director, Contracts

3. <u>APPROVAL OF MINUTES – July 21, 2010</u>

Motion was made by Deborah Arvesen and seconded by Clarence Chapman to approve the minutes of July 21, 2010. *Unanimously approved*

4. CITIZENS' BOND OVERSIGHT COMMITTEE ANNUAL REPORT, 2009-2010

Motion was made by Paul Leoni and seconded by Christine Thornton to approve the Annual Report 2009-2010 as presented. It was noted that the financial statements included in the Annual Report have not yet been audited; the official audit report for 2009-2010 will be presented to the Committee in January, 2011.

Unanimously approved

Operation and Maintenance Budgets for Bond Projects/Facilities

In response to a question about financial support for sustaining facilities after they are built, it was reported that the Board evaluates the operational costs of a new project prior to the award of contract for the project. The policy was established in 2004 with the approval of the Measure S bond program. The AET/KCRW project was cited as an example of SMC's evaluation process.

5. OVERVIEW OF FACILITIES MASTER PLAN

The SMCCD Board of Trustees approved the Facilities Master Plan in August, 2010. The following projects are in progress and/or design.

<u>Main campus</u>

- Information Technology Relocation
- Health/Physical Education/Fitness/Central Plant
- Math/Science Extension/Replacement
- Corsair Stadium
- Drescher Hall Renovation

Academy of Entertainment and Technology

- New Parking Structure
- Addition to existing AET Building
- KCRW

Performing Arts Campus

• East Wing Replacement Building

Other Projects

- Child Development Center
- Malibu Campus
- Bundy Campus West Building Classrooms
- Bundy Career Opportunity Center

6. <u>REPORTS and DISCUSSION</u>

Bond Construction Program Reports, October 2010 (quarterly reports will be sent to the Committee)

<u>Measures U, S and AA (reports included with agenda)</u> Measure U - expenditures last quarter were \$11,612 (architecture fees for Student Services Project) Measure S - expenditures last quarter were \$236,231 Measure AA - expenditures last quarter were \$1,071.0002 (mostly architecture fees)

<u>Update on Malibu Site</u>

The District is still in negotiations on the lease agreement with the County of Los Angeles to build a satellite campus on the county-owned land in the Malibu Civic Center.

Bond Sales/Expenses Report Total available bond funds remaining = \$162,713,711

7. SCHEDULE OF MEETINGS, 2010-2011

Wednesdays at 8 a.m. January 19, 2011 April 20, 2011

8. <u>ADJOURNMENT</u> - 9:26 p.m.

The next meeting of the Citizens' Bond Oversight Committee will be held on Wednesday, January 19, 2011 at 8 a.m. at a Santa Monica College location

The SMC Bond Program website can be accessed at: www.smcbondprogram.com

SANTA MONICA COMMUNITY COLLEGE DISTRICT

X. BOARD COMMENTS AND REQUESTS

XI. ADJOURNMENT

The meeting will be adjourned in memory of **Evan Somers**, SMC adjunct screenwriting professor; **Magnolia Akins**, mother of Delores Raveling; Professor/Counselor, Office of Matriculation; and **Kathie McQuay**, mother of Laurie McQuay-Peninger, Director of Grants.

The next regular meeting of the Santa Monica Community College District Board of Trustees will be held on **Tuesday, December 7, 2010** at 7 p.m. (5:30 p.m. if there is a closed session) in the Santa Monica College Board Room and Conference Center, Business Building Room 117, 1900 Pico Boulevard, Santa Monica, California.

The agenda for the next meeting will include the following:

- Election of Officers
- Seating of the Board
- Authorization of Signatures
- Report: Transfer Program
- Report: Accountability Reporting for Community Colleges (ARCC)

Institutional Effectiveness **Executive Summary**

An assessment of institutional effectiveness at Santa Monica College (SMC) was conducted in fall 2010. The current summary provides a description of the major findings in the first SMC Institutional Effectiveness Report. Performance data were reported by the college's supporting goals, Innovative and Responsive Academic Environment, Supporting Learning Environment, Supportive Collegial Environment, Stable Fiscal Environment, and Sustainable Physical Environment.

>>>INNOVATIVE AND RESPONSIVE ACADEMIC ENVIRONMENT

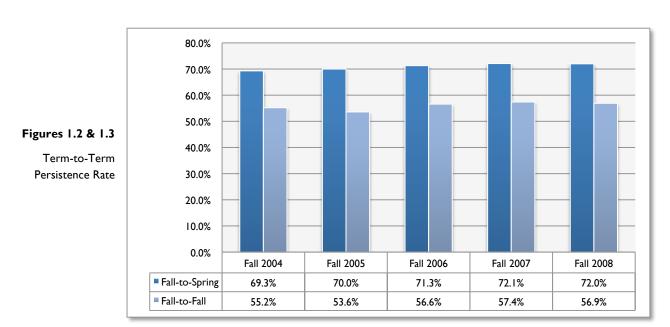
The "Innovative and Responsive Academic Environment" section of the document reveals that while SMC is performing at satisfactory rates on several indicators, there is much room for improvement on other indicators. The following provides a summary of the college's performance related to promoting an innovative and responsive academic environment:

Progress

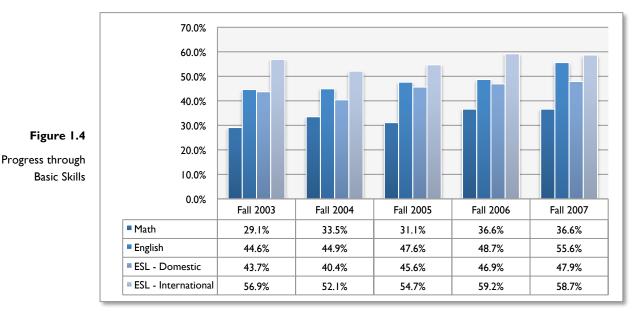
Table 1.1: Percent of Students		Fall 2001 to 2006-2007	Fall 2002 to 2007-2008	Fall 2003 to 2008-2009	Fall 2004 to 2009-2010
Earning 30 Units	Percent of degree/transfer intended students earning 30 units within six years	73.4%	70.9%	75.1%	72.5%

Findings in the progress dimension of the area reveal that a large majority of students who show intent to earn a certificate/degree or transfer to a four-year institution make great strides towards their educational goal within six years. About seven in ten first-time students successfully earned 30 units or more within six years of enrolling at SMC. For more detailed data, see page 19.

> Santa Monica College 2010 Institutional Effectiveness Report Office of Institutional Research i.



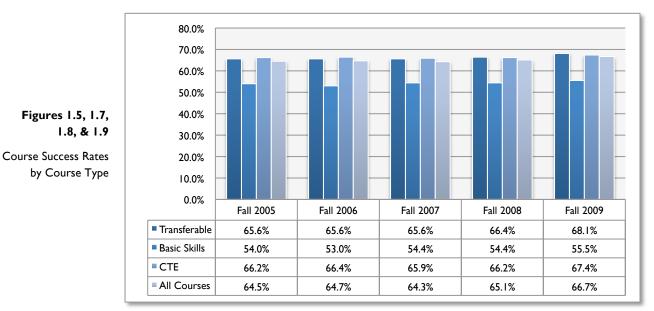
The persistence data show that while a large proportion of first-time students in fall terms return the following spring term (about 70%), less than 60% return the following fall term. The large drop-out rate is alarming given that a large proportion of our students report a certificate, degree, or transfer goal. For more detailed data, see pages 20 and 21.



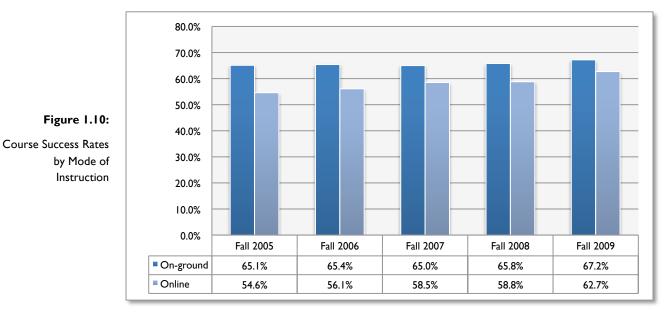
The progress through basic skills indicators found that in general, successful basic skills students still have difficulty progressing through the math, English, and ESL sequence of courses. Students have most difficulty in math; about one in three students who were successful in basic skills math enrolled in and successfully completed a higher-level math course within three years. The improvement rate in English and ESL courses is higher and hover around 50%. The data found that international students do better than domestic international students in progressing through and improving in basic skills ESL courses. While the data in all basic skills discipline are low, the improvement rates have been steadily increasing over the last five years. For more detailed data, see pages 21 to 25.

> Santa Monica College 2010 Institutional Effectiveness Report Office of Institutional Research ii



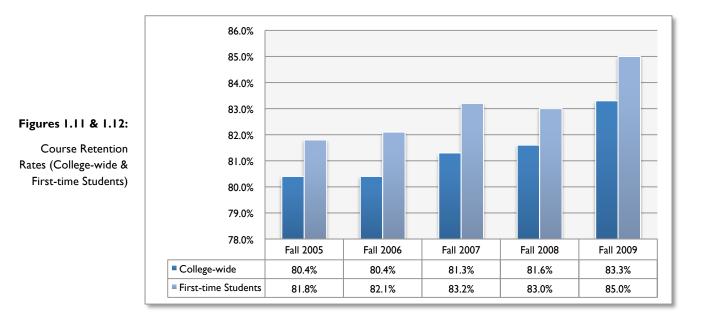


Overall, the course success rate in all courses was 67% in fall 2009; the success rates have slightly increased since fall 2005. Data reporting course success rates by course type found that students were successfully completing basic skills courses at a lower rate (56% in fall 2009) when compared with transferable and CTE courses. For more detailed data and course success rates for first-time students only, see pages 25 to 27.



An analysis of course success by mode of instruction reveals a small difference in success rate between onground and online courses. In fall 2009, course success rate in online courses was 63%, lower than the 67% course success rate in on-ground courses. However, the success rate in online courses has been steadily increasing over the last five fall terms. For more detailed data, see pages 28 and 29.

> Santa Monica College 2010 Institutional Effectiveness Report Office of Institutional Research iii



Course retention rates have been consistently high over the last five fall terms (over 80%). First-time students retain their courses at a slightly higher rate than all students. For more detailed data, see page 29.

Table 1.13:		Fall 2005	Fall 2006	Fall 2007	Fall 2008	Fall 2009
Cumulative GPA	Cumulative GPA	2.84	2.85	2.84	2.85	2.85

Cumulative GPA data reveal that SMC students are performing well in their courses; the average cumulative GPA is about 2.85, a high C average. For more detailed data, see page 30.

Achievement

Student educational goal data reveal that a large majority of students report a certificate, degree, or transfer goal. Therefore, the performance indicators on achievement are useful in describing whether students achieve their goal.

Table 1.14:Progress and		1999-2000 to 2004- 2005	2000-2001 to 2005- 2006	2001-2002 to 2006- 2007	2002-2003 to 2007- 2008	2003-2004 to 2008- 2009
Achievement Rate	Progress and Achievement Rate	54.8%	58.7%	57.5%	57.7%	65.3%

The student progress and achievement rates are relatively low; about 65% of first-time students in 2003-2004 who show intent to earn a certificate/degree and/or transfer reached any of the progress and achievement milestones within six years. However, the data reveal that SMC is improving on this performance indicator; the rate has increased by 10% since the 1999-2000 year. For more detailed data, see pages 30 and 31.

		2004-2005	2005-2006	2006-2007	2007-2008	2008-2009
Table 1.15: Certificates Awarded (SMC and Statewide)	Certificates Awarded (SMC)	222	229	207	216	158
· · · ·	Certificates Awarded (Statewide)	21,647	21,853	22,867	21,880	26,833

		2004-2005	2005-2006	2006-2007	2007-2008	2008-2009
Table 1.16:Associate DegreesAwarded (SMC and Statewide)	Associate Degrees Awarded (SMC)	1,413	1,330	1,467	1,476	1,329
	Associate Degrees Awarded (Statewide)	78,129	79,415	82,694	83,089	84,907

Each academic year, SMC awards approximately 200 certificates and 1,400 Associate Degrees. The most recent reported year (2008-2009) saw a decrease in certificates and degrees awarded, despite the increase in statewide certificates and degrees awarded. For more detailed data, see pages 31 and 32.

> Santa Monica College 2010 Institutional Effectiveness Report Office of Institutional Research v

		2004-2005	2005-2006	2006-2007	2007-2008	2008-2009
Table 1.17: Time to Certificate/Degree	Average Time to Certificate (in Years)	2.04	2.01	2.29	2.42	2.61
	Average Time to Degree (in Years)	1.98	2.07	2.30	2.54	2.62

Although the number of units required to complete a degree is higher than a certificate, the average number of years to complete a degree does not take longer to complete than a certificate. The average number of years to complete a certificate/degree has increased over the last five years. In 2008-2009, it took students approximately 2.6 years to complete a certificate/degree, approximately half a year longer than students who complete a certificate/degree in 2004-2005. For more detailed data, see page 32.

		2004-2005	2005-2006	2006-2007	2007-2008	2008-2009
Table 1.18a: Transfer to UC (SMC and Statewide)	Transfers to UC (SMC)	978	910	981	932	919
()	Transfers to UC (Statewide)	13,211	13,765	13,923	13,964	14,112

		2004-2005	2005-2006	2006-2007	2007-2008	2008-2009
Table 1.18b: Transfers to CSU (SMC and Statewide)	Transfers to CSU (SMC)	1,256	1,266	1,121	1,179	1,011
(Transfers to CSU (Statewide)	53,693	52,640	54,379	54,970	49,768

Each academic year, SMC transfer approximately 1,000 students to UC campuses and 1,000 students to CSU campuses. SMC transfers to UCs account for nearly 7% of all UC transfers from California community colleges. SMC has observed a decrease in CSU transfers over the last five years; however, the trend is consistent with statewide CSU transfer data. Data on transfers to California privates or out-of-state institutions is not readily available. For more detailed data, see page 33.

Santa Monica College 2010 Institutional Effectiveness Report Office of Institutional Research

Table 1.19:		99-00 to 04-05	00-01 to 05-06	01-02 to 06-07	02-03 to 07-08	03-04 to 08-09	
Transfer Rates	Transfer Rates	44.7%	48.8%	48.1%	50.7%	57.9%	

About 58% of first-time students in 2003-2004 who show intent to transfer successfully transferred to a fouryear institution (including California public, California private and out-of-state colleges and universities) within six years. Although the transfer rate is low, it has been increased by over 10% since the 1999-2000 cohort year. For more detailed data, see page 34.

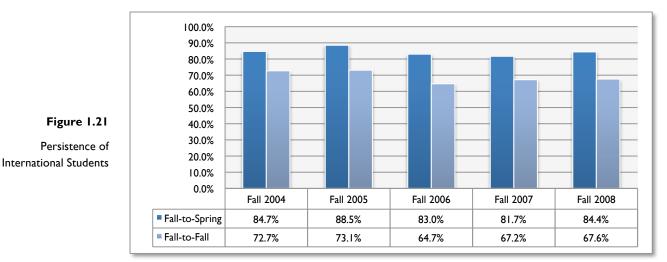
Global Citizenship

Table 1.20

Study Abroa Participation

0:		2004-2005	2005-2006	2006-2007	2007-2008	2008-2009
ad on	Count of Students who Participated in a Study Abroad Program	59	91	130	91	123

The number of students participating in a study abroad program has increased over the last five years. In 2008-2009, 123 students studied abroad. For more detailed data, see page 35.



rst-time international students in fall terms persisted to the subsequent spring term ., υı (about 85%). They were less likely to persist to the following fall term (about 70%). However, international students persisted at a higher rate than the general population. For more detailed data, see pages 35 to 37.

> Santa Monica College 2010 Institutional Effectiveness Report Office of Institutional Research vii

Table 1.22:		Fall 2005	Fall 2006	Fall 2007	Fall 2008	Fall 2009
Enrollment in Global Citizenship Courses	Enrollment in the Global Citizenship Courses	2,526	2,619	3,025	3,514	4,291

A large number of students were exposed to curriculum with a global citizenship focus. Course enrollment in courses meeting the global citizenship requirement for the Associate Degree has significantly increased over the last five fall terms. In fall 2009, there were 4,291 course enrollments in global citizenship courses. For more detailed data, see page 37.

>>>SUPPORTIVE LEARNING ENVIRONMENT

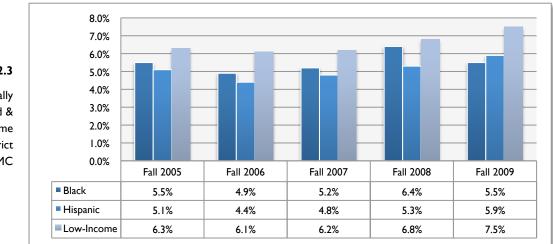
The "Supportive Learning Environment" section of the document reveals that while SMC is performing at satisfactory rates on several indicators, there is much room for improvement on other indicators. The following provides a summary of the college's performance related to promoting supportive learning environment:

Enrollment of Historically Underrepresented Students in District

Table 2.1:		Class of 2004	Class of 2005	Class of 2006	Class of 2007	Class of 2008
Percent of District HS Grads Enrolling at SMC	Percent of Santa Monica- Malibu District High School Graduates Enrolling at SMC within One Year	17.2%	17.6%	22.7%	22.5%	23.2%

Data indicators in this section reveal that a little less than a quarter of high school graduates in the district subsequently enroll at SMC and the percents have been increasing over the last five graduating classes. For more detailed data, see page 56.







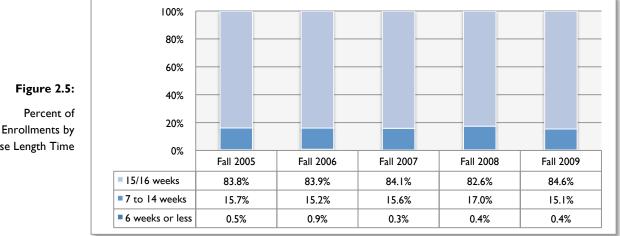
Ratio of Historically Underrepresented & Low-Income Population in District Enrolled at SMC

Enrollment of historically underrepresented populations in higher education (African American/Black, Hispanic, and low-income) at SMC was examined. The data reveal that only about 12% of the historically underrepresented people residing in the district are enrolled at SMC. Less than 10% of the low-income district residents are enrolled at SMC. While the figures seem low, it is consistent with student background data; a large majority (nearly 95%) of credit SMC students comes from beyond the Santa Monica-Malibu district borders. In addition, SMC serves a large population of those from underrepresented groups; about 40% of students are African American/Black or Hispanic and 38% of students receive financial aid. For more detailed data, see pages 57 and 58.

Response to Community Needs

Table 2.4:		Fall 2005	Fall 2006	Fall 2007	Fall 2008	Fall 2009
Enrollment in Emeritus Courses	Percent of Course Enrollments that are Emeritus	6.8%	7.2%	7.2%	6.7%	6.6%

Overall, the data reveal that SMC is doing well in responding to the community needs in its course offerings and enrollments. For example, the college serves about 3,000 students through the Emeritus College, a program for adults 55 and older. Enrollments in Emeritus courses have been increasing; these courses represent about 7% of all course enrollments. Disproportionately more Emeritus students tend to be female, older, and White. For more detailed data, see pages 44, 45, and 59.



Course Length Time

Enrollment in Distance Learning Courses

	Fall 2005	Fall 2006	Fall 2007	Fall 2008	Fall 2009
Percent Credit Courses that are Distance Learning	6.2%	8.2%	9.8%	10.8%	10.9%

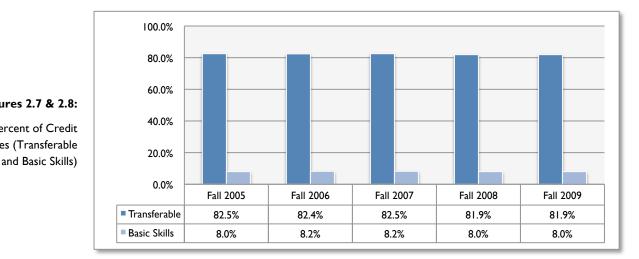
Table 2.6b:

Unduplicated Headcount Students Enrolled in Distance Learning Courses

	Fall 2005	Fall 2006	Fall 2007	Fall 2008	Fall 2009
Percent Credit Students Enrolled in Distance Learning Courses	12.0%	16.0%	19.0%	20.6%	21.4%

ommunity needs by offering classes that can be completed in different lengths of time

nodes of instruction. About 20% of course enrollments are in class sections lasting less than the traditional 15 or 16 week semester. Enrollment data by mode of instruction reveal that nearly 11% of all credit enrollments are in distance learning courses and the percent has increased by 5% over the last five fall terms. In the last fall term (2009), about two in ten students were enrolled in at least one distance learning course and the figure continues to increase. For more detailed data, see pages 60 and 61.



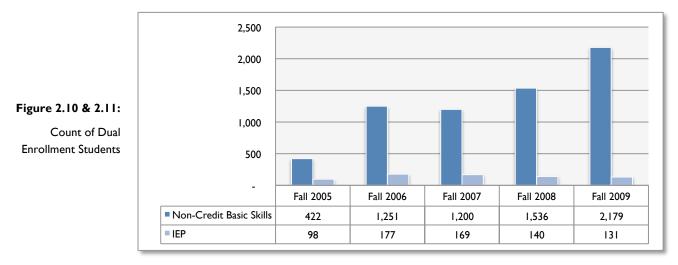
Figures 2.7 & 2.8: Percent of Credit Courses (Transferable

The area where SMC can improve is in its course offerings in basic skills courses. Currently, 80% of all course enrollments are in transferable courses and basic skills course enrollments account for less than 10% of credit enrollments. This data is alarming given that a large proportion of entering students place into basic skills math, English, and/or ESL (see Tables 1E, 1G, and 1I on pages 11 to 16). For more detailed data, see page 62.

Table 2.9:		Fall 2005	Fall 2006	Fall 2007	Fall 2008	Fall 2009
Count of Dual Enrollment Students	Percent Dual Enrollment	5.4%	6.0%	2.7%	2.6%	1.1%

The percent of credit students who are dually enrolled in high school and SMC has decreased over the last five fall terms. Due to decreases in enrollment due to budgetary constraints and because California Education Code restricts the offering of Dual Enrollment courses to within district limits, unless permitted by the district in which the high school is located, SMC has dramatically reduced dual enrollment offerings to a few within the Santa Monica-Malibu district limits, where previously offerings were held at high schools throughout southern California.

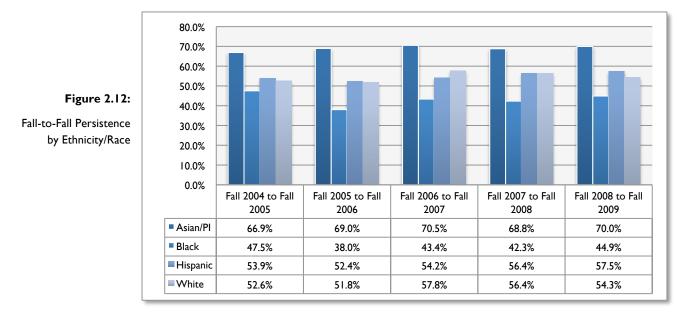
> Santa Monica College 2010 Institutional Effectiveness Report Office of Institutional Research xi



The performance indicators in this area reveal that SMC is responding to the needs of ESL students. In addition to credit ESL courses, SMC offers non-credit ESL and Intensive English Program courses. The enrollments in both types of courses have increased over the last five fall terms. For more detailed data, see pages 63 and 64.

Student Equity

Student demographic data reveal that SMC serves an ethnically diverse student population; in fall 2009, approximately 19% of credit students were Asian/Pacific Islander, 11% were African American/Black, 29% were Hispanic, and 32% were White.





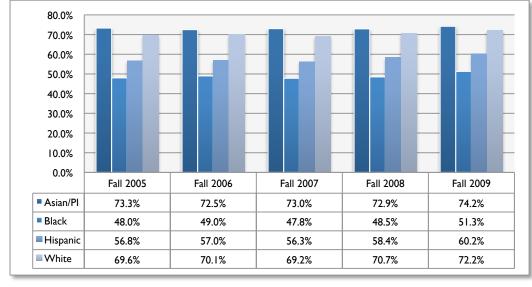
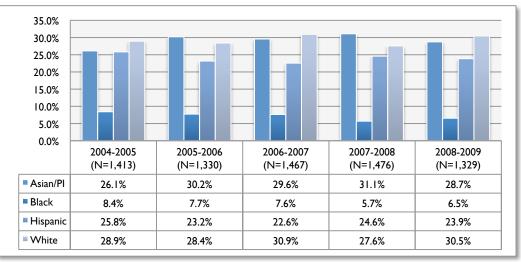


Figure 2.14: Course Success Rate by Ethnicity/Race



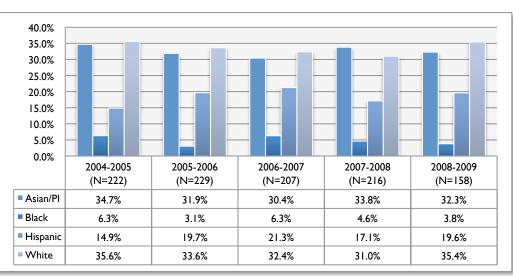


Figure 2.16b:

Figure 2.16a:

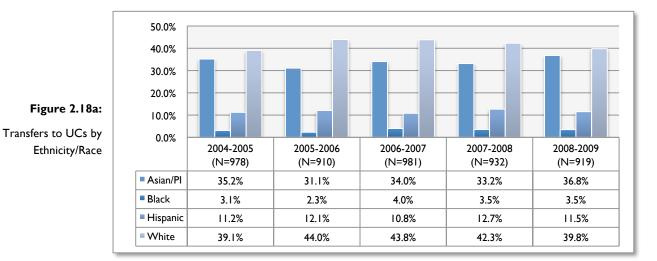
Awarded by

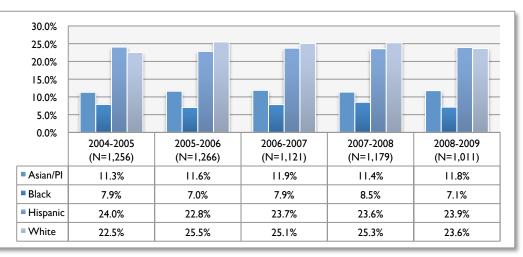
Ethnicity/Race

Associate Degrees

Certificates Awarded by Ethnicity/Race

> Santa Monica College 2010 Institutional Effectiveness Report Office of Institutional Research xiii







Transfers to CSUs by Ethnicity/Race

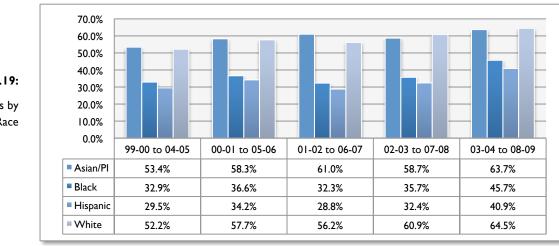
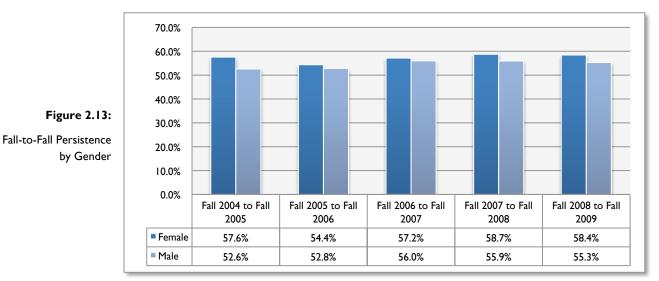


Figure 2.19: Transfer Rates by Ethnicity/Race

Student equity data reveal that Asian/Pacific Islander and White students do better than other ethnic/race groups on several indicators; including term persistence, course success, degrees and certificates awarded,

> Santa Monica College 2010 Institutional Effectiveness Report Office of Institutional Research xiv

transfer to UC and CSU, and transfer rates. African American/Black and Hispanic students are underrepresented or perform at lower rates on most of these indicators. However, transfer rate data show that while African American/Black and Hispanic students transfer at the lowest rates, the rates are improving. For more detailed data, see pages 65, 66, 68, 70, and 71.



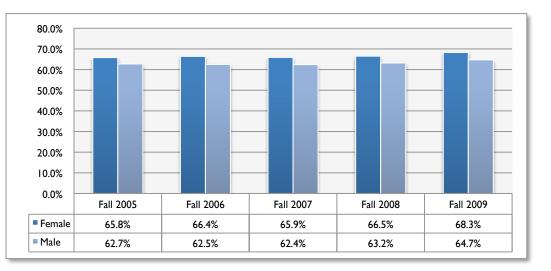
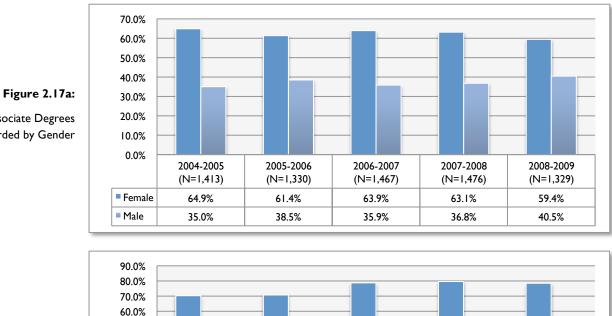


Figure 2.15: Course Success Rate by Gender

Santa Monica College 2010 Institutional Effectiveness Report Office of Institutional Research





Associate Degrees Awarded by Gender



50.0% 40.0% 30.0%

20.0%

10.0%

0.0%

Female

Male

2004-2005

(N=222)

70.3%

29.7%

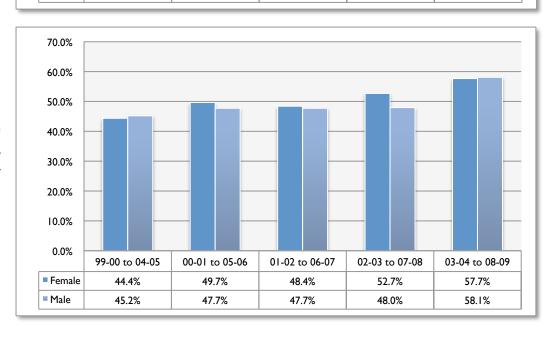
2005-2006

(N=229)

70.7%

29.3%

Certificates Awarded by Gender



2006-2007

(N=207)

78.7%

21.3%

2007-2008

(N=216)

79.6%

20.4%

2008-2009 (N=158)

78.5%

21.5%

Figure 2.20 Transfer Rates by Gender

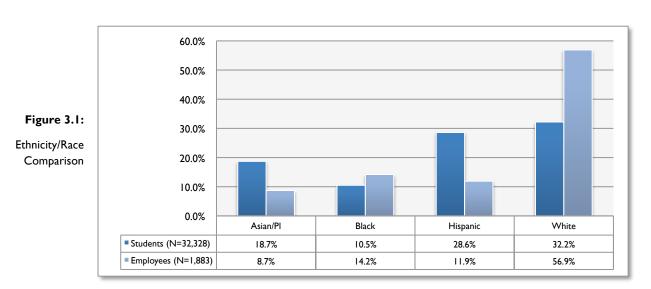
Santa Monica College 2010 Institutional Effectiveness Report Office of Institutional Research xvi

Student equity data on gender reveal that in general, there is no different between gender groups on most of the educational outcomes and performance indicators. However, women are more likely than men to get degrees and certificates. For more detailed data, see pages 66, 67, 69, and 72.

60.0% 50.0% 40.0% 30.0% Figure 3F 20.0% Percent of New Hires 10.0% by Ethnicity/Race 0.0% 2005-2006 2006-2007 2007-2008 2008-2009 2009-2010 Asian/PI 9.3% 4.0% 10.0% 21.2% 6.1% Black 18.5% 24.2% 26.0% 13.8% 15.4% Hispanic 14.8% 16.0% 15.0% 13.5% **9**.1% White 53.7% 30.0% 46.3% 28.8% 48.5% Unreported 3.7% 12.1% 24.0% 15.0% 17.3%

>>>SUPPORTIVE COLLEGIAL ENVIRONMENT

Santa Monica College 2010 Institutional Effectiveness Report Office of Institutional Research xvii



Data Source: California Community Colleges Chancellor's Office Management Information Systems

The one major finding in the "Supportive Collegial Environment" section of the document is that when compared with the credit student population, employees are underrepresented among the Asian/Pacific Islander and Hispanic groups. In fall 2009, Asian/Pacific Islanders represented about 19% of the student population but only 9% of the employee population and Hispanics represented about 29% of the student population but only 12% of the employee population. However, new hire data reveal that SMC is hiring more employees from the two ethnic/race groups. In addition, the college has since engaged in several strategies to improve the diversity of the employee population. For more information, see pages 81, 85, and 86.

DRAFT

>>>STABLE FISCAL ENVIRONMENT

The findings from the "Stable Fiscal Environment" section of the document reveal that while SMC is performing at satisfactory rates on several indicators, there is much room for improvement on other indicators. The following provides a summary of the college's performance related to promoting a stable fiscal environment:

		2007-2008	2008-2009	2009-2010
Table 4.1: Percent of	Total Expenditures	\$129,833,042	\$134,161,279	\$132,288,713
Expenditures on Salaries & Benefits	Total Salary & Benefits	\$112,741,751	\$117,671,027	\$116,856,470
	Percent of Expenditures on Salaries & Benefits	86.8%	87.7%	88.3%

A large majority of the college's expenditures are spent on employee salaries and benefits which leaves only about 10% of the budget to spend on other expenses. There is room for improvement on this indicator. For more information, see page 89.

Santa Monica College 2010 Institutional Effectiveness Report Office of Institutional Research xviii

		2007-2008	2008-2009	2009-2010
Table 4.2: Cost of Instruction	Total Funded FTES	27,130	26,943	26,204
(Cost per FTES)	Cost per FTES	\$4,943.77	\$4,749.74	\$4,758.58

Despite recent state budget reductions, being funded fewer FTES, and enrolling more students, SMC has decreased the dollar amount it has spent on instruction. The cost of instruction was \$4,944 per FTES in 2007-2008; by 2009-2010, SMC spent less, \$4,759 per FTES. For more information, see pages 89 and 90.

		2007-2008	2008-2009	2009-2010
Table 4.3: Ratio of Fund Balance	Total Expenditures	\$129,833,042	\$134,161,279	\$132,288,713
to Total Expenditures	Total General Fund Balance	\$16,797,976	\$17,408,976	\$18,470,103
	Fund Balance to Total Expenditures Ratio	12.9%	13.0%	14.0%

The fund balance data reveal that SMC has some financial flexibility and stability; the ratio of the general fund balance to total expenditures is about 15% and has slightly increased over the last three fiscal years. For more information, see page 90.

		2007-2008	2008-2009	2009-2010
Table 4.4: Federal, State, and	Federal Revenue	\$5,371,583	\$5,503,484	\$5,163,418
Local Grants & Restricted Programs	State Revenue	\$9,364,216	\$9,822,369	\$7,395,775
Revenue	Local Revenue	\$10,676,439	\$10,660,675	\$10,038,821

SMC relies less on federal sources for income and more on state and local revenue. This finding says that while the financial stability of SMC relies less on what's going on economically in the nation, the college still depends on the local and state economies. For more information, see page 90.

Table 4.5:		2006-2007	2007-2008	2008-2009
Compliance with the 50 Percent Law	50% Law Calculation	53.9%	54.1%	53.7%

SMC is doing well in terms of complying with the 50 Percent Law. The data reveal that SMC spends more than 50% of its educational expenses for classroom instruction salaries. For more information, see page 91.

>>>SUSTAINABLE FISCAL ENVIRONMENT

Table 5.1:		2007	2008	2009
Total Tonnage Waste Disposal	Total Tonnage Waste Disposed	616.2	701.4	447.2

Table 5.2:		2007	2008	2009
Annual Employee Per	Annual Per Capita Disposal (lbs/employees/day)	1.7	1.9	1.3
Capita Disposal	TARGET	17.2	17.2	17.2

Table 5.3:		2007	2008	2009
Annual Student Per	Annual Per Capita Disposal (lbs/students/day)	0.1	0.2	0.1
Capita Disposal	TARGET	1.4	1.4	1.4

The findings from the current chapter reveal that SMC is performing at a satisfactory level on indicators measuring "Sustainable Physical Environment". For instance, the trend in total tons of waste disposed has been decreasing over the last three years. SMC is disposing less and less waste and diverting more of its waste generated. In addition, the college is meeting its target in per capita disposal for both employees and students; the per capita disposal for both campus constituents are low (less waste is disposed per person per day) and have either decreased or remained stable over the last three years. For more information, see pages 94 and 95.

> Santa Monica College 2010 Institutional Effectiveness Report Office of Institutional Research XX

2010-201	1 REVENUE BUDGE		
ACCOUNTS	2010-2011 ADOPTED BUDGET	September 30, 2010 ACTUAL REVENUE	2010-2011 PROJECTED REVENUE
FEDERAL			
FIN AID ADM ALLOWANCES	132,866	4,025	132,866
TOTAL FEDERAL	132,866	4,025	132,866
STATE			
GENERAL APPORTIONMENT	84,581,383	-	84,581,383
GROWTH	2,136,223	-	2,144,372
COLA	(400,228)	-	-
HOMEOWNERS EXEMPT	101,768	-	101,768
STATE LOTTERY REVENUE	3,187,303	-	3,187,303
OTHER STATE	434,530	-	324,058
TOTAL STATE	90,040,979	-	90,338,884
LOCAL			
PROP TAX SHIFT (ERAF)	-	147,215	147,215
SECURED TAX	9,777,848	-	9,510,155
SUPPLEMENTAL TAXES	75,884	18,220	75,884
UNSECURED TAX	475,136	362,475	475,136
PRIOR YRS TAXES	310,689	431,167	431,167
PROPERTY TAX - RDA PASS THRU	357,977	-	357,977
RENTS	57,000	14,340	57,000
INTEREST	234,500	-	234,500
ENROLLMENT FEES	9,839,198	5,778,759	9,839,198
STUDENT RECORDS	415,500	- · · ·	415,500
NON-RESIDENT TUITION/INTENSIVE ESL	19,789,866	10,222,095	19,789,866
OTHER STUDENT FEES & CHARGES	194,000	66,900	194,000
F1 APPLICATION FEES	102,500	48,578	116,108
OTHER LOCAL	609,712	77,386	609,712
I. D. CARD SERVICE CHARGE	890,000	461,967	890,000
LIBRARY CARDS	200	-	200
LIBRARY FINES	15,500	-	15,500
PARKING FINES	268,500	36,332	268,500
TOTAL LOCAL	43,414,010	17,665,434	43,427,618
TOTAL REVENUE	133,587,855	17,669,459	133,899,368
TRANSFER IN	201,320	15,208	201,320
TOTAL REVENUE AND TRANSFERS	133,789,175	17,684,667	134,100,688

UNRESTRICTED GENERAL FUND 01.0						
2010-2011 EXPENDITURE BUDGET						
ACCOUNTS	2010-2011 ADOPTED BUDGET	September 30, 2010 ACTUAL EXPENDITURES	2010-2011 PROJECTED EXPENDITURES			
INSTRUCTION	23,344,741	2,783,868	23,344,741			
ACADEMIC MANAGERS	5,341,854	944,417	5,341,854			
NON-INSTRUCTION	5,708,145	621,801	5,708,145			
HOURLY INSTRUCTION	25,151,622	5,467,091	25,151,622			
HOURLY NON-INSTRUCTION	3,661,838	791,691	3,661,838			
VACANT POSITIONS	85,653	-	85,653			
VACANCY SAVINGS	(42,827)	-	(42,827)			
BACKFILL FOR CATEGORICAL FUNDS	505,329	3,924	505.329			
TOTAL ACADEMIC	63,756,355	10,612,792	63,756,355			
CLASSIFIED REGULAR	20,048,288	3,122,437	20,048,288			
CLASSIFED MANAGERS	3,946,602	658,234	3,946,602			
CLASS REG INSTRUCTION	2,819,937	375,485	2,819,937			
CLASSIFIED HOURLY	1,623,362	342,106	1,623,362			
CLASS HRLY INSTRUCTION	786,122	112,984	786,122			
VACANT POSITIONS	677,575	-	743,794			
VACANCY SAVINGS	(338,788)	-	(371,897)			
BACKFILL FOR CATEGORICAL FUNDS	324,626	-	324,626			
TOTAL CLASSIFIED	29,887,724	4,611,246	29,920,834			
STRS	4,002,736	645,109	4,002,736			
PERS	3,746,802	513,254	3,349,913			
OASDI/MEDICARE	3,002,056	560,116	3,002,056			
H/W	13,385,959	166,233	13,291,044			
RETIREES' H/W	1,905,169	548,728	1,905,169			
SUI	829,135	116,617	829,135			
WORKERS' COMPENSATION	1,283,254	206,926	1,283,254			
ALTERNATIVE RETIREMENT	500,000	94,866	500,000			
BENEFITS RELATED TO VACANT POSITIONS	198,684	-	165,889			
BENEFITS RELATED TO VACANCY SAVINGS	(99,342)	-	(82,945)			
BACKFILL FOR CATEGORICAL FUNDS	200,436	461	200,436			
TOTAL BENEFITS	28,954,889	2,852,310	28,446,687			
SUPPLIES	1,108,228	132,467	1,108,228			
BACKFILL FOR CATEGORICAL FUNDS	20,800	1,464	20,800			
TOTAL SUPPLIES	1,129,028	133,931	1,129,028			
CONTRACTS/SERVICES	10,925,645	3,318,436	10,925,645			
INSURANCE	913,397	857,825	913,397			
UTILITIES	3,266,052	675,110	3,266,052			
BACKFILL FOR CATEGORICAL FUNDS TOTAL SERVICES	180,454 15,285,548	4,851,371	180,454 15,285,548			
BLDG & SITES	45,000	12,105	45,000			
	218,430	69,111	218,430			
	81,489	216	81,489			
BACKFILL FOR CATEGORICAL FUNDS TOTAL CAPITAL	167,188 512,107	81,432	167,188 512,107			
TOTAL EXPENDITURES	139,525,651	23,143,082	139,050,559			
OUTGOING TRANSFER/FINANCIAL AID	236,904	42,108	236,904			
BACKFILL FOR CATEGORICAL FUNDS	24,940	-	24,940			
TOTAL TRANSFERS/FINANCIAL AID	261,844	42,108	261,844			
TOTAL EXPENDITURES & TRANSFERS	139,787,495	23,185,190	139,312,403			

UNRESTRICTED GENERAL FUND 01.0 2010-2011 FUND BALANCE BUDGET					
ACCOUNTS	2010-2011 ADOPTED BUDGET	September 30, 2010 ACTUAL FUND BALANCE	2010-2011 PROJECTED FUND BALANCE		
TOTAL REVENUE AND TRANSFERS	133,789,175	17,684,667	134,100,688		
TOTAL EXPENDITURES AND TRANSFERS BACKFILL FOR CATEGORICAL FUNDS	137,882,767 1,423,773	23,179,341 5,849	137,390,963 1,423,773		
VACANT POSITIONS WITH PAYROLL RELATED BENEFITS VACANT SAVINGS WITH PAYROLL RELATED BENEFITS	961,912 (480,957)	-	995,336 (497,669)		
OPERATING SURPLUS/(DEFICIT)	(5,998,320)	(5,500,523)	(5,211,715)		
BEGINNING BALANCE***	18,470,103	18,470,103	18,470,103		
TRANSFER TO DESIGNATED RESERVE - NEW FACULTY	(413,168)	(413,168)	(413,168)		
ENDING FUND BALANCE*** FUND BALANCE RATIO TO TTL EXPENSES & TRANSFERS **	12,058,615 8.63%	12,556,412 54.16%	12,845,220 9.22%		
 ** Chancellor's Office recommended ratio is 5%. Please see ADDENDUM *** Fund Balance reflects designated reserves. 	1 for Designated Reserves				

RESTRICTED GENER 2010-2011 REVEN			
ACCOUNTS	2010-2011 ADOPTED BUDGET	September 30, 2010 ACTUAL REVENUE	2010-2011 PROJECTED REVENUE
FEDERAL			
VTEA-VOCATIONAL AND TECHNICAL EDUCATION ACT	620,461	-	620,46
FWS-FEDERAL WORK STUDY	535,774	-	535,77
RADIO GRANTS	1,700,000	-	1,700,00
TANF-TEMPORARY ASSISTANCE FOR NEEDY FAMILIES	52,106	-	38,51
TECH PREP	69,708	-	69,70
FEDERAL CARRYOVERS	1,571,449	240,863	1,571,44
OTHER FEDERAL	7,822,459	2,921	7,816,59
TOTAL FEDERAL	12,371,957	243,784	12,352,50
STATE			
LOTTERY	697,359	697,359	697,35
SFAA-STUDENT FINANCIAL AID ADMIN	705,598	-	705,59
EOPS-EXTENDED OPPORTUNITY PROG & SERV	820,970	-	820,97
CARE-COOP AGENCIES RESOURCES FOR EDUCATION	55,879	-	55,87
DSPS-DISABLED STUDENTS PROGRAM & SERVICES	980,431	-	748,87
NON-CREDIT MATRICULATION	20,861	-	20,86
MATRICULATION	667,773	-	663,22
MATRICULATION-TRANSFER RELATED	-	-	-
EQUAL EMPLOYMENT OPPORTUNITY-STAFF/FACULTY DIVERSITY	8,696	-	8,69
CALWORKS	164,884	-	162,78
ENROLLMENT GROWTH	160,937	-	160,93
STATE CARRYOVERS	1,611,247	1,516,500	1,932,26
OTHER STATE	315,919	-	134,67
TOTAL STATE	6,210,554	2,213,859	6,112,13
LOCAL			
PICO PARTNERSHIP	151,444	-	151,44
HEALTH FEES	1,230,000	757,429	1,230,00
PARKING FEES	1,600,000	1,562,341	1,600,00
DONATIONS-KCRW	5,027,286	566,795	5,027,28
COMMUNITY SERVICES	845,000	396,500	845,00
COUNTY CALWORKS	64,000	16,440	64,00
CONSOLIDATED CONTRACT ED-LOCAL	146,092	105,848	146,09
LOCAL CARRYOVERS	1,037,206	849,064	1,024,60
OTHER LOCAL	2,941,065	887,165	2,941,06
TOTAL LOCAL	13,042,093	5,141,582	13,029,48
TOTAL REVENUE	31,624,604	7,599,225	31,494,12

RESTRICTED GENERAL FUND 01.3 2010-2011 EXPENDITURE BUDGET

2010-2011 L7	KPENDITURE B		
	2010-2011	September 30, 2010	2010-2011
ACCOUNTS	ADOPTED	ACTUAL	PROJECTED
	BUDGET	EXPENDITURES	EXPENDITURES
	40.444	4.470	04 400
INSTRUCTION	18,414	4,170	21,423
MANAGEMENT	1,695,480	212,690	1,829,603
NON-INSTRUCTION	1,182,346	194,300	993,594
HOURLY INSTRUCTION	479,367	18,654	559,436
HOURLY NON-INSTRUCTION	1,599,258	425,248	1,444,132
TOTAL ACADEMIC	4,974,865	855,062	4,848,188
CLASSIFIED REGULAR	2,460,834	420,137	2,433,490
CLASSIFIED MANAGERS	277,483	51,933	277,483
CLASS REG INSTRUCTION	30,000	-	30,000
	1,857,282	306,900	1,863,302
CLASS HRLY INSTRUCTION	314,459	47,419	314,459
TOTAL CLASSIFIED	4,940,058	826,389	4,918,734
BENEFITS HOLDING ACCOUNT	2,328,952	-	2,103,727
STRS	-	55,096	55,096
PERS	-	58,809	58,809
OASDI/MEDICARE	_	67,116	67,116
H/W		8,906	8,906
	-		
	-	11,894	11,894
WORKERS' COMP.	-	21,930	21,930
ALTERNATIVE RETIREMENT	-	11,173	11,173
TOTAL BENEFITS	2,328,952	234,924	2,338,651
TOTAL SUPPLIES	1,143,978	69,650	1,142,044
CONTRACTS/SERVICES	11,663,815	1,209,289	11,670,170
INSURANCE	2,459,000	934,763	2,459,000
UTILITIES	232,700	49,695	232,700
TOTAL SERVICES	14,355,515	2,193,747	14,361,870
	4 505 000	07.000	4 505 000
BLDG & SITES	1,585,000	67,366	1,585,000
EQUIPMENT/LEASE PURCHASE	1,538,004	334,656	1,538,004
TOTAL CAPITAL	3,123,004	402,022	3,123,004
TOTAL EXPENDITURES	30,866,372	4,581,794	30,732,491
OTHER OUTGO - STUDENT AID	556,912	37,321	560,317
OTHER OUTGO - TRANSFERS	201,320	15,208	201,320
TOTAL OTHER OUTGO	758,232	52,529	761,637
TOTAL EXPENDITURES & OTHER OUTGO	31,624,604	4,634,323	31,494,128

RESTRICTED GENERAL FUND 01.3 2010-2011 FUND BALANCE BUDGET						
ACCOUNTS	2010-2011 ADOPTED BUDGET	September 30, 2010 ACTUAL FUND BALANCE	2010-2011 PROJECTED FUND BALANCE			
TOTAL REVENUE AND TRANSFERS	31,624,604	7,599,225	31,494,128			
TOTAL EXPENDITURES AND TRANSFERS	31,624,604	4,634,323	31,494,128			
OPERATING SURPLUS/(DEFICIT)	-	2,964,902	-			
BEGINNING BALANCE	-	-	-			
CONTINGENCY RESERVE/ENDING FUND BALANCE	-	2,964,902	-			
FUND BALANCE RATIO TO TTL EXPENDITURES & TRANSFERS	0.00%	63.98%	0.00%			

CAPITAL OUTLAY FUND 40.0 2010-2011 REVENUE AND EXPENDITURE BUDGET					
ACCOUNTS	2010-2011 ADOPTED BUDGET	September 30, 2010 ACTUAL	2010-2011 PROJECTED		
REVENUE					
INTEREST	85,000	-	85,000		
NON-RESIDENT CAPITAL CHARGE	3,411,958	1,361,856	3,411,958		
TOTAL REVENUE	3,496,958	1,361,856	3,496,958		
EXPENDITURES					
SUPPLIES	63,000	199	63,000		
CONTRACT SERVICES	436,507	133,910	436,507		
CAPITAL OUTLAY	8,649,524	480,566	8,649,524		
TOTAL EXPENDITURES	9,149,031	614,675	9,149,031		
OPERATING SURPLUS/(DEFICIT)	(5,652,073)	747,181	(5,652,073)		
BEGINNING BALANCE	5,652,073	5,652,073	5,652,073		
ENDING FUND BALANCE	-	6,399,254	-		

EART 2010-2011 REVEN	HQUAKE FUND UE AND EXPEN		т
ACCOUNTS	2010-2011 ADOPTED BUDGET	September 30, 2010 ACTUAL	2010-2011 PROJECTED
REVENUE FEDERAL/FEMA FUNDING INTEREST TOTAL REVENUE	- 1,400 1,400	- - -	- 1,400 1,400
EXPENDITURES CONTRACT SERVICES CAPITAL OUTLAY TRANSFER OUT TOTAL EXPENDITURES	- 3,097,281 - 3,097,281	- - - -	- 3,097,281 - 3,097,281
OPERATING SURPLUS/(DEFICIT)	(3,095,881)	-	(3,095,881)
BEGINNING BALANCE ENDING FUND BALANCE	3,095,881 -	3,095,881 <mark>3,095,881</mark>	3,095,881 -

MEASURE U FUND 42.2 2010-2011 REVENUE AND EXPENDITURE BUDGET						
ACCOUNTS	2010-2011 ADOPTED BUDGET	September 30, 2010 ACTUAL	2010-2011 PROJECTED			
REVENUE OTHER FINANCING SOURCES INTEREST TOTAL REVENUE	- 220,000 220,000	- - -	- 220,000 220,000			
EXPENDITURES SUPPLIES CONTRACT SERVICES CAPITAL OUTLAY TOTAL EXPENDITURES	100,000 540,000 22,106,564 22,746,564	- 141 20,010 20,151	100,000 540,000 22,106,564 22,746,564			
OPERATING SURPLUS/(DEFICIT) BEGINNING BALANCE	(22,526,564) 22,526,564	(20,151) 22,526,564	(22,526,564) 22,526,564			
ENDING FUND BALANCE	-	22,506,413				

MEA 2010-2011 REVENU	SURE S FUND 4 JE AND EXPEN		г
ACCOUNTS	2010-2011 ADOPTED BUDGET	September 30, 2010 ACTUAL	2010-2011 PROJECTED
REVENUE OTHER FINANCING SOURCES INTEREST TOTAL REVENUE	- 780,000 780,000	- - -	- 780,000 780,000
EXPENDITURES SUPPLIES CONTRACT SERVICES CAPITAL OUTLAY TOTAL EXPENDITURES	104,057 5,355,259 54,415,636 59,874,952	20,077 251,710 271,787	104,057 5,355,259 54,415,636 59,874,952
OPERATING SURPLUS/(DEFICIT)	(59,094,952)		(59,094,952)
BEGINNING BALANCE ENDING FUND BALANCE	59,094,952	59,094,952 58,823,165	59,094,952 -

MEASURE AA FUND 42.4 2010-2011 REVENUE AND EXPENDITURE BUDGET						
ACCOUNTS	2010-2011 ADOPTED BUDGET	September 30, 2010 ACTUAL	2010-2011 PROJECTED			
REVENUE OTHER FINANCING SOURCES INTEREST TOTAL REVENUE	- 490,000 490,000	- - -	- 490,000 490,000			
EXPENDITURES SUPPLIES CONTRACT SERVICES CAPITAL OUTLAY TOTAL EXPENDITURES	728,038 14,923,450 80,450,265 96,101,753	- 1,890 1,098,158 1,100,048	728,038 14,923,450 80,450,265 96,101,753			
OPERATING SURPLUS/(DEFICIT)	(95,611,753)		(95,611,753)			
BEGINNING BALANCE	95,611,753 -	95,611,753 94,511,705	95,611,753 -			

STUDENT FINANCIAL AID FUND 74.0 2010-2011 REVENUE AND EXPENDITURE BUDGET						
ACCOUNTS	2010-2011 ADOPTED BUDGET	September 30, 2010 ACTUAL	2010-2011 PROJECTED			
REVENUE						
FEDERAL GRANTS	23,078,711	4,317,204	23,078,711			
FEDERAL LOANS	3,250,000	-	3,250,000			
CAL GRANTS	822,000	26,751	822,000			
TRANSFER	236,904	42,101	236,904			
TOTAL REVENUE	27,387,615	4,386,056	27,387,615			
EXPENDITURES						
FINANCIAL AID	27,387,615	4,833,051	27,387,615			
TOTAL EXPENDITURES	27,387,615	4,833,051	27,387,615			
ENDING FUND BALANCE***	-	(446,995)	-			
***Negative ending balance is a result of a timir Federal and CAL Grant Funds.	ng difference between financial a	aid check issuance and de	eposit of			

ACCOUNTS	2010-2011 ADOPTED BUDGET	September 30, 2010 ACTUAL	2010-2011 PROJECTED
ACCOUNTS	BODGET		
BEGINNING BALANCE	2,006,239	2,006,239	2,006,239
ADJ. TO BEG. BALANCE	-	-	-
ADJUSTED BEGINNING BALANCE	2,006,239	2,006,239	2,006,239
REVENUE			
GROSS SALES	7,532,949	2,870,727	7,532,949
LESS: COST OF GOODS	(5,516,522)	(2,031,776)	(5,516,522)
NET	2,016,427	838,951	2,016,427
/ENDOR INCOME	757,496	183,469	757,496
AUXILIARY PROGRAM INCOME	298,550	32,208	298,550
NET INCOME	3,072,473	1,054,628	3,072,473
NTEREST	43,000	7,568	43,000
TOTAL REVENUE	3,115,473	1,062,196	3,115,473
TOTAL FUNDS AVAILABLE	5,121,712	3,068,435	5,121,712
EXPENDITURES			
STAFFING	1,317,228	260,464	1,317,228
FRINGE BENEFITS	308,000	35,395	308,000
DPERATING	2,202,043	173,775	2,202,043
TOTAL EXPENDITURES	3,827,271	469,634	3,827,271

ADDENDUM TO UNRESTRICTED GENERAL FUND 01.0 - D	ESIGNATED RESERVE
	2010-2011
ACCOUNTS	PROJECTED
DESIGNATED RESERVE FOR:	
UNFUNDED RETIREE BENEFITS	2,000,000
NEW FACULTY TO BE HIRED	413,168
	413,100
TOTAL	2,413,168

CALIFORNIA COMMUNITY COLLEGES CHANCELLOR'S OFFICE

Quarterly Financial Status Report, CCFS-311Q VIEW QUARTERLY DATA

ł.

E.

F.1

CHANGE THE PERIOD

Fiscal Year: 2010-2011 Quarter Ended: (Q1) Sep 30, 2010 District: (780) SANTA MONICA As of June 30 for the fiscal year specified Line Description Actual Actual Actual Projected 2007-08 2008-09 2009-10 2010-2011 Unrestricted General Fund Revenue, Expenditure and Fund Balance: Revenues: A.1 Unrestricted General Fund Revenues (Objects 8100, 8600, 8800) 132,456,509 134,609,448 133,204,874 133,899,368 A.2 Other Financing Sources (Object 8900) 213,913 162,613 145,184 201,320 134,772,061 133,350,058 134,100,688 A.3 Total Unrestricted Revenue (A.1 + A.2) 132,670,422 Expenditures: 133,921,933 131,958,636 B.1 Unrestricted General Fund Expenditures (Objects 1000-6000) 128,566,012 139,050,559 **B.2** Other Outgo (Objects 7100, 7200, 7300, 7400, 7500, 7600) 1,267,030 239,346 330,078 261,844 B.3 Total Unrestricted Expenditures (B.1 + B.2) 129,833,042 134,161,279 132,288,714 139,312,403 C. Revenues Over(Under) Expenditures (A.3 - B.3) 2,837,380 610,782 1,061,344 -5,211,715 D. Fund Balance, Beginning 15,960,596 18,797,976 19,408,758 20,470,103 D.1 Prior Year Adjustments + (-) 0 0 0 0 D.2 Adjusted Fund Balance, Beginning (D + D.1) 15,960,596 18,797,976 19,408,758 20,470,103

II.	Annualize	d Attendance FTES:	a hannan kaanaan madala di sara ayada di yawii 17,000 mm	1417) may (may at 1, mar and a start start of the fill start of th	a na faga na tanàn 1 ao aminina di kaominina dia kaominina minina minina dia mampika	
	G.1	Annualized FTES (excluding apprentice and non-resident)	18,843	23,547	23,443	23,193
	lander and the second s	,				

18,797,976

14.5%

19,408,758

14.5%

20,470,102

15.5%

15,258,388

11%

As of the specified quarter ended for each					scal year
III. Total C	General Fund Cash Balance (Unrestricted and Restricted)	2007-08	2008-09	2009-10	2010-2011
H.1	Cash, excluding borrowed funds		11,092,880	33,563,976	13,938,651
H.2	Cash, borrowed funds only		17,500,000	0	6,000,000
H.3	Total Cash (H.1+ H.2)		28,592,880	33,563,976	19,938,651

IV. Unrestricted General Fund Revenue, Expenditure and Fund Balance:

Percentage of GF Fund Balance to GF Expenditures (E. / B.3)

Fund Balance, Ending (C. + D.2)

Line	Description	Adopted Budget (Col. 1)	Annual Current Budget (Col. 2) Year-to-Date Actuals (Col. 3)		Percentage (Col. 3/Col. 2)	
.	Revenues:					
I.1	Unrestricted General Fund Revenues (Objects 8100, 8600, 8800)	133,587,855	133,899,368	17,669,459	13.2%	
1.2	Other Financing Sources (Object 8900)	201,320	201,320	15,208	7.6%	
1.3	Total Unrestricted Revenue (I.1 + I.2)	133,789,175	134,100,688	17,684,667	13.2%	
J.	Expenditures:		dan an an dianawar Dadaward San Awar Awar IV e r		n ha gha na ha na	
J.1	Unrestricted General Fund Expenditures (Objects 1000-6000)	139,525,651	139,050,559	23,143,082	16.6%	
J.2	Other Outgo (Objects 7100, 7200, 7300, 7400, 7500, 7600)	261,844	261,844	42,108	16.1%	
J.3	Total Unrestricted Expenditures (J.1 + J.2)	139,787,495	139,312,403	23,185,190	16.6%	
к.	Revenues Over(Under) Expenditures (I.3 - J.3)	-5,998,320	-5,211,715	-5,500,523		
L	Adjusted Fund Balance, Beginning	20,470,103	20,470,103	20,470,103		
L.1	Fund Balance, Ending (C. + L.2)	14,471,783	15,258,388	14,969,580		
M	Percentage of GF Fund Balance to GF Expenditures (L.1 / J.3)	10.4%	11%			

If yes, complete the following: (If multi-year settlement, provide information for all years covered.)

Contract Period Settl	led	Manage	ement	Academic			Classified		
(Specify)				Permanent Temporary					
YYYY-YY		Total Cost Increase	% *	Total Cost Increase	% *	Total Cost Increase	% *	Total Cost Increase	%*
a. SALARIES:	19 /2 /2 /2 /2 /2 /2 /2 /2 /2 /2 /2 /2 /2					· /		A Local and A sector of the Manual According to the Sector of the	
Ye	ear 1:		en en en monecelo en al s'An de la meder de la femére de la	a an	aaaa hada ba Barti a Birdhard na koon hada moon haraan ka baraara d				
Ye	ear 2:	a a a da ya a manana a a a a a a a a a a a a a a a							
Ye	ear 3:								
b. BENEFITS:									
Ye	ear 1:								
Ye	ear 2:								
Ye	ear 3:		uura raa uraana aasiida Dootaa B92-993	a se					

* As specified in Collective Bargaining Agreement or other Employment Contract

c. Provide an explanation on how the district intends to fund the salary and benefit increases, and also identify the revenue source/object code.

NO

VI. Did the district have significant events for the quarter (include incurrence of long-term debt, settlement of audit findings or legal suits, significant differences in budgeted revenues or expenditures, borrowing of funds (TRANs), issuance of COPs, etc.)?

If yes, list events and their financial ramifications. (Enter explanation below, include additional pages if needed.)

VII.Does the district have significant fiscal problems that must be addressed?	This year?	YES
	Next year?	YES

If yes, what are the problems and what actions will be taken? (Enter explanation below, include additional pages if needed.)

If yes, what are the problems and what actions will be taken? (Enter explanation below, include additional pages if needed.) The District realized an operating deficit, excluding one-time items, in 2009-2010 of <\$1,567,597>. This deficit is projected to grow into a <\$5,211,715> operating deficit in 2010-2011, placing significant strain on the District's reserves. Other issues that must be addressed: 1) Due to reductions to both unrestricted and categorical funding in 2010-2011, coupled with the continued reductions incurred in 2009-2010, the District expects to significantly drawdown on its reserves to maintain student services and the class schedule. 2) The ever growing and extensive cash deferral mechanism in the State General Apportionment dispersal process has, and is expected to continue to, cause the District cash flow issues that may require borrowing and additional borrowing related expenditures. 3) The reduction in categorical funding in 2009-2010 and the further reductions in 2010-2011 has placed significant strain on the General Unrestricted Fund. The program reductions in DSPS, Scheduled Maintenance and Instructional Block Grant have caused significant issues as mandates and operational needs prevent the District from reductional Block Grant have caused significant issues as mandates and operational needs prevent the District from reductions in these areas to match the reduced funding from the State resulting in a shift of resources from the Unrestricted General Fund to fund these programs and their related expenditures. 4) The District is in negotiations with two of its three unions. Any increases in compensation will need to be funded from Fund Balance and would further increase the District sperating deficit unices equal reductions are also optimed.

deficit unless equal reductions are also obtained.