

2022-2023 Annual Report



Santa Monica Community College District Citizens' Bond Oversight Committee

ANNUAL REPORT, 2022-2023

ANNUAL REPORT, 2022-2023

Submitted to the
Santa Monica Community College District
BOARD OF TRUSTEES
FALL 2023

Barry Snell, Chair

Dr. Margaret Quiñones-Perez, Vice-Chair

Dr. Susan Aminoff

Dr. Nancy Greenstein

Dr. Tom Peters

Rob Rader

Dr. Sion Roy

Alyssa Arreola, Student Trustee

CITIZENS' BOND OVERSIGHT COMMITTEE 2022-2023

Elizabeth Greenwood, Chair

Bruce Sultan, Vice-Chair

Patrick Acosta

Heather Anderson

Alfred Barrett

Anne Plechner

Elaine Polachek

Katherine Reuter

Donald Schort

Joshua Elizondo

Staff Support

Christopher Bonvenuto, VP, Business and Administration Don Girard, Senior Director, Government Relations/

Institutional Communications

Charlie Yen, Director, Facilities Planning & Construction

John Greenlee, Director, Facilities Finance

Yu-Ngok Lo, Assistant Director, Facilities Planning

Olinka Rodriguez, Committee Coordinator



Santa Monica Community College District

CITIZENS' BOND OVERSIGHT COMMITTEE ANNUAL REPORT, 2022-2023

TABLE OF CONTENTS

	<u>Page No.</u>
Statement of Compliance	
Measure V	3
Measure S	
Measure AA	
Citizens' Bond Oversight Committee Proceedings and Activities	6
Minutes of Meetings	
July 20, 2022	7
October 19, 2022	9
January 25, 2023	11
April 19, 2023	14
SMC Capital Outlay Program – Bond Project Descriptions and Project Status	18
SMC Capital Construction Budget Summary as of June 30, 2023	23
Bond Sales/Expenses Report	24
Budget/History	
Measure AA	25
Measure V	36
Project Schedule/Expenditures	
Measure AA	27
Measure V	38
SMC Bond Program – Contractor List as of June 30, 2023	47
SMC Bond Program – Paid Vendors List as of June 30, 2023	52



Santa Monica Community College District Citizens' Bond Oversight Committee

ANNUAL REPORT, 2022-2023

STATEMENT OF COMPLIANCE MEASURE V FUNDS

This Annual Report is submitted to the Board of Trustees by the Santa Monica Community College District

Citizens' Bond Oversight Committee.

The Committee advises that, to the best of its knowledge, the Santa Monica Community College District is

in compliance with the requirements in Article XIIIA, Section 1(b)(3) of the California Constitution. In

particular, bond revenue has been expended only for the purposes so described in Measure V and no funds

were used for any teacher or administrative salaries or other operating expenses as prohibited by Article

XIIIA, Section 1(b)(3)(a) of the California Constitution.

Respectfully Submitted:

Elizabeth Greenwood, Chair

Citizens' Bond Oversight Committee

Date: October 18, 2023

3

Santa Monica Community College District Citizens' Bond Oversight Committee

ANNUAL REPORT, 2022-2023

STATEMENT OF COMPLIANCE MEASURE S FUNDS

This Annual Report is submitted to the Board of Trustees by the Santa Monica Community College District

Citizens' Bond Oversight Committee.

The Committee advises that, to the best of its knowledge, the Santa Monica Community College District is in

compliance with the requirements in Article XIIIA, Section 1(b)(3) of the California Constitution. In particular,

bond revenue has been expended only for the purposes so described in Measure S and no funds were used

for any teacher or administrative salaries or other operating expenses as prohibited by Article XIIIA, Section

1(b)(3)(a) of the California Constitution.

Respectfully Submitted:

Elizabeth Greenwood, Chair

Citizens' Bond Oversight Committee

Date: October 18, 2023





ANNUAL REPORT, 2022-2023

STATEMENT OF COMPLIANCE MEASURE AA FUNDS

This Annual Report is submitted to the Board of Trustees by the Santa Monica Community College District

Citizens' Bond Oversight Committee.

The Committee advises that, to the best of its knowledge, the Santa Monica Community College District is in

compliance with the requirements in Article XIIIA, Section 1(b)(3) of the California Constitution. In particular,

bond revenue has been expended only for the purposes so described in Measure AA and no funds were used

for any teacher or administrative salaries or other operating expenses as prohibited by Article XIIIA, Section

1(b)(3)(a) of the California Constitution.

Respectfully Submitted:

Elizabeth Greenwood, Chair

Citizens' Bond Oversight Committee

Date: October 18, 2023

5



Santa Monica Community College District Citizens' Bond Oversight Committee

ANNUAL REPORT, 2022-2023

CITIZENS' BOND OVERSIGHT COMMITTEE PROCEEDINGS AND ACTIVITIES

Meetings of the Citizens' Bond Oversight Committee

The Committee conducted its meetings in accordance with provisions of the Ralph M. Brown Public Meetings Act, Government Code Sections 54950 et seq.

During the COVID-19 (Coronavirus) Global Pandemic, members of the Citizens' Bond Oversight Committee participated in the meetings telephonically or by Zoom Conference, in accordance with Executive Order N-29-20 issued by Governor Gavin Newsom and dated March 17, 2020.

Meeting notices, agendas, minutes and all documents and reports received by the Committee members are a matter of public record and made available on the SMC website: https://www.smc.edu/administration/governance/citizens-bond-oversight-committee/

The SMC Bond Program website is located at: www.smcbondprojects.com

Minutes of the quarterly meetings are included on the following pages.

Santa Monica Community College District Citizens' Bond Oversight Committee MINUTES OF MEETING – JULY 20, 2022

A meeting of the Santa Monica Community College District Citizens' Bond Oversight Committee (CBOC) was held on Wednesday, July 20, 2022. The meeting was conducted via Zoom Conference.

I. <u>CALL TO ORDER</u> – 12:02 p.m.

2. ROLL CALL – Members of the Citizens' Bond Oversight Committee

Elizabeth Greenwood, Chair – Present Bruce Sultan, Vice-Chair – Present

Patrick Acosta – Present

Heather Anderson – Absent

Alfred Barrett – Absent

Anne Plechner – Present

Elaine Polachek – Present

Katherine Reuter – Present

Donald Schort – Present

Joshua Elizondo – Present

CBOC Support Staff Present

Chris Bonvenuto, Vice President, Business and Administration

Don Girard, Senior Director, Government Relations/Institutional Communications

John Greenlee, Director of Facilities Finance

Yu-Ngok Lo, Assistant Director of Facilities Planning

Olinka Rodriguez, Citizens' Bond Oversight Committee Coordinator

3. APPROVAL OF MINUTES OF CBOC MEETING, April 20, 2022

Motion was made by Elaine Polachek and seconded by Bruce Sultan to approve the minutes of the Citizens' Bond Oversight Committee meeting held on April 20, 2022. *Minutes were approved*.

4. INTRODUCTION OF REAPPOINTED AND NEW MEMBERS

At its meeting on June 7, 2022, the SMCCD Board of Trustees approved the following reappointment to the Citizens' Bond Oversight Committee for a two-year term, 2022-2024:

Alfred Barrett

At its meeting on July 5, 2022, the SMCCD Board of Trustees approved the following appointment to the Citizens' Bond Oversight Committee for a one-year term, 2022-2023:

Joshua Elizondo

5. **REPORTS and DISCUSSION**

Bond Projects Website

https://www.smc.edu/administration/governance/citizens-bond-oversight-committee/index.php

A. Bond Construction Projects

• Malibu Campus: The construction crew is working on the parking area and have completed the stone paved walkway. The water feature with water cascading on both sides is being built. The exterior of the building is complete with fully enclosed glass panels. The elevator is currently being installed. The Sheriff's Department will occupy the building when the County and City issue a permit for the communication tower.

The estimated completion date is November 2022.

- The Math/Science Project: A video of the 360-degree view of the project was shown. The courtyard is being framed, the stairs on the exterior will be enclosed by glass panels and the pouring of concrete on the roof is complete. The framing, fireproofing and HVAC ductwork has started on the second & third floors. The bridge on the planetarium has been completed. The estimated completion date for this project is July 2024.
- New Art Building on Pico Boulevard and 14th received DSA approval.
 Project is currently with the State for Review.
 The estimated completion date for this project is August 2024.

B. Measure S, AA and V Budget Summaries and Bond Sales Expense Reports

The SMC Bond Capital Construction Budget Summary as of June 30, 2022 reports the following:

\$143,500,000 Measure S Budget: Measure AA Budget: \$295,000,000 Measure V Budget: \$345,000,000 Interest: \$29,858,053 Other Funding Received: \$39,898,103 Other Funding Pending: \$62,809,440 Total Budget: \$1,076,065,596 Estimate at Completion: \$1,076,065,596 Bond Funds Remaining: \$ 232,387,192

- Measure S: Total Measure S Expenditures as of June 30, 2022 were \$143,497,859; total remaining funds are \$0.
- Measure AA: Total Measure AA Expenditures as of June 30, 2022 were \$292,298,137; total remaining funds are \$2,701,863.
- Measure V: Total Measure V Expenditures as of June 30, 2022 were \$115,310,500; total remaining funds are \$229,689,500.
- The Bond Sales/Expense Report Indicates total bond amounts, bond issue dates/amounts unsold bond amount and total available as of <u>June 30, 2022</u>.

Total Bond Program: \$783,500,000
Total Bonds Issued: \$783,493,688
Total Expenses: \$551,106,496
Total Available Remaining: \$232,387,192
Total Unsold Bond: \$6,312

- C. SMC Bond Program Contractor List as of June 30, 2022
- D. Contractors List as of June 30, 2022

6. SCHEDULE OF MEETINGS, 2022-2023

Wednesdays at 12:00 p.m.

July 20, 2022 October 19, 2022 January 25, 2023 April 19, 2023

7. **ADJOURNMENT** – 12:53 p.m.

The next meeting of the Citizens' Bond Oversight Committee will be held on October 19, 2022.

Current information on all bond construction projects is available at: http://smcbondprojects.com and at http://www.smc.edu/CBOC

Santa Monica Community College District Citizens' Bond Oversight Committee MINUTES OF MEETING – OCTOBER 19, 2022

A meeting of the Santa Monica Community College District Citizens' Bond Oversight Committee (CBOC) was held on Wednesday, October 19, 2022. The meeting was conducted via Zoom Conference.

I. <u>CALL TO ORDER</u> – 12:01 p.m.

2. ROLL CALL – Members of the Citizens' Bond Oversight Committee

Elizabeth Greenwood, Chair – Present Bruce Sultan, Vice-Chair – Present Patrick Acosta – Absent Heather Anderson – Present Alfred Barrett – Present Anne Plechner – Present Elaine Polachek – Present Katherine Reuter – Present

Donald Schort – Present

Joshua Elizondo – Present

CBOC Support Staff Present

Chris Bonvenuto, Vice President, Business and Administration John Greenlee, Director of Facilities Finance Yu-Ngok Lo, Assistant Director of Facilities Planning Olinka Rodriguez, Citizens' Bond Oversight Committee Coordinator

3. APPROVAL OF MINUTES OF CBOC MEETING, July 20, 2022

Motion was made by Elaine Polachek and seconded by Bruce Sultan to approve the minutes of the Citizens' Bond Oversight Committee meeting held on July 20, 2022. *Minutes were approved*.

4. ELECTION OF CHAIR AND VICE-CHAIR, 2023-2024

Elizabeth Greenwood and Bruce Sultan were unanimously elected Chair and Vice-Chair respectively for 2023-2024.

5. <u>CITIZENS' BOND OVERSIGHT COMMITTEE ANNUAL REPORT, 2021-2022</u>

The CBOC Annual Report, 2021-2022 was unanimously approved. https://www.smc.edu/administration/governance/citizens-bond-oversight-committee/documents/Annual-Report-CBOC-2021-2022.pdf

6. REPORTS and DISCUSSION

Bond Projects Website

https://www.smc.edu/administration/governance/citizens-bond-oversight-committee/index.php

A. Bond Construction Projects

 Malibu Campus: The building has an open and industrial design concept, and it is almost complete with the façade and roof installed. The grand room will double as an emergency hub with the latest technology. The landscaping will be irrigated using Malibu's reclaimed water system. The Sheriff's Department will occupy the building when the County and City issue a permit for the communication tower.

The estimated completion date is November 2022.

- The Math/Science Project: The contractor is finishing the interior courtyard, the grand staircase, roofing system, exterior framing, and enclosure installation, on the eastside of the building. The structural steel is about 90% completed. Student Labs include: Anatomy, Archaeology, Astronomy, Geography, Geology, Geospatial, Genetics/Molecular, Organic Chemistry, Physical Anthropology, Physics, and Mathematics (computer). The estimated completion date for this project is July 2024.
- New Art Building on Pico Boulevard and 14th received DSA approval. Project is currently with the State for Review. The estimated completion date for this project is August 2024.

B. Measure S, AA and V Budget Summaries and Bond Sales Expense Reports

The SMC Bond Capital Construction Budget Summary as of September 30, 2022 reports the following:

Measure S Budget: \$0 \$295,000,000 Measure AA Budget: Measure V Budget: \$345,000,000 Interest: \$30,128,991 Other Funding Received: \$54,694,164 Other Funding Pending: \$48,013,379 Total Budget: \$1,076,336,534 Estimate at Completion: \$1,076,336,534 Bond Funds Remaining: \$220,967,113

- Measure S: Total Measure S remaining funds are \$0.
- Measure AA: Total Measure AA Expenditures as of September 30, 2022 were \$292,302,532; total remaining funds are \$2,693,297.
- Measure V: Total Measure V Expenditures as of September 30, 2022 were \$126,726,184; total remaining funds are \$218,273,816.
- The Bond Sales/Expense Report Indicates total bond amounts, bond issue dates/amounts unsold bond amount and total available as of September 30, 2022.

Total Bond Program: \$640,000,000
Total Bonds Issued: \$639,995,829
Total Expenses: \$419,028,716
Total Available Remaining: \$220,967,113
Total Unsold Bond: \$4,171

C. SMC Bond Program – Contractor List as of September 30, 2022

D. Contractors List as of September 30, 2022

7. SCHEDULE OF MEETINGS, 2022-2023

Wednesdays at 12:00 p.m.

October 19, 2022 January 25, 2023 April 19, 2023 July 19, 2023

8. **ADJOURNMENT** – 1:07 p.m.

The next meeting of the Citizens' Bond Oversight Committee will be held on Wednesday, January 25, 2023 (location to be determined).

Current information on all bond construction projects is available at: http://smcbondprojects.com and at http://smcbondprojects.com and at http://www.smc.edu/CBOC



Santa Monica Community College District Citizens' Bond Oversight Committee MINUTES OF MEETING — JANUARY 25, 2023

A meeting of the Santa Monica Community College District Citizens' Bond Oversight Committee (CBOC) was held on Wednesday, January 25, 2023. The meeting was conducted via Zoom Conference.

I. <u>CALL TO ORDER</u> – 12:02 p.m.

2. ROLL CALL – Members of the Citizens' Bond Oversight Committee

Elizabeth Greenwood, Chair – Present
Bruce Sultan, Vice-Chair – Present
Patrick Acosta – Absent
Heather Anderson – Absent
Alfred Barrett – Absent
Anne Plechner – Present
Elaine Polachek – Present
Katherine Reuter – Present
Donald Schort – Present
Joshua Elizondo – Present

CBOC Support Staff Present

Kathryn E. Jeffery, Superintendent/President
Chris Bonvenuto, Chief Director, Business Services
Don Girard, Senior Director, Government Relations/Institutional Communications
John Greenlee, Director of Facilities Finance
Olinka Rodriguez, Citizens' Bond Oversight Committee Coordinator
Charlie Yen, Director of Facilities Planning

3. APPROVAL OF MINUTES OF CBOC MEETING, OCTOBER 19, 2022

Motion was made by Katherine Reuter and seconded by Anne Plechner to approve the minutes of the Citizens' Bond Oversight Committee meeting held on October 19, 2022. *Minutes were approved*.

4. CONFLICT OF INTEREST FORM

The Committee Members completed and endorsed forms. The forms are on file.

5. INFORMATION – PASSAGE OF A NEW BOND ELECTION – MEASURE SMC

Ann La Morena Rohlin, Partner at Norton Rose Fulbright, gave a presentation on the duties/roles of the District, Superintendent/President, and members of the CBOC. Information was presented regarding General Obligation Bond Election, Proposition 39, Bond Issuance Limitations, and the Next Steps for the District regarding Measure SMC \$375 million Bond.

6. FINANCIAL AND PERFORMANCE AUDIT REPORTS 2021-2022

Alicia Herrera, Auditor with Eide Bailly, gave summary of financials and assets for each bond. The audit reports are unmodified, which is the highest opinion the auditors can give. The audit reports contain no audit findings and did not identify any deficiencies in internal control. The District expended General Obligation Bond Funds (Measure S, Measure AA and Measure V) only for specific projects approved by the voters, in accordance with Proposition 39 and outlined in Article XIIIA, Section 1(b)(3)(c) of the California Constitution.

7. REPORTS and DISCUSSION

Bond Projects Website

https://www.smc.edu/administration/governance/citizens-bond-oversight-committee/index.php

A. Bond Construction Projects

- Malibu Campus: The project is close to completion, and the Ribbon Cutting Ceremony will take place in April 2023. The estimated completion date is February 13, 2023.
- The Math/Science Project: A video was shown of the bird's eye view of the progress on the building. Photographs were shown of the cement going into the staircase, glass panels installed, connecting bridge and mechanical equipment on the roof.
 - The estimated completion date for this project is July 2024.
- Art Complex has completed State Review and the District is preparing for the bidding process. Project commenced December 2019.
 - The estimated completion date for this project is January 2025.

B. Measure S, AA and V Budget Summaries and Bond Sales Expense Reports

The SMC Bond Capital Construction Budget Summary as of December 31, 2022 reports the following:

Measure S Budget: \$143,500,000 \$295,000,000 Measure AA Budget: Measure V Budget: \$345,000,000 Interest: \$30,128,991 Other Funding Received: \$54,694,164 Other Funding Pending: \$48,013,379 Total Budget: \$1,076,336,534 Estimate at Completion: \$1,077,153,966 Bond Funds Remaining: \$ 200,817,510

- Measure AA: Total Measure AA Expenditures as of December 31, 2022 were \$291,134,183; total remaining funds are \$3,861,646.
- Measure V: Total Measure V Expenditures as of December 31, 2022 were \$148,044,134; total remaining funds are \$196,955,866.
- The Bond Sales/Expense Report Indicates total bond amounts, bond issue dates/amounts unsold bond amount and total available as of December 31, 2022.

Total Bond Program: \$640,000,000
Total Bonds Issued: \$639,995,829
Total Expenses: \$439,178,317
Total Available Remaining: \$200,817,512
Total Unsold Bond: \$4,171

C. SMC Bond Program – Contractor List as of December 31, 2022

D. Contractors List as of December 31, 2022

8. SCHEDULE OF MEETINGS, 2022-2023

Wednesdays at 12:00 p.m.
January 25, 2023
April 19, 2023
July 19, 2023
October 18, 2023

9. **ADJOURNMENT** – 1:03 p.m.

The next meeting of the Citizens' Bond Oversight Committee will be held on Wednesday, April 19, 2023 (location to be determined).

Current information on all bond construction projects is available at: http://smcbondprojects.com and at http://smcbondprojects.com and at http://www.smc.edu/CBOC

Santa Monica Community College District Citizens' Bond Oversight Committee MINUTES OF MEETING – APRIL 19, 2023

A meeting of the Santa Monica Community College District Citizens' Bond Oversight Committee (CBOC) was held on Wednesday, April 19, 2023. The meeting was conducted via Zoom Conference.

I. <u>CALL TO ORDER</u> – 12:02 p.m.

2. <u>ROLL CALL – Members of the Citizens' Bond Oversight Committee</u>

Elizabeth Greenwood, Chair – Present Bruce Sultan, Vice-Chair – Present Patrick Acosta – Absent Heather Anderson – Present Alfred Barrett – Present

Alfred Barrett – Present

Anne Plechner – Present

Elaine Polachek – Present

Katherine Reuter – Present

Donald Schort – Present

Joshua Elizondo – Absent

CBOC Support Staff Present

Chris Bonvenuto, Vice President, Business and Administration

Don Girard, Senior Director, Government Relations/Institutional Communications

Charlie Yen, Director of Facilities Planning and Construction

John Greenlee, Director of Facilities Finance

Yu-Ngok Lo, Assistant Director of Facilities Planning

Olinka Rodriguez, Citizens' Bond Oversight Committee Coordinator

3. APPROVAL OF MINUTES OF CBOC MEETING, January 25, 2023

Motion was made by Anne Plechner and seconded by Katherine Reuter to approve the minutes of the Citizens' Bond Oversight Committee meeting held on January 25, 2023. *Minutes were approved*.

4. INFORMATION – EXPIRING TERMS OF MEMBERS OF THE CITIZENS' BOND OVERSIGHT COMMITTEE

The term of the following members of the Citizens' Bond Oversight Committee are expiring effective **June 30, 2023**. They are eligible for reappointment:

- Patrick Acosta
- Heather Anderson
- Elizabeth Greenwood
- Anne Plechner

- Elaine Polachek
- Katherine Reuter
- Don Schort
- Bruce Sultan

5. **REPORTS and DISCUSSION**

Bond Projects Website

https://www.smc.edu/administration/governance/citizens-bond-oversight-committee/index.php

A. Bond Construction Projects

 The Math/Science Project: The main staircase is close to completion. The waterproofing, followed by drywall and stucco are the next steps on the 3-story building. The glass panels are being installed throughout the exterior of the building.

The estimated completion date for this project is July 2024.

New Art Building on Pico Boulevard and 14th is preparing to go for Bidding.
 Construction has not begun.

The estimated completion date for this project is December 2025.

B. Measure AA and V Budget Summaries and Bond Sales Expense Reports

- Measure AA: Total Measure AA Expenditures as of March 31, 2023 were \$291,148,510; total remaining funds are \$3,847,319.
- Measure V: Total Measure V Expenditures as of March 31, 2023 were \$156,871,938; total remaining funds are \$188,128,062.
- The Bond Sales/Expense Report as of March 31, 2023 for Measure AA and Measure V:

Total Bond Program: \$640,000,000
Total Bonds Issued: \$639,995,829
Total Expenses: \$448,020,448
Total Available Remaining: \$191,975,381
Total Unsold Bond: \$4,171

• The SMC Bond Capital Construction Budget Summary (All Bond Measures) as of March 31,2023 reports the following:

Measure U Budget:	\$160,000,000
Measure S Budget:	\$143,500,000
Measure AA Budget:	\$295,000,000
Measure V Budget:	\$345,000,000
Interest:	\$30,128,991
Other Funding Received:	\$54,694,164
Other Funding Pending:	\$48,013,379
Total Budget:	\$1,076,336,534
Estimate at Completion:	\$1,076,336,534
Bond Funds Remaining:	\$ 191,975,380

^{*}Measure U and Measure S are closed out.

C. SMC Bond Program – Contractor List as of March 31, 2023

D. Contractors List as of March 31, 2023

6. SCHEDULE OF MEETINGS, 2023-2024

Wednesdays at 12:00 p.m.

July 19, 2023 October 18, 2023 January 24, 2024 April 17, 2024

7. **ADJOURNMENT** – 12:50 p.m.

The next meeting of the Citizens' Bond Oversight Committee will be held on Wednesday, July 19, 2023.

Current information on all bond construction projects is available at: http://smcbondprojects.com and at http://www.smc.edu/CBOC

^{*}Measure AA and Measure V are the active bond measures.



SANTA MONICA COMMUNITY COLLEGE DISTRICT

Capital Outlay Program

Bond Project Report

July 2023

Prepared by SMC Facilities Planning

INTRODUCTION

The District's capital outlay program consists of larger non-maintenance projects that are generally over \$100,000, typically financed by local taxpayer approved bonds. The capital projects include new buildings, replacement buildings, renovations, property acquisition, parking, site work, landscaping, infrastructure, security, and technology.

Over the last several decades, Santa Monica and Malibu voters have approved six safety and modernization bond measures in support of the college's career and academic programs:

Proposition T	1992	\$ 23,000,000
Measure U	2002	\$160,000,000
Measure S	2004	\$135,000,000
Measure AA	2008	\$295,000,000
Measure V	2016	\$345,000,000
Measure SMC	2022	\$375,000,000

By way of background, local bonds financed the original Main Campus, built in the 1950s and 1960s. However, in subsequent years until 1992, the District depended primarily on limited state funding, so only a few large projects were built. After the 1994 Northridge Earthquake and the extensive damage to the Main Campus, the District received federal FEMA support for rebuilding which started the current era of major construction on the campus.

In addition to the local bonds listed above, there has been significant financial support from federal, state and city sources along with the District's own capital funds.

The 1998 Facilities Master plan was a major effort in guiding the modernization and development of the Main Campus after the Northridge earthquake. Additional facility assessments were conducted in 2001, 2002, and 2003. In 2007, a master plan was added for the development of the Bundy Campus. In 2010, an update of the Facilities Master Plan was completed to address other safety and modernization improvements on the Main Campus and to incorporate the satellite campuses.

A new Facilities Master Plan is currently underway and will be completed in 2023-24 to guide the campus development using the Measure V funds.

Highlights of the completed projects include the purchase of the Bundy Campus and Emeritus College, and the construction of the Theatre Arts, Broad Stage, HSS Building, Campus Quad, Information Technology building, Health-PE-Fitness-Dance-Central Plant building, Center for Media and Design, Early Childhood Lab School, Student Services building, and the Malibu Campus.

Construction Projects started in 2022-2023:

Art Building Replacement

Projects completed in 2022-2023:

Malibu Campus - Phase 2

Projects expected to start construction in 2023-2024:

Malibu Campus - Phase 3 Gender Neutral Bathrooms

Projects expected to be completed in 2023-2024:

Main Campus Facilities Master Plan

BOND PROGRAM OVERVIEW

Purchase of Bundy Site U \$30,280,878 Completed 2002 Emeritus College U, SMC Foundation \$749,208 Completed 2003 Purchase of 1738 Pearl Street U \$749,208 Completed 2003 Library Renovation & Expansion T, State, FEMA \$23,600,000 Completed 2004 Mary Renovation of Theatre Arts U \$1,458,690 Completed 2004 Bundy Campus West Building U \$23,291,387 Completed 2005 Malibu Storm Water Infrastructure P-I S \$2,500,000 Completed 2005 Music Complex - Performing Arts U \$4,623,547 Completed 2006 Music Complex - Performing Arts U, State, FEMA, City \$29,240,945 Completed 2007 Malibu Storm Water Infrastructure P-II S \$4,623,547 Completed 2006 Mailbu Storm Water Infrastructure P-II S \$2,500,000 Completed 2007 Malibu Storm Water Infrastructure P-II S \$40,690,201 Completed 2008 Main Campus Quad U \$11,388,463 Completed 2008 Main Campus Quad U \$1,388,463 C	Project	Funding Source	Total Cost	Status 6/30/19
Purchase of 1738 Pearl Street U \$749,208 Completed 2003 Library Renovation & Expansion T, State, FEMA \$23,600,000 Completed 2004 PE/Dance/Athletics Office Relocation U \$2,797,033 Completed 2004 Math Complex U \$1,458,690 Completed 2004 Bundy Campus West Building U \$32,391,387 Completed 2005 Malibu Storm Water Infrastructure P-I S \$2,500,000 Completed 2005 Music Complex - Performing Arts U \$19,544,314 Completed 2006 MSNorth/South U, State, FEMA, City \$29,240,945 Completed 2006/7 Shuttle Parking Acquisition & Constr. U \$18,969,509 Completed 2007 Malibu Storm Water Infrastructure P-II S \$2,500,000 Completed 2008 Broad Stage - Performing Arts S, SMC Foundation \$40,690,201 Completed 2008 Athletic Fields - John Adams S \$2,969,807 Completed 2008 Main Campus Quad U \$11,388,463 Completed 2009 Athletic Fields - Corsair Field S \$4,440,065 Co	Purchase of Bundy Site	U	\$30,280,878	Completed 2002
Library Renovation & Expansion T, State, FEMA \$23,600,000 Completed 2003 PE/Dance/Athletics Office Relocation U \$2,797,033 Completed 2004 Math Complex U \$1,458,690 Completed 2005 Bundy Campus West Building U \$23,291,387 Completed 2005 Malibu Storm Water Infrastructure P-I S \$2,500,000 Completed 2006 Music Complex - Performing Arts U \$4,623,547 Completed 2006 HSS North/South U, State, FEMA, City \$29,240,945 Completed 2007 Shuttle Parking Acquisition & Constr. U \$18,969,509 Completed 2007 Malibu Storm Water Infrastructure P-II S \$2,500,000 Completed 2008 Broad Stage - Performing Arts S, SMC Foundation \$40,690,201 Completed 2008 Broad Stage - Performing Arts S, SMC Foundation \$40,690,201 Completed 2008 Broad Stage - Performing Arts S, SMC Foundation \$40,690,201 Completed 2008 Broad Stage - Performing Arts S, SMC Foundation \$40,690,201 Completed 2008 Bundy New Driveway & Signal	Emeritus College	U, SMC Foundation	\$9,603,782	Completed 2003
PE/Dance/Athletics Office Relocation U \$2,797,033 Completed 2004 Math Complex U \$1,458,690 Completed 2005 Bundy Campus West Building U \$23,291,387 Completed 2005 Malibu Storm Water Infrastructure P-II S \$2,500,000 Completed 2005 Renovation of Theatre Arts U \$19,544,314 Completed 2006 Music Complex - Performing Arts U, State, FEMA, City \$29,240,945 Completed 2006 Shuttle Parking Acquisition & Constr. U, State, FEMA, City \$29,240,945 Completed 2007 Malibu Storm Water Infrastructure P-II S \$2,500,000 Completed 2007 Malibu Storm Water Infrastructure P-II S \$2,500,000 Completed 2008 Broad Stage - Performing Arts S \$2,500,000 Completed 2008 Athletic Fields - John Adams S \$2,969,807 Completed 2008 Bundy New Driveway & Signal S \$3,305,841 Completed 2008 Bundy New Driveway & Signal S \$4,400,065 Completed 2009 Pico Phase I - Lot 6 & Structures S \$4,400,05<	Purchase of 1738 Pearl Street	U	\$749,208	Completed 2003
Math Complex U \$1,458,690 Completed 2004 Bundy Campus West Building U \$23,291,387 Completed 2005 Malibu Storm Water Infrastructure P-I S \$2,500,000 Completed 2006 Renovation of Theatre Arts U \$15,544,314 Completed 2006 Music Complex - Performing Arts U \$4,623,547 Completed 2007 HSS North/South U, State, FEMA, City \$29,240,945 Completed 2006/7 Shuttle Parking Acquisition & Constr. U \$18,969,509 Completed 2008 Broad Stage - Performing Arts S, SMC Foundation \$40,690,201 Completed 2008 Athletic Fields - John Adams S \$2,500,000 Completed 2008 Main Campus Quad U \$11,388,463 Completed 2008 Bundy New Driveway & Signal S \$3,825,841 Completed 2009 Pico Phase I - Lot 6 & Structures S \$1,018,009 Completed 2009 Pico Phase I - Lot 6 & Structures S \$1,018,009 Completed 2009 Infrastructure & Safety Phase I U \$4,009,228 Completed 2010 </td <td>Library Renovation & Expansion</td> <td>T, State, FEMA</td> <td>\$23,600,000</td> <td>Completed 2003</td>	Library Renovation & Expansion	T, State, FEMA	\$23,600,000	Completed 2003
Bundy Campus West Building U \$23,291,387 Completed 2005 Malibu Storm Water Infrastructre P-I S \$2,500,000 Completed 2005 Renovation of Theatre Arts U \$19,544,314 Completed 2006 Music Complex - Performing Arts U, State, FEMA, City \$29,240,945 Completed 2006/7 Shuttle Parking Acquisition & Constr. U \$18,969,509 Completed 2008 Malibu Storm Water Infrastructure P-II S \$2,590,000 Completed 2008 Broad Stage - Performing Arts S, SMC Foundation \$40,690,201 Completed 2008 Main Campus Quad U \$11,388,463 Completed 2008 Main Campus Quad U \$13,382,5841 Completed 2009 Micro Fields - Corsair Field S \$3,440,065 Completed 2009 Pico Phase I - Lot 6 & Structures S \$1,018,009 Completed 2009 Picro Phase I - Lot 6 & Structures AA \$4,003,084 Completed 2010 Purchase of 1510 Pico Blvd. AA \$4,003,084 Completed 2010 Purchase of 1510 Pico Blvd. AA \$3,162,188 <t< td=""><td>PE/Dance/Athletics Office Relocation</td><td>U</td><td>\$2,797,033</td><td>Completed 2004</td></t<>	PE/Dance/Athletics Office Relocation	U	\$2,797,033	Completed 2004
Malibu Storm Water Infrastructure P-I S \$2,500,000 Completed 2005 Renovation of Theatre Arts U \$19,544,314 Completed 2006 Music Complex - Performing Arts U \$4,623,547 Completed 2007 HSS North/South U, State, FEMA, City \$29,240,945 Completed 2006/7 Shuttle Parking Acquisition & Constr. U \$18,969,509 Completed 2008 Broad Stage - Performing Arts S, SMC Foundation \$40,690,201 Completed 2008 Athletic Fields - John Adams S \$2,969,807 Completed 2008 Main Campus Quad U \$11,388,463 Completed 2008 Bundy New Driveway & Signal S \$3,825,841 Completed 2009 Athletic Fields - Corsair Field S \$4,440,065 Completed 2009 Pico Phase I - Lof & & Structures S \$1,018,009 Completed 2009 Infrastructure & Safety Phase I U \$4,003,084 Completed 2010 Purchase of 1516 Pico Blvd. AA \$1,748,667 Completed 2011 Purchase of 1510 Pico Blvd. AA \$9,029,287 Completed 2	Math Complex	U	\$1,458,690	Completed 2004
Renovation of Theatre Arts U \$19,544,314 Completed 2006 Music Complex - Performing Arts U \$4,623,547 Completed 2007 HSS North/South U, State, FEMA, City \$29,240,945 Completed 2006/7 Shuttle Parking Acquisition & Constr. U \$18,969,509 Completed 2008 Malibu Storm Water Infrastructure P-III S \$2,500,000 Completed 2008 Broad Stage - Performing Arts S, SMC Foundation \$40,690,201 Completed 2008 Main Campus Quad U \$11,388,463 Completed 2008 Bundy New Driveway & Signal S \$3,825,841 Completed 2009 Pico Phase I - Lot 6 & Structures S \$4,440,665 Completed 2009 Infrastructure & Safety Phase I U \$4,003,084 Completed 2009 Infrastructure & Safety Phase I U \$4,003,084 Completed 2010 Purchase of 1516 Pico Blvd. AA \$1,748,667 Completed 2010 Purchase of 1510 Pico Blvd. AA \$9,029,287 Completed 2011 Bundy/Airport Classroom Relocations AA \$1,448,275 C	Bundy Campus West Building	U	\$23,291,387	Completed 2005
Music Complex - Performing ArtsU\$4,623,547Completed 2007HSS North/SouthU, State, FEMA, City\$29,240,945Completed 2006/7Shuttle Parking Acquisition & Constr.U\$18,969,509Completed 2007Malibu Storm Water Infrastructure P-IIS\$2,500,000Completed 2008Broad Stage - Performing ArtsS, SMC Foundation\$40,690,201Completed 2008Athletic Fields - John AdamsS\$2,969,807Completed 2008Main Campus QuadU\$11,388,463Completed 2009Bundy New Driveway & SignalS\$3,825,841Completed 2009Athletic Fields - Corsair FieldS\$4,440,065Completed 2009Pico Phase I - Lot 6 & StructuresS\$1,018,009Completed 2009Picro Phase I - Lot 6 & StructuresS\$1,018,009Completed 2010Purchase of 1516 Pico Blvd.AA\$1,748,667Completed 2010Purchase of 1510 Pico Blvd.AA\$4,009,228Completed 2011Purchase of 919 Santa Monica Blvd.AA\$4,009,228Completed 2011Bundy/Airport Classroom RelocationsAA\$3,162,183Completed 2012Library Village Relocation & Bike ParkAA\$3,162,183Completed 2013Bundy/Airport ParkingAA\$2,035,375Completed 2013Purchase of 2019 14th StreetAA\$5,013,226Completed 2013Central Plant Loop ConnectionsAA\$10,767,251Completed 2017Pertase of 1530 Pico Blvd.AA\$10,767,251Completed 2018<	Malibu Storm Water Infrastructure P-I	S	\$2,500,000	Completed 2005
HSS North/South U, State, FEMA, City \$29,240,945 Completed 2006/7 Shuttle Parking Acquisition & Constr. U \$18,969,509 Completed 2007 Malibu Storm Water Infrastructure P-II S \$2,500,000 Completed 2008 Broad Stage - Performing Arts S, SMC Foundation \$40,690,201 Completed 2008 Athletic Fields - John Adams S \$2,969,807 Completed 2008 Main Campus Quad U \$11,388,463 Completed 2008 Bundy New Driveway & Signal S \$3,825,841 Completed 2009 Pico Phase I - Lot 6 & Structures S \$1,018,009 Completed 2009 Infrastructure & Safety Phase I U \$4,003,084 Completed 2010 Purchase of 1516 Pico Blvd. AA \$1,748,667 Completed 2010 Purchase of 1510 Pico Blvd. AA \$4,009,228 Completed 2011 Purchase of 1510 Pico Blvd. AA \$3,162,183 Completed 2011 Bundy/Airport Classroom Relocations AA \$3,162,183 Completed 2011 Bundy/Airport Parking AA \$2,035,375 Completed 201	Renovation of Theatre Arts	U	\$19,544,314	Completed 2006
Shuttle Parking Acquisition & Constr.U\$18,969,509Completed 2007Malibu Storm Water Infrastructure P-IIS\$2,500,000Completed 2008Broad Stage - Performing ArtsS, SMC Foundation\$40,690,201Completed 2008Athletic Fields - John AdamsS\$2,969,807Completed 2008Main Campus QuadU\$11,388,463Completed 2009Bundy New Driveway & SignalS\$3,825,841Completed 2009Athletic Fields - Corsair FieldS\$4,440,065Completed 2009Pico Phase I - Lot 6 & StructuresS\$1,018,009Completed 2009Infrastructure & Safety Phase IU\$4,003,084Completed 2010Purchase of 1516 Pico Blvd.AA\$1,748,667Completed 2010Purchase of 1510 Pico Blvd.AA\$4,009,228Completed 2011Purchase of 919 Santa Monica Blvd.AA\$9,029,287Completed 2011Bundy/Airport Classroom RelocationsAA\$3,162,183Completed 2012Library Village Relocation & Bike ParkAA\$1,448,275Completed 2013Bundy/Airport ParkingAA\$2,035,375Completed 2013Information TechnologyAA\$13,160,569Completed 2017Purchase of 2019 14th StreetAA\$10,767,251Completed 2017Central Plant Loop ConnectionsAA\$10,767,251Completed 2018Security and Fire Alarm UpgradeAA\$11,520,704Completed 2018Health, PE, Fitness, Dance, Cent. Plant\$,AA\$130,224,164Completed 2018 <td>Music Complex - Performing Arts</td> <td>U</td> <td>\$4,623,547</td> <td>Completed 2007</td>	Music Complex - Performing Arts	U	\$4,623,547	Completed 2007
Malibu Storm Water Infrastructure P-IIIS\$2,500,000Completed 2008Broad Stage - Performing Arts\$, SMC Foundation\$40,690,201Completed 2008Athletic Fields - John Adams\$\$2,969,807Completed 2008Main Campus QuadU\$11,388,463Completed 2009Bundy New Driveway & Signal\$\$3,3825,841Completed 2009Athletic Fields - Corsair Field\$\$4,440,065Completed 2009Pico Phase I - Lot 6 & Structures\$\$4,003,084Completed 2009Pior Phase I - Lot 6 & Structures\$\$4,003,084Completed 2010Purchase of 1516 Pico Blvd.AA\$1,748,667Completed 2011Purchase of 1510 Pico Blvd.AA\$4,009,228Completed 2011Purchase of 919 Santa Monica Blvd.AA\$9,029,287Completed 2011Bundy/Airport Classroom RelocationsAA\$3,162,183Completed 2011Bundy/Airport ParkingAA\$1,448,275Completed 2013Information TechnologyAA\$2,035,375Completed 2013Purchase of 2019 14th StreetAA\$5,013,226Completed 2017Central Plant Loop ConnectionsAA\$10,767,251Completed 2017East Wing - Performing Arts CenterAA\$3,016,852Completed 2017Purchase of 1530 Pico Blvd.AA\$4,821,600Completed 2018Security and Fire Alarm UpgradeAA\$11,520,794Completed 2018Health, PE, Fitness, Dance, Cent. Plant\$, AA\$13,0224,164Completed 2018C	HSS North/South	U, State, FEMA, City	\$29,240,945	Completed 2006/7
Broad Stage - Performing ArtsS, SMC Foundation\$40,690,201Completed 2008Athletic Fields - John AdamsS\$2,969,807Completed 2008Main Campus QuadU\$11,388,463Completed 2008Bundy New Driveway & SignalS\$3,825,841Completed 2009Athletic Fields - Corsair FieldS\$4,440,065Completed 2009Pico Phase I - Lot 6 & StructuresS\$1,018,009Completed 2009Infrastructure & Safety Phase IU\$4,003,084Completed 2010Purchase of 1516 Pico Blvd.AA\$1,748,667Completed 2010Purchase of 919 Santa Monica Blvd.AA\$4,009,228Completed 2011Purchase of 919 Santa Monica Blvd.AA\$9,029,287Completed 2011Bundy/Airport Classroom RelocationsAA\$3,162,183Completed 2012Library Village Relocation & Bike ParkAA\$1,448,275Completed 2013Bundy/Airport ParkingAA\$2,035,375Completed 2013Information TechnologyAA\$23,160,569Completed 2013Purchase of 2019 14th StreetAA\$5,017,67251Completed 2017Central Plant Loop ConnectionsAA\$10,767,251Completed 2017East Wing - Performing Arts CenterAA\$4,821,600Completed 2018Security and Fire Alarm UpgradeAA\$4,821,600Completed 2018Health, PE, Fitness, Dance, Cent. PlantS, AA\$56,240,452Completed 2018Center for Media & DesignAA, KCRW Foundation\$131,149,713Completed 2	Shuttle Parking Acquisition & Constr.	U	\$18,969,509	Completed 2007
Athletic Fields - John AdamsS\$2,969,807Completed 2008Main Campus QuadU\$11,388,463Completed 2008Bundy New Driveway & SignalS\$3,825,841Completed 2009Athletic Fields - Corsair FieldS\$4,440,065Completed 2009Pico Phase I - Lot 6 & StructuresS\$1,018,009Completed 2009Infrastructure & Safety Phase IU\$4,003,084Completed 2010Purchase of 1516 Pico Blvd.AA\$1,748,667Completed 2010Purchase of 919 Santa Monica Blvd.AA\$4,009,228Completed 2011Purchase of 919 Santa Monica Blvd.AA\$9,029,287Completed 2011Purchase of 919 Santa Monica Blvd.AA\$9,029,287Completed 2011Bundy/Airport Classroom RelocationsAA\$3,162,183Completed 2011Library Village Relocation & Bike ParkAA\$1,448,275Completed 2013Bundy/Airport ParkingAA\$2,035,375Completed 2013Information TechnologyAA\$5,013,226Completed 2013Purchase of 2019 14th StreetAA\$5,013,226Completed 2017Central Plant Loop ConnectionsAA\$10,767,251Completed 2017East Wing - Performing Arts CenterAA\$30,161,852Completed 2017Purchase of 1530 Pico Blvd.AA\$4,821,600Completed 2018Security and Fire Alarm UpgradeAA\$131,149,713Completed 2018Health, PE, Fitness, Dance, Cent. Plant\$,AA\$56,240,452Completed 2018Center f	Malibu Storm Water Infrastructure P-II	S	\$2,500,000	Completed 2008
Main Campus QuadU\$11,388,463Completed 2008Bundy New Driveway & SignalS\$3,825,841Completed 2009Athletic Fields - Corsair FieldS\$4,440,665Completed 2009Pico Phase I - Lot 6 & StructuresS\$1,018,009Completed 2009Infrastructure & Safety Phase IU\$4,003,084Completed 2010Purchase of 1516 Pico Blvd.AA\$1,748,667Completed 2010Purchase of 1510 Pico Blvd.AA\$4,009,228Completed 2011Purchase of 919 Santa Monica Blvd.AA\$9,029,287Completed 2011Bundy/Airport Classroom RelocationsAA\$3,162,183Completed 2012Bundy/Airport ParkingAA\$1,448,275Completed 2013Bundy/Airport ParkingAA\$2,035,375Completed 2013Purchase of 2019 14th StreetAA\$23,160,569Completed 2015Purchase of 2019 14th StreetAA\$10,767,251Completed 2017Central Plant Loop ConnectionsAA\$10,767,251Completed 2017East Wing - Performing Arts CenterAA\$30,161,852Completed 2017Purchase of 1530 Pico Blvd.AA\$11,520,794Completed 2018Security and Fire Alarm UpgradeAA\$11,520,794Completed 2018Health, PE, Fitness, Dance, Cent. Plant\$,AA\$13,149,713Completed 2018Student ServicesU, S, AA, V\$130,224,164Completed 2019Classroom RelocationV\$6,900,000Completed 2019Classroom RelocationV	Broad Stage - Performing Arts	S, SMC Foundation	\$40,690,201	Completed 2008
Bundy New Driveway & SignalS\$3,825,841Completed 2009Athletic Fields - Corsair FieldS\$4,440,065Completed 2009Pico Phase I - Lot 6 & StructuresS\$1,018,009Completed 2009Infrastructure & Safety Phase IU\$4,003,084Completed 2010Purchase of 1516 Pico Blvd.AA\$1,748,667Completed 2010Purchase of 1510 Pico Blvd.AA\$4,009,228Completed 2011Purchase of 919 Santa Monica Blvd.AA\$9,029,287Completed 2011Bundy/Airport Classroom RelocationsAA\$9,029,287Completed 2011Library Village Relocation & Bike ParkAA\$3,162,183Completed 2012Library Village Relocation & Bike ParkAA\$1,448,275Completed 2013Bundy/Airport ParkingAA\$2,035,375Completed 2013Purchase of 2019 14th StreetAA\$5,013,226Completed 2015Purchase of 2019 14th StreetAA\$5,013,226Completed 2017Central Plant Loop ConnectionsAA\$10,767,251Completed 2017East Wing - Performing Arts CenterAA\$30,161,852Completed 2017Purchase of 1530 Pico Blvd.AA\$4,821,600Completed 2018Security and Fire Alarm UpgradeAA\$11,520,794Completed 2018Health, PE, Fitness, Dance, Cent. Plant\$, AA\$56,240,452Completed 2018Center for Media & DesignAA, KCRW Foundation\$131,149,713Completed 2020Classroom RelocationV\$6,900,000Completed 2020 <td>Athletic Fields - John Adams</td> <td>S</td> <td>\$2,969,807</td> <td>Completed 2008</td>	Athletic Fields - John Adams	S	\$2,969,807	Completed 2008
Athletic Fields - Corsair Field S \$4,440,065 Completed 2009 Pico Phase I - Lot 6 & Structures S \$1,018,009 Completed 2009 Infrastructure & Safety Phase I U \$4,003,084 Completed 2010 Purchase of 1516 Pico Blvd. AA \$1,748,667 Completed 2010 Purchase of 1510 Pico Blvd. AA \$4,009,228 Completed 2011 Purchase of 919 Santa Monica Blvd. AA \$9,029,287 Completed 2011 Purchase of 919 Santa Monica Blvd. AA \$9,029,287 Completed 2011 Purchase of 919 Santa Monica Blvd. AA \$9,029,287 Completed 2011 Bundy/Airport Classroom Relocations AA \$3,162,183 Completed 2012 Library Village Relocation & Bike Park AA \$3,162,183 Completed 2013 Bundy/Airport Parking AA \$2,035,375 Completed 2013 Information Technology AA \$23,160,569 Completed 2013 Information Technology AA \$5,013,226 Completed 2017 Central Plant Loop Connections AA \$10,767,251 Completed 2017 East Wing - Performing Arts Center AA \$30,161,852 Completed 2017 Purchase of 1530 Pico Blvd. AA \$4,821,600 Completed 2018 Security and Fire Alarm Upgrade AA \$11,520,794 Completed 2018 Security and Fire Alarm Upgrade AA \$56,240,452 Completed 2018 Center for Media & Design AA, KCRW Foundation \$131,149,713 Completed 2018 Center for Media & Design AA, KCRW Foundation \$131,149,713 Completed 2018 Student Services U, S, AA, V \$130,224,164 Completed 2018 Classroom Relocation V \$6,900,000 Completed 2018 Classroom Relocation V \$6,900,000 Completed 2020 Child Development Center S, V, City of SM \$30,925,693 Completed 2021 HVAC Upgrade V \$10,777,654 Completed 2021 Malibu Campus (Phase 1 and 2) S, V \$61,985,779 Final Closeout Under Construction Art Building Replacement V, State \$63,433,040 Under Construction Parking Structure 3 Imp Project V \$1,500,000 In Review Gender Neutral Bathrooms V \$3,500,000 In Review	Main Campus Quad	U	\$11,388,463	Completed 2008
Pico Phase I - Lot 6 & Structures S \$1,018,009 Infrastructure & Safety Phase I U \$4,003,084 Completed 2010 Purchase of 1516 Pico Blvd. AA \$1,748,667 Completed 2010 Purchase of 1510 Pico Blvd. AA \$4,009,228 Completed 2011 Purchase of 919 Santa Monica Blvd. AA \$9,029,287 Completed 2011 Bundy/Airport Classroom Relocations AA \$3,162,183 Completed 2012 Library Village Relocation & Bike Park AA \$1,448,275 Completed 2013 Bundy/Airport Parking AA \$2,035,375 Completed 2013 Information Technology AA \$23,160,569 Completed 2015 Purchase of 2019 14th Street AA \$2,035,375 Completed 2017 Central Plant Loop Connections AA \$10,767,251 Completed 2017 Purchase of 1530 Pico Blvd. AA \$30,161,852 Completed 2017 Purchase of 1530 Pico Blvd. AA \$4,821,600 Completed 2018 Beautity and Fire Alarm Upgrade AA \$11,520,794 Completed 2018 Center for Media & Design AA, KCRW Foundation Student Services U, S, AA, V \$130,224,164 Completed 2018 Classroom Relocation V \$6,900,000 Completed 2019 Classroom Relocation V \$6,900,000 Completed 2019 Classroom Relocation V \$6,900,000 Completed 2020 Child Development Center S, V, City of SM \$30,925,693 Completed 2021 HVAC Upgrade V \$10,777,654 Completed 2022 Malibu Campus (Phase 1 and 2) Nath and Science AA, V, State \$124,958,336 Under Construction Parking Structure 3 Imp Project V \$1,500,000 In Review Gender Neutral Bathrooms	Bundy New Driveway & Signal	S	\$3,825,841	Completed 2009
Infrastructure & Safety Phase I U \$4,003,084 Completed 2010 Purchase of 1516 Pico Blvd. AA \$1,748,667 Completed 2010 Purchase of 1510 Pico Blvd. AA \$4,009,228 Completed 2011 Purchase of 919 Santa Monica Blvd. AA \$9,029,287 Completed 2011 Bundy/Airport Classroom Relocations AA \$3,162,183 Completed 2012 Library Village Relocation & Bike Park AA \$1,448,275 Completed 2013 Bundy/Airport Parking AA \$2,035,375 Completed 2013 Information Technology AA \$2,035,375 Completed 2013 Information Technology AA \$2,035,375 Completed 2015 Purchase of 2019 14th Street AA \$5,013,226 Completed 2017 Central Plant Loop Connections AA \$10,767,251 Completed 2017 East Wing - Performing Arts Center AA \$30,161,852 Completed 2017 Purchase of 1530 Pico Blvd. AA \$4,821,600 Completed 2017 Purchase of 1530 Pico Blvd. AA \$4,821,600 Completed 2018 Security and Fire Alarm Upgrade AA \$11,520,794 Completed 2018 Center for Media & Design AA, KCRW Foundation \$131,149,713 Completed 2018 Center for Media & Design AA, KCRW Foundation \$131,149,713 Completed 2018 Student Services U, S, AA, V \$130,224,164 Completed 2019 Classroom Relocation V \$6,900,000 Completed 2020 Child Development Center S, V, City of SM \$30,925,693 Completed 2021 HVAC Upgrade AA, V, State \$63,433,040 Under Construction Art Building Replacement V, State \$63,433,040 Under Construction Parking Structure 3 Imp Project V \$1,500,000 In Review	Athletic Fields - Corsair Field	S	\$4,440,065	Completed 2009
Purchase of 1516 Pico Blvd.AA\$1,748,667Completed 2010Purchase of 1510 Pico Blvd.AA\$4,009,228Completed 2011Purchase of 919 Santa Monica Blvd.AA\$9,029,287Completed 2011Bundy/Airport Classroom RelocationsAA\$3,162,183Completed 2012Library Village Relocation & Bike ParkAA\$1,448,275Completed 2013Bundy/Airport ParkingAA\$2,035,375Completed 2013Information TechnologyAA\$23,160,569Completed 2015Purchase of 2019 14th StreetAA\$5,013,226Completed 2017Central Plant Loop ConnectionsAA\$10,767,251Completed 2017East Wing - Performing Arts CenterAA\$30,161,852Completed 2017Purchase of 1530 Pico Blvd.AA\$4,821,600Completed 2018Security and Fire Alarm UpgradeAA\$11,520,794Completed 2018Health, PE, Fitness, Dance, Cent. Plant\$, AA\$56,240,452Completed 2018Center for Media & DesignAA, KCRW Foundation\$131,149,713Completed 2018Student ServicesU, S, AA, V\$130,224,164Completed 2020Child Development CenterS, V, City of SM\$30,925,693Completed 2021HVAC UpgradeV\$6,900,000Completed 2021Math and ScienceAA, V, State\$124,958,336Under ConstructionArt Building ReplacementV, State\$63,433,040Under ConstructionParking Structure 3 Imp ProjectV\$1,500,000In Review	Pico Phase I - Lot 6 & Structures	S	\$1,018,009	Completed 2009
Purchase of 1510 Pico Blvd.AA\$4,009,228Completed 2011Purchase of 919 Santa Monica Blvd.AA\$9,029,287Completed 2011Bundy/Airport Classroom RelocationsAA\$3,162,183Completed 2012Library Village Relocation & Bike ParkAA\$1,448,275Completed 2013Bundy/Airport ParkingAA\$2,035,375Completed 2013Information TechnologyAA\$23,160,569Completed 2015Purchase of 2019 14th StreetAA\$5,013,226Completed 2017Central Plant Loop ConnectionsAA\$10,767,251Completed 2017East Wing - Performing Arts CenterAA\$30,161,852Completed 2017Purchase of 1530 Pico Blvd.AA\$4,821,600Completed 2018Security and Fire Alarm UpgradeAA\$11,520,794Completed 2018Health, PE, Fitness, Dance, Cent. Plant\$, AA\$56,240,452Completed 2018Center for Media & DesignAA, KCRW Foundation\$131,149,713Completed 2018Student ServicesU, S, AA, V\$130,224,164Completed 2019Classroom RelocationV\$6,900,000Completed 2020Child Development CenterS, V, City of SM\$30,925,693Completed 2021HVAC UpgradeV\$10,777,654Completed 2022Malibu Campus (Phase 1 and 2)S, V\$61,985,779Final CloseoutMath and ScienceAA, V, State\$124,958,336Under ConstructionArt Building ReplacementV, State\$63,433,040Under Construction	Infrastructure & Safety Phase I	U	\$4,003,084	Completed 2010
Purchase of 919 Santa Monica Blvd.AA\$9,029,287Completed 2011Bundy/Airport Classroom RelocationsAA\$3,162,183Completed 2012Library Village Relocation & Bike ParkAA\$1,448,275Completed 2013Bundy/Airport ParkingAA\$2,035,375Completed 2013Information TechnologyAA\$23,160,569Completed 2015Purchase of 2019 14th StreetAA\$5,013,226Completed 2017Central Plant Loop ConnectionsAA\$10,767,251Completed 2017East Wing - Performing Arts CenterAA\$30,161,852Completed 2017Purchase of 1530 Pico Blvd.AA\$4,821,600Completed 2018Security and Fire Alarm UpgradeAA\$11,520,794Completed 2018Health, PE, Fitness, Dance, Cent. Plant\$, AA\$56,240,452Completed 2018Center for Media & DesignAA, KCRW Foundation\$131,149,713Completed 2018Student ServicesU, \$, AA, V\$130,224,164Completed 2019Classroom RelocationV\$6,900,000Completed 2020Child Development Center\$, V, City of SM\$30,925,693Completed 2021HVAC UpgradeV\$10,777,654Completed 2022Malibu Campus (Phase 1 and 2)\$, V\$61,985,779Final CloseoutMath and ScienceAA, V, State\$124,958,336Under ConstructionArt Building ReplacementV, State\$63,433,040Under ConstructionParking Structure 3 Imp ProjectV\$1,500,000In Review <t< td=""><td>Purchase of 1516 Pico Blvd.</td><td>AA</td><td>\$1,748,667</td><td>Completed 2010</td></t<>	Purchase of 1516 Pico Blvd.	AA	\$1,748,667	Completed 2010
Bundy/Airport Classroom RelocationsAA\$3,162,183Completed 2012Library Village Relocation & Bike ParkAA\$1,448,275Completed 2013Bundy/Airport ParkingAA\$2,035,375Completed 2013Information TechnologyAA\$23,160,569Completed 2015Purchase of 2019 14th StreetAA\$5,013,226Completed 2017Central Plant Loop ConnectionsAA\$10,767,251Completed 2017East Wing - Performing Arts CenterAA\$30,161,852Completed 2017Purchase of 1530 Pico Blvd.AA\$4,821,600Completed 2018Security and Fire Alarm UpgradeAA\$11,520,794Completed 2018Health, PE, Fitness, Dance, Cent. Plant\$, AA\$56,240,452Completed 2018Center for Media & DesignAA, KCRW Foundation\$131,149,713Completed 2018Student ServicesU, \$, AA, V\$130,224,164Completed 2019Classroom RelocationV\$6,900,000Completed 2020Child Development Center\$, V, City of SM\$30,925,693Completed 2021HVAC UpgradeV\$10,777,654Completed 2022Malibu Campus (Phase 1 and 2)\$, V\$61,985,779Final CloseoutMath and ScienceAA, V, State\$124,958,336Under ConstructionArt Building ReplacementV, State\$63,433,040Under ConstructionParking Structure 3 Imp ProjectV\$1,500,000In ReviewGender Neutral BathroomsV\$3,500,000In Review	Purchase of 1510 Pico Blvd.	AA	\$4,009,228	Completed 2011
Library Village Relocation & Bike ParkAA\$1,448,275Completed 2013Bundy/Airport ParkingAA\$2,035,375Completed 2013Information TechnologyAA\$23,160,569Completed 2015Purchase of 2019 14th StreetAA\$5,013,226Completed 2017Central Plant Loop ConnectionsAA\$10,767,251Completed 2017East Wing - Performing Arts CenterAA\$30,161,852Completed 2017Purchase of 1530 Pico Blvd.AA\$4,821,600Completed 2018Security and Fire Alarm UpgradeAA\$11,520,794Completed 2018Health, PE, Fitness, Dance, Cent. Plant\$, AA\$56,240,452Completed 2018Center for Media & DesignAA, KCRW Foundation\$131,149,713Completed 2018Student ServicesU, S, AA, V\$130,224,164Completed 2019Classroom RelocationV\$6,900,000Completed 2020Child Development CenterS, V, City of SM\$30,925,693Completed 2021HVAC UpgradeV\$10,777,654Completed 2022Malibu Campus (Phase 1 and 2)S, V\$61,985,779Final CloseoutMath and ScienceAA, V, State\$124,958,336Under ConstructionArt Building ReplacementV, State\$63,433,040Under ConstructionParking Structure 3 Imp ProjectV\$1,500,000In ReviewGender Neutral BathroomsV\$3,500,000In Review	Purchase of 919 Santa Monica Blvd.	AA	\$9,029,287	Completed 2011
Bundy/Airport ParkingAA\$2,035,375Completed 2013Information TechnologyAA\$23,160,569Completed 2015Purchase of 2019 14th StreetAA\$5,013,226Completed 2017Central Plant Loop ConnectionsAA\$10,767,251Completed 2017East Wing - Performing Arts CenterAA\$30,161,852Completed 2017Purchase of 1530 Pico Blvd.AA\$4,821,600Completed 2018Security and Fire Alarm UpgradeAA\$11,520,794Completed 2018Health, PE, Fitness, Dance, Cent. PlantS, AA\$56,240,452Completed 2018Center for Media & DesignAA, KCRW Foundation\$131,149,713Completed 2018Student ServicesU, S, AA, V\$130,224,164Completed 2019Classroom RelocationV\$6,900,000Completed 2020Child Development CenterS, V, City of SM\$30,925,693Completed 2021HVAC UpgradeV\$10,777,654Completed 2022Malibu Campus (Phase 1 and 2)S, V\$61,985,779Final CloseoutMath and ScienceAA, V, State\$124,958,336Under ConstructionArt Building ReplacementV, State\$63,433,040Under ConstructionParking Structure 3 Imp ProjectV\$1,500,000In ReviewGender Neutral BathroomsV\$3,500,000In Review	Bundy/Airport Classroom Relocations	AA	\$3,162,183	Completed 2012
Information Technology AA \$23,160,569 Completed 2015 Purchase of 2019 14th Street AA \$5,013,226 Completed 2017 Central Plant Loop Connections AA \$10,767,251 Completed 2017 East Wing - Performing Arts Center AA \$30,161,852 Completed 2017 Purchase of 1530 Pico Blvd. AA \$4,821,600 Completed 2018 Security and Fire Alarm Upgrade AA \$11,520,794 Completed 2018 Health, PE, Fitness, Dance, Cent. Plant S, AA \$56,240,452 Completed 2018 Center for Media & Design AA, KCRW Foundation Student Services U, S, AA, V \$130,224,164 Completed 2019 Classroom Relocation V \$6,900,000 Completed 2020 Child Development Center S, V, City of SM \$30,925,693 Completed 2021 HVAC Upgrade V \$10,777,654 Completed 2022 Malibu Campus (Phase 1 and 2) S, V \$61,985,779 Final Closeout Math and Science AA, V, State \$124,958,336 Under Construction Art Building Replacement V, State \$63,433,040 Under Construction Parking Structure 3 Imp Project V \$1,500,000 In Review Gender Neutral Bathrooms V	Library Village Relocation & Bike Park	AA	\$1,448,275	Completed 2013
Purchase of 2019 14 th Street AA \$5,013,226 Completed 2017 Central Plant Loop Connections AA \$10,767,251 Completed 2017 East Wing - Performing Arts Center AA \$30,161,852 Completed 2017 Purchase of 1530 Pico Blvd. AA \$4,821,600 Completed 2018 Security and Fire Alarm Upgrade AA \$11,520,794 Completed 2018 Health, PE, Fitness, Dance, Cent. Plant S, AA \$56,240,452 Completed 2018 Center for Media & Design AA, KCRW Foundation \$131,149,713 Completed 2018 Student Services U, S, AA, V \$130,224,164 Completed 2019 Classroom Relocation V \$6,900,000 Completed 2020 Child Development Center S, V, City of SM \$30,925,693 Completed 2021 HVAC Upgrade V \$10,777,654 Completed 2022 Malibu Campus (Phase 1 and 2) Math and Science AA, V, State \$124,958,336 Under Construction Art Building Replacement V, State \$1,500,000 In Review Gender Neutral Bathrooms	Bundy/Airport Parking	AA	\$2,035,375	Completed 2013
Central Plant Loop Connections AA \$10,767,251 Completed 2017 East Wing - Performing Arts Center AA \$30,161,852 Completed 2017 Purchase of 1530 Pico Blvd. AA \$4,821,600 Completed 2018 Security and Fire Alarm Upgrade AA \$11,520,794 Completed 2018 Health, PE, Fitness, Dance, Cent. Plant S, AA \$56,240,452 Completed 2018 Center for Media & Design AA, KCRW Foundation \$131,149,713 Completed 2018 Student Services U, S, AA, V \$130,224,164 Completed 2019 Classroom Relocation V \$6,900,000 Completed 2020 Child Development Center S, V, City of SM \$30,925,693 Completed 2021 HVAC Upgrade V \$10,777,654 Completed 2022 Malibu Campus (Phase 1 and 2) S, V \$61,985,779 Final Closeout Math and Science AA, V, State \$124,958,336 Under Construction Art Building Replacement V, State \$63,433,040 Under Construction Parking Structure 3 Imp Project V \$1,500,000 In Review Gender Neutral Bathrooms V	Information Technology	AA	\$23,160,569	Completed 2015
East Wing - Performing Arts Center Purchase of 1530 Pico Blvd. AA \$30,161,852 Completed 2017 AA \$4,821,600 Completed 2018 Security and Fire Alarm Upgrade AA \$11,520,794 Completed 2018 Health, PE, Fitness, Dance, Cent. Plant Center for Media & Design AA, KCRW Foundation Student Services U, S, AA, V \$130,224,164 Completed 2019 Classroom Relocation V \$6,900,000 Completed 2020 Child Development Center S, V, City of SM \$30,925,693 Completed 2021 HVAC Upgrade V \$10,777,654 Completed 2022 Malibu Campus (Phase 1 and 2) Math and Science AA, V, State \$124,958,336 Under Construction Art Building Replacement V, State \$63,433,040 Under Construction Parking Structure 3 Imp Project V \$1,500,000 In Review	Purchase of 2019 14 th Street	AA	\$5,013,226	Completed 2017
Purchase of 1530 Pico Blvd. Security and Fire Alarm Upgrade Health, PE, Fitness, Dance, Cent. Plant Center for Media & Design Student Services U, S, AA, V \$130,224,164 Completed 2018 Classroom Relocation Child Development Center S, V, City of SM Malibu Campus (Phase 1 and 2) Math and Science AA, V, State AA, V, State AA, V, State S4,821,600 Completed 2018 Completed 2018 Completed 2018 Completed 2019 Completed 2019 Completed 2020 Completed 2020 Completed 2020 Completed 2020 Completed 2020 Completed 2020 Completed 2021 S, V, City of SM \$30,925,693 Completed 2021 Completed 2021 Completed 2022 Final Closeout Math and Science AA, V, State \$124,958,336 Under Construction Art Building Replacement V, State \$63,433,040 Under Construction Parking Structure 3 Imp Project V \$1,500,000 In Review Gender Neutral Bathrooms	Central Plant Loop Connections	AA	\$10,767,251	Completed 2017
Security and Fire Alarm UpgradeAA\$11,520,794Completed 2018Health, PE, Fitness, Dance, Cent. PlantS, AA\$56,240,452Completed 2018Center for Media & DesignAA, KCRW Foundation\$131,149,713Completed 2018Student ServicesU, S, AA, V\$130,224,164Completed 2019Classroom RelocationV\$6,900,000Completed 2020Child Development CenterS, V, City of SM\$30,925,693Completed 2021HVAC UpgradeV\$10,777,654Completed 2022Malibu Campus (Phase 1 and 2)S, V\$61,985,779Final CloseoutMath and ScienceAA, V, State\$124,958,336Under ConstructionArt Building ReplacementV, State\$63,433,040Under ConstructionParking Structure 3 Imp ProjectV\$1,500,000In ReviewGender Neutral BathroomsV\$3,500,000In Review	East Wing - Performing Arts Center	AA	\$30,161,852	Completed 2017
Health, PE, Fitness, Dance, Cent. PlantS, AA\$56,240,452Completed 2018Center for Media & DesignAA, KCRW Foundation\$131,149,713Completed 2018Student ServicesU, S, AA, V\$130,224,164Completed 2019Classroom RelocationV\$6,900,000Completed 2020Child Development CenterS, V, City of SM\$30,925,693Completed 2021HVAC UpgradeV\$10,777,654Completed 2022Malibu Campus (Phase 1 and 2)S, V\$61,985,779Final CloseoutMath and ScienceAA, V, State\$124,958,336Under ConstructionArt Building ReplacementV, State\$63,433,040Under ConstructionParking Structure 3 Imp ProjectV\$1,500,000In ReviewGender Neutral BathroomsV\$3,500,000In Review	Purchase of 1530 Pico Blvd.	AA	\$4,821,600	Completed 2018
Center for Media & Design AA, KCRW Foundation \$131,149,713 Completed 2018 Student Services U, S, AA, V \$130,224,164 Completed 2019 Classroom Relocation V \$6,900,000 Completed 2020 Child Development Center S, V, City of SM \$30,925,693 Completed 2021 HVAC Upgrade V \$10,777,654 Completed 2022 Malibu Campus (Phase 1 and 2) Math and Science AA, V, State \$124,958,336 Under Construction Art Building Replacement V, State \$63,433,040 Under Construction Parking Structure 3 Imp Project V \$1,500,000 In Review Gender Neutral Bathrooms V \$3,500,000	Security and Fire Alarm Upgrade	AA	\$11,520,794	Completed 2018
Student ServicesU, S, AA, V\$130,224,164Completed 2019Classroom RelocationV\$6,900,000Completed 2020Child Development CenterS, V, City of SM\$30,925,693Completed 2021HVAC UpgradeV\$10,777,654Completed 2022Malibu Campus (Phase 1 and 2)S, V\$61,985,779Final CloseoutMath and ScienceAA, V, State\$124,958,336Under ConstructionArt Building ReplacementV, State\$63,433,040Under ConstructionParking Structure 3 Imp ProjectV\$1,500,000In ReviewGender Neutral BathroomsV\$3,500,000In Review	Health, PE, Fitness, Dance, Cent. Plant	S, AA	\$56,240,452	Completed 2018
Classroom Relocation V \$6,900,000 Completed 2020 Child Development Center S, V, City of SM \$30,925,693 Completed 2021 HVAC Upgrade V \$10,777,654 Completed 2022 Malibu Campus (Phase 1 and 2) S, V \$61,985,779 Final Closeout Math and Science AA, V, State \$124,958,336 Under Construction Art Building Replacement V, State \$63,433,040 Under Construction Parking Structure 3 Imp Project V \$1,500,000 In Review Gender Neutral Bathrooms V \$3,500,000 In Review	Center for Media & Design	AA, KCRW Foundation	\$131,149,713	Completed 2018
Child Development Center S, V, City of SM \$30,925,693 Completed 2021 HVAC Upgrade V \$10,777,654 Completed 2022 Malibu Campus (Phase 1 and 2) S, V \$61,985,779 Final Closeout Math and Science AA, V, State \$124,958,336 Under Construction Art Building Replacement V, State \$63,433,040 Under Construction Parking Structure 3 Imp Project V \$1,500,000 In Review Gender Neutral Bathrooms V \$3,500,000 In Review	Student Services	U, S, AA, V	\$130,224,164	Completed 2019
HVAC UpgradeV\$10,777,654Completed 2022Malibu Campus (Phase 1 and 2)S, V\$61,985,779Final CloseoutMath and ScienceAA, V, State\$124,958,336Under ConstructionArt Building ReplacementV, State\$63,433,040Under ConstructionParking Structure 3 Imp ProjectV\$1,500,000In ReviewGender Neutral BathroomsV\$3,500,000In Review	Classroom Relocation	V	\$6,900,000	Completed 2020
Malibu Campus (Phase 1 and 2)S, V\$61,985,779Final CloseoutMath and ScienceAA, V, State\$124,958,336Under ConstructionArt Building ReplacementV, State\$63,433,040Under ConstructionParking Structure 3 Imp ProjectV\$1,500,000In ReviewGender Neutral BathroomsV\$3,500,000In Review	Child Development Center	S, V, City of SM	\$30,925,693	Completed 2021
Math and ScienceAA, V, State\$124,958,336Under ConstructionArt Building ReplacementV, State\$63,433,040Under ConstructionParking Structure 3 Imp ProjectV\$1,500,000In ReviewGender Neutral BathroomsV\$3,500,000In Review	HVAC Upgrade	V	\$10,777,654	Completed 2022
Art Building Replacement V, State \$63,433,040 Under Construction Parking Structure 3 Imp Project V \$1,500,000 In Review Gender Neutral Bathrooms V \$3,500,000 In Review	Malibu Campus (Phase 1 and 2)	S, V	\$61,985,779	Final Closeout
Parking Structure 3 Imp Project V \$1,500,000 In Review Gender Neutral Bathrooms V \$3,500,000 In Review	Math and Science	AA, V, State	\$124,958,336	Under Construction
Gender Neutral Bathrooms V \$3,500,000 In Review	Art Building Replacement	V, State	\$63,433,040	Under Construction
	Parking Structure 3 Imp Project	V	\$1,500,000	In Review
Athletic Facilities (Pickleball) V \$5,000,000 In Review	Gender Neutral Bathrooms	V	\$3,500,000	In Review
	Athletic Facilities (Pickleball)	V	\$5,000,000	In Review

Malibu Campus

Project Description: In the 1970s and early 1980s, Santa Monica College offered about 70 general education classes and several non-credit classes in Malibu throughout the year. Today, the program is limited to a few classes offered in Malibu Unified School District buildings.

The new facility will be a classroom facility offering general education classes, science, art and Emeritus College classes. There will be an interpretive center that highlights the natural environment and history of Malibu and a Sheriff's sub-station within the new facility. The selection and acquisition of the project site, which is located at the Malibu Civic Center, is a collaboration between SMC, the City of Malibu and the County of Los Angeles.

Current Progress: Phase 2, which includes the construction of the new water main, the new facility and its associated sitework is completed. Phase 3 of the project, which includes the installation of the accessible parking spaces, utility connections to the Labor Exchange trailer, and refinishing of the parking lot, is scheduled to start by the end of 2023.

Project Schedule: Phase 2 is completed. Phase 3 of the project is anticipated to start by the end of 2023.

Estimated Project Cost: \$61,985,779 Funding Sources: Measure S, V

Science and Math Extension

Santa Monica College is renowned for its science and allied health programs; however, the existing labs for Life, Physical and Earth Sciences are at its maximum capacity. Furthermore, part of the Math Department is currently being housed in temporary trailers that lacks the infrastructure for smart classrooms or support for the use of modern technology for instructional use. Consolidating the Math and Science programs into the new Math and Science building will strengthen the interdisciplinary interaction. The project is qualified for up to \$40 million in State funding, which requires a local match. The building will have a new planetarium and a community lab for all ages, including a nutrition and culinary lab in support of the College's nutrition program.

Current Progress: Project is under construction.

Project Schedule: Construction started in fall 2019.

Estimated Project Cost: \$124,958,336

Funding Sources: Measure V, State of California

Replacement of Art Building

The new Art Complex will replace the existing aging buildings systems and strengthen the interdisciplinary interaction between many different disciplines within the Art Department. The College will receive up to \$10 million in State funding for this project, which requires a local match. The project is currently under State review.

Current Progress: Construction started in September 2023.

Project Schedule: Construction started in fall 2023.

Estimated Project Cost: \$63,433,040

Funding Sources: Measure V, State of California

Gender Neutral Restroom Building

As part of the College's Gender Equality mission, the District is committed to providing facilities in support of gender equities. This project is part of the College's continuous facilities improvement plan in achieving equity goals. The Gender Neutral Restroom Building will be located in the Quad area between Theater Arts building and the Humanities & Social Science building.

Current Progress: Project is currently in Construction Document phase

Project Schedule: The project is scheduled to be submitted to DSA in November.

Estimated Project Cost: \$3,500,000 Funding Sources: Measure V

Affordable Student Housing

Pursuant to the Higher Education Trailer Bill, AB 183, the project includes a new affordable student housing complex that will house 291 low-income student beds at the Bunday Campus. The project will be 75% state funded and 25% bond funded.

Current Progress: Project is currently in Construction Document phase

Project Schedule: The project is scheduled to be submitted to DSA in November.

Estimated Project Cost: \$67,808,000

Funding Sources: Measure SMC, State of California, and Facilities Fund 40

FUTURE PROJECTS OF MEASURE V

The following projects were included in the 2016 Measure V Bond language and will be further developed during the Facilities Master Plan process:

Replacement of Temporary Classrooms. Bond proceeds would be used to replace the 1994 temporary trailer Math Village classroom complex with permanent First Year Experience classrooms, student support study spaces and instructional support labs. These trailers were rushed into service following the 1994 Northridge Earthquake and have exceeded their time of usable service. Additionally, proceeds would be used to replace the 1984 modular English as a Second Language classroom building. This modular building lacks a fire sprinkler system, is poorly ventilated and has also exceeded its time of usable service.

Replacement of Business Building. The 1981 Business Building will be replaced by a new building with instructional spaces, pending the final adoption of the 2020 Facilities Master Plan.

Replacement of Campus Police Station. The current police facility is antiquated and undersized. Applying bond proceeds to the replacement, construction, and relocation of the campus police station and including a public space for community and neighborhood use will improve public and campus safety.

Landscaping / Water Conservation Improvements and Completing Pico Boulevard Frontage Improvements. Applying bond proceeds for landscaping improvements, including landscaping improvements to complete the main campus Pico Boulevard frontage, will improve water conservation through water reclamation and installation of drought resistant landscaping.

Completing Master Plan Improvements at the Santa Monica College Performing Arts Center Campus. Construction at the Performing Arts Center campus has proceeded in phases, in coordination with available funding. The first phase added the Broad Stage and the Edye Second Space theaters. The second phase has added an East Wing rehearsal hall and music performance labs. The final phase, to be funded from bond proceeds, will include an underground three-level parking structure to replace most of the existing surface parking, along with an above-ground art gallery and green-space plaza. The theaters at the Performing Arts Center are among the most heavily used theaters in Los Angeles County.

Designing and Installing an Outdoor Classroom. The design, construction, installation and improvement of a venue for outdoor plays and class lectures.

Making Environmental Performance Improvements. Bond funds will be used to upgrade District facilities to achieve energy or resource use efficiency and water conservation and achieve sustainability for District operations.

Upgrading Technology Infrastructure. Bond proceeds will be applied to renovate, replace, upgrade, acquire, install and integrate major site, building and utility systems, equipment and related infrastructure, including lighting, electrical, wiring and related infrastructure for modern technology, classroom instructional technology, communications and security technology (including security cameras and monitoring systems), data, voice, public address and audio-visual communication, energy efficiency, management monitoring systems, networks, fixtures, controls and equipment, cable infrastructure, network expansion, wireless access points and other communications and administrative systems.

COMMUNITY JOINT USE PROJECTS

City of Santa Monica (Memorial Park). The College will contribute up to \$20 million in bond funds for the expansion of the City of Santa Monica's Memorial Park to accommodate soccer and/or other field sports for use by College students and the general public.

Santa Monica-Malibu Unified School District (John Adams Middle School). The Johns Adams Middle School Auditorium, adjacent to the College's main campus, has suffered earthquake damage and is no longer in service. In 2022, the College contributed \$20 million of bond funds to assist the School District in replacing the auditorium with a seating capacity of approximately 750, for joint use. This project is now complete.



Citizens' Bond Oversight Committee (CBOC)

Meeting on October 18th, 2023

June 30th, 2023 Report

12 Months - FY 2022-23 (FINAL)

BOND CAPITAL CONSTRUCTION REPORTS

District Management is responsible for the preparation and fair presentation of the statement of expenditures and bond proceeds in accordance with U.S. generally accepted accounting principles; this includes the design, implementation, and maintenance of internal control relevant to the preparation and fair presentation of the statement of expenditures of bond proceeds that is free from material misstatement, whether due to fraud or error.

This report is prepared in accordance with these requirements and all bond expenditures were made in compliance with all applicable laws.

U.A.				
U-A	dget Estimate at Completion	Total Budget		Status Bond Funds Remaining
Line Communication Commu		\$30,280,878		mpleted \$
U.D. Filterina Bigs Replacement 32,99,038		\$9,603,782		mpleted \$
U.F. Secretical Curror, Village for Mans U.F. Mil Appent Campus Week Building S. 54,770,264 U.F. Secretical Control of Management Campus Week Building U.F. Secretical Control of Management Campus States Secretical Control of Management Campus Week Building U.F. Secretical Control of Management Campus States Secretical Campus Week Building U.F. Secretical Control of Management Campus Week Building U.F. Secretical Campus Week Building	19,208 \$749,20	\$749,208	\$749,208 Cor	mpleted \$
UPT	97,033 \$2,797,03	\$2,797,033	\$2,797,033 Cor	mpleted \$
U-G SM Alphor Comman West Building 592,709,745		\$1,458,690	. , ,	mpleted \$
UI		\$4,170,264		mpleted \$
U-1		\$19,709,741		mpleted \$
U.K. stringuise Ref. Useral Art South U-L. Shutch Replacement Parling S18,995,905 U-M. North Quad Pieza S11,188,465 U-Q. Unifrastructures Edeley S4,000,006 U-L. Restroom Ingrovements S17,001 S11,188,47 S11,188		\$19,544,314		mpleted \$
U-K Shuttle Replacement Parking \$18,090,000 \$18,090,000 \$18,090,000 \$18,090,000 \$18,00				mpleted \$
U-All North Close Pipics \$11,388,465				mpleted \$
U-Q			· ' '	mpleted \$
UR Restoron Improvements				mpleted \$
\$1.1 Amietic Fields Phase L (corsul Field \$4,477,535 \$2,479,587 \$3.0 \$0.7,590 \$4,440,000 \$3.10 \$3.000 \$3.10 \$2,596,807 \$3.10 \$3.000 \$3.10 \$3.000 \$3.10 \$3.000 \$3.10 \$3.000 \$3.10 \$3.000 \$3.10 \$3.100,000 \$3.10 \$3.100,000 \$3.10 \$3.100,000 \$3.100,				mpleted \$
S-1A				mpleted \$ mpleted \$
\$ 10 Rice Promende Improvements, Phase \$1,018,009 \$1,510,500 \$				mpleted \$
S 3 Ab. Architecture Related Exp for AA S S S S S S S S S				mpleted \$
AA-114 Community Clastroom & Facility Projects \$31,92,42 \$31,92,123 \$31,92,124 \$31,92,125 \$31,92,12	\$0			mpleted \$
U-T 14th and Pico Project 5319,242 U-N 1elter's & SE Demo/Restore 50 A-1-08 A-1-10 Business F actilities infrastructure A-1-10 Business F actilities infrastructure A-1-10 Business F actilities infrastructure A-1-11 Business F actilities infrastructure A-1-17 A-1-17 A-1-17 A-1-17 A-1-17 A-1-17 A-1-17 A-1-18 Business F actilities infrastructure A-1-18 Business F actilities infrastructure A-1-19 Business F actilities infrast			·	mpleted \$
U-N Letter & Sci Demo/Restore \$0 \$1.03.5.79 \$1.				mpleted \$
A-1.08 Renovation of Corast Stadium S-2. Performing Arts Complex S-2. Performing Arts Complex S-3, A-1.09 Career Opportunity Center A-1.18 Infrastructure & Technology - Utility A-1.18 Infrastructure & Technology - Utility A-1.11 Infrastructure & Technology - Utility A-1.12 Infrastructure & Technology - Technology S-2. A-1.13 Energy Efficiency Projects A-1.17 Infrastructure & Technology - Technology S-2. A-1.18 Centrology - Technology - Technology S-2. A-1.19 Centrology - Technology - Technology S-2. A-1.19 Centrology - Technology - Technology S-2. A-1.17 Infrastructure & Technology - Technology S-2. A-1.17 Centrology - Technology - Technology S-2. A-1.17 Centrology - Technology - Technology S-2. A-1.17 Centrology - Technology - Techn	\$0		·	mpleted \$
\$2 Parforming Arts Complex \$33,697,625 \$2,992,576 \$40,802,024 \$3. A.109 Carred Opportunity Center \$0 \$5,818,131 \$45,692,024 \$3. A.118 Infrastructure & Technology - Unitry \$5,198,124 \$27,758 \$22,775 \$4.111 Suisness & Facilities Infrastructure \$5,198,124 \$5,198,124 \$22,737 \$4.111 Infrastructure & Technology - Technology \$2,524,844 \$5,198,124	·	\$1,035,299	· ·	Design \$977,00
Ust		\$40,690,201		mpleted \$
S. S. A. 108		\$4,629,484		mpleted \$
AA-118				mpleted \$
AA-117	27,753 \$27,7!	\$27,753		mpleted \$
S-7, AA-113 Sergy Efficiency Projects \$233,361 \$33,06.773 \$708,637 \$9.018,77	58,124 \$1,968,1	\$1,968,124	\$1,968,124 Cor	mpleted \$
S-15 Signage Safety/Information S706,713 S23,140,771 S19,798 S23,160,555 S4, AR-116 Strellite Campus Parking Facilities and Roadway S3,891,747 S2,130,670 S19,798 S23,160,555 S4, AR-116 Strellite Campus Parking Facilities and Roadway S3,891,747 S2,130,670 S6,022,41 S4, AR-104 Replacement Health/PE/Intense Central Plant Building S11,603,383 S44,428,222 S208,847 S56,240,48 S4, AR-104 Replacement Health/PE/Intense Central Plant Building S11,603,383 S44,428,222 S208,847 S56,240,48 S10,676,7251 S10,6	\$4,417 \$2,434,4	\$2,434,417	\$2,434,417 Cor	mpleted \$
AA-102 Infrastructure & Technology - Information Technology Relocation	\$4,018,7	\$4,018,771	\$4,018,771 Cor	mpleted \$
S. 8. A.1.16 Satellite Campus Parking Facilities and Roadway \$3,891,747 \$2,130,670 \$5,002,41 AA.101 Madison East Wing Seismic Upgrade \$30,161,882 \$30,161,882 \$30,618,882 \$30,618,882 \$50,204,482,222 \$208,847 \$556,204,683,862 \$50,016,882 \$50,0	06,713 \$706,7	\$706,713	\$706,713 Con	mpleted \$
AA-107 Madison East Wing Seismic Upgrade		\$23,160,569		mpleted \$
S-4, AA-104 Replacement Health/PE/Fitness Central Plant Equiding \$11,603,383 \$44,428,222 \$208,847 \$556,240,4 AA-101 Environmental Performance - Central Plant Connections \$10,767,255		\$6,022,417		mpleted \$
AA-101 Environmental Performance - Central Plant Connections		\$30,161,852		mpleted \$
S-14, AA-115 Real Property Acquisition S-15, SP7 S24,638,386 S24,638,386 S24,638,396 AA-103 Media and Technology Complex - Academy Site S124,669,502 S6,835,391 S131,504,861 S124,669,502 S1,815,515,14 S11,515,514		\$56,240,452		mpleted \$
AA-103 Media and Technology Complex - Academy Site AA-119 Emergency Lighting, Fire Marm, and Security System S104-119 Student Services Building S21,131,131 S45,595,322 S6,870,490 S33,624,909 S21,681,308 S1,321,000 S130,224,701 S-5, V-104 Sarly Childhood Development/Childcare S-6, AA-110, V-103 Malibu Center and Site Acquisition U-5, S-11, AA-110, V-103 Master Planning S2,110,430 S716,428 S834,697 S1,000,000 S33,713,876 S8,374,124 S124,988,33 A-105, V-110 Drescher - Academic Modernization, Bookstore, Pico Promenade II V-105 Art Building Replacement V-106 Business Building Renovation V-107 Air Conditioning V-108 ADA V-109 ADA ADA S2, V-111 Outdoor Classroom V-111 Outdoor Classroom V-113 Memorial Park Project V-114 Classrooms Relocation V-125 Gender Neutral Bathrooms V-126 Atheir Acquisition V-126 Atheir School Signature (SMMUSD) V-126 Atheir School Signature (SMMUSD) V-127 Gender Neutral Bathrooms V-128 ADA V-129 Gender Neutral Bathrooms V-129 Gender Neutral Bathrooms V-120 Atheir Bond Related Expenses V-121 Other Bond Related Expenses V-125 Gender Neutral Bathrooms S-11, V-127 Outer Bond Related Expenses V-126 Athletic Facilities S-11, V-127 Outer Bond Related Expenses S-11, V-127 Outer Bond Related Expense S-11, V-127 Outer Bond Related Expenses S-11, V-127 Outer Bond Related Expense S-11, V-127 Outer Bond Related Expense S-11, V-127 Outer Bond Related Expense S-11, V-128 Outer Bond Related Expense S-11, V-129 Outer Bond Related Expense S-11, V-120 Outer Bond Related Expense S-11, V-120 Outer Bond Related Expense S-11, V-121 Outer Bond Related Expense S-11, V-122 Outer Bond Related Seponse S-11, V-123 Outer Bond Related Seponse S-11, V-124 Outer Bond Related				mpleted \$
AA-119 Emergency Lighting, Fire Alarm, and Security System \$11,515,614 \$11,515,614 \$11,515,614 \$15,004829 \$10,004829 \$1				mpleted \$
15004829 Student Services Building \$21,131,135 \$45,595,322 \$6,870,490 \$23,624,909 \$21,681,308 \$1,321,000 \$130,224,165 \$55, v-104 Early Childhood Development/Childcare \$8,858,656 \$15,405,517 \$6,661,598 \$30,925,77 \$66,61,598 \$30,925,77 \$66,61,798 \$10,000 \$10				mpleted \$1,161,87
S-5, V-104 Early Childhood Development/Childcare \$8,858,656 \$15,405,517 \$6,661,598 \$30,925,77 S-6, AA-110, V-103 Malibu Center and Site Acquisition \$25,132,568 \$34,558,420 \$2,249,791 \$61,985,77 U-S, S-11, AA-112, V-109 Master Planning \$21,110,430 \$716,428 \$834,657 \$1,000,000 \$46,651,598 U-P, AA-106, V-101 Replacement Math and Science Extension Building \$308,336 \$2,244,008 \$82,317,992 \$31,713,876 \$8,374,124 \$124,998,33 AA-105, V-110 Drescher - Academic Modernization, Bookstore, Pico Promenade II \$5,082 \$13,000,000 \$793,000 \$10,108,000 \$63,433,04 V-105 Art Building Replacement \$5,582 \$13,000,000 \$793,000 \$10,108,000 \$63,433,04 V-106 Business Building Renovation \$10,777,654 \$10,777,654 \$10,777,654 \$10,777,654 \$10,777,654 \$10,777,654 \$10,777,654 \$10,777,654 \$10,777,654 \$10,777,654 \$10,777,654 \$10,777,654 \$10,777,654 \$10,777,654 \$10,777,654 \$10,777,654 \$10,777,654 \$10,777,654				mpleted \$
S-6, AA-110, V-103 Malibu Center and Site Acquisition \$25,132,568 \$34,558,420 \$2,294,791 \$61,985,77 U-S, S-11, AA-112, V-109 Master Planning \$2,110,430 \$716,428 \$834,697 \$1,000,000 \$4,661,55 U-P, AA-106, V-101 Drescher - Academic Modernization, Bookstore, Pico Promenade II \$5,082 \$13,000,000 \$13,005,08 V-105 Art Building Replacement \$5,082 \$13,000,000 \$793,000 \$10,108,000 \$3,433,00 V-106 Business Building Renovation \$10,777,654				mpleted \$8,900,73
U-S, S-11, AA-112, V-109 Master Planning \$2,110,430 \$716,428 \$834,697 \$1,000,000 \$\$4,661,55 \$4,661,55 \$1,000,000 \$\$53,713,876 \$8,374,124 \$124,958,32 \$1,000,000 \$\$2,244,008 \$82,317,992 \$31,713,876 \$8,374,124 \$124,958,32 \$4,105, V-110 Drescher - Academic Modernization, Bookstore, Pico Promenade II \$\$5,082 \$13,000,000 \$\$13,1018,000 \$53,433,00,000 \$\$10,108,0				mpleted \$2,304,23 mpleted \$7,350,17
U-P, AA-106, V-101 Replacement Math and Science Extension Building \$308,336 \$2,244,008 \$82,317,992 \$31,713,876 \$8,374,124 \$124,958,335 AA-105, V-110 Drescher - Academic Modernization, Bookstore, Pico Promenade II \$5,082 \$13,000,000 \$793,000 \$13,005,000 \$13,005,000 \$13,005,000 \$13,005,000 \$10,108,000 \$10,1				Design \$216,19
AA-105, V-110 Drescher - Academic Modernization, Bookstore, Pico Promenade II \$5,082 \$13,000,000 \$13,005,08 V-105 Art Building Replacement \$52,532,040 \$793,000 \$10,108,000 \$63,433,04 V-106 Business Building Renovation \$12,547,000 \$12,470,000 \$25,017,0654 \$10,777,			\$124,958,336 In Co	
V-105 Art Building Replacement \$52,532,040 \$793,000 \$10,108,000 \$63,433,04 V-106 Business Building Renovation \$12,547,000 \$12,470,000 \$25,017,00 V-107 Air Conditioning \$10,777,654 \$10,777,654 \$10,777,654 V-108 ADA \$4,000,000 \$4,000,000 \$4,000,000 \$4,000,000 V-111 Outdoor Classroom \$321,723 \$321,723 \$321,723 \$22,000,000 \$220,000,000				Planning \$13,000,00
V-106 Business Building Renovation \$12,547,000 \$25,017,00 V-107 Air Conditioning \$10,777,654 \$10,777,654 V-108 ADA \$4,000,000 \$4,000,000 V-111 Outdoor Classroom \$321,723 \$321,723 V-112 John Adams MS Auditorium (SMMUSD) \$20,000,000 \$20,000,000 V-113 Memorial Park Project \$20,000,000 \$220,000,000 V-114 Classrooms Relocation \$7,400,000 \$7,400,000 V-124 Parking Structure 3 Improvement Project \$1,500,000 \$1,500,000 V-125 Gender Neutral Bathrooms \$3,500,000 \$3,500,000 V-126 Athletic Facilities \$5,000,000 \$5,000,000 S-12, V-120 Other Bond Related Expenses \$476,636 \$300,000 \$7,746,500,000 S-15, AA-121, V-121 Cost of Issuance \$11,947,0 \$498,026 \$800,000 \$1,417,45 S-10, V-172 Management Reserve \$1,446,709 \$1,500,000 \$1,654,988 \$33,601,654,944 U-U, S-17, AA-123, V-123 Unissuable			\$63,433,040 In Co	. , ,
V-107 Air Conditioning \$10,777,654 \$10,777,654 V-108 ADA \$4,000,000 \$4,000,000 V-111 Outdoor Classroom \$321,723 \$321,723 V-112 John Adams MS Auditorium (SMMUSD) \$20,000,000 \$220,000,000 V-113 Memorial Park Project \$20,000,000 \$220,000,000 V-114 Classrooms Relocation \$7,400,000 \$7,400,000 V-124 Parking Structure 3 Improvement Project \$1,500,000 \$1,500,000 V-125 Gender Neutral Bathrooms \$3,500,000 \$3,500,000 V-126 Athletic Facilities \$5,000,000 \$5,000,000 S-12, V-120 Other Bond Related Expenses \$476,636 \$300,000 \$776,636 V-115 TBD \$10,914,745 \$10,914,745 \$10,914,745 S-16, AA-121, V-121 Cost of Issuance \$119,470 \$498,026 \$800,000 \$1,417,45 AA-122, V-122 Management Reserve \$1,446,709 \$15,500,000 \$16,654,988 \$33,601,65 U-U, S-17, AA-123, V-123 Unissuable		\$25,017,000		Planning \$12,543,60
V-108 ADA \$4,000,000 \$4,000,000 V-111 Outdoor Classroom \$321,723 \$321,723 V-112 John Adams MS Auditorium (SMMUSD) \$20,000,000 \$20,000,000 V-113 Memorial Park Project \$20,000,000 \$20,000,000 V-114 Classrooms Relocation \$7,400,000 \$7,400,000 V-124 Parking Structure 3 Improvement Project \$1,500,000 \$1,500,000 V-125 Gender Neutral Bathrooms \$3,500,000 \$3,500,000 V-126 Athletic Facilities \$5,000,000 \$5,000,000 S-12, V-120 Other Bond Related Expenses \$476,636 \$300,000 \$776,63 V-115 TBD \$10,914,745 \$10,914,745 \$10,914,745 S-16, AA-121, V-121 Cost of Issuance \$11,9470 \$498,026 \$800,000 \$1,417,49 AA-122, V-122 Management Reserve \$1,446,709 \$15,500,000 \$16,654,988 \$33,601,69 U-U, S-17, AA-123, V-123 Unissuable \$1,127 \$2,143 \$4,171 \$4,471 \$4,471		\$10,777,654	\$10,777,654 In Co	. , ,
V-111 Outdoor Classroom \$321,723 \$321,723 V-112 John Adams MS Auditorium (SMMUSD) \$20,000,000 \$20,000,000 V-113 Memorial Park Project \$20,000,000 \$20,000,000 V-114 Classrooms Relocation \$7,400,000 \$7,400,000 V-124 Parking Structure 3 Improvement Project \$1,500,000 \$1,500,000 V-125 Gender Neutral Bathrooms \$3,500,000 \$3,500,000 V-126 Athletic Facilities \$5,000,000 \$5,000,000 S-12, V-120 Other Bond Related Expenses \$476,636 \$300,000 \$5,000,000 V-115 TBD \$10,914,745 \$10,914,745 S-16, AA-121, V-121 Cost of Issuance \$119,470 \$498,026 \$800,000 \$1,417,49 AA-122, V-122 Management Reserve \$1,446,709 \$15,500,000 \$16,654,988 \$33,601,69 U-U, S-17, AA-123, V-123 Unissuable \$1,127 \$2,143 \$4,171 \$4,171 \$1,446,709 \$15,500,000 \$16,654,988 \$13,601,69 \$1,446,709 \$15,500,000 \$16,654,988		\$4,000,000		Planning \$4,000,00
V-112 John Adams MS Auditorium (SMMUSD) \$20,000,000 \$20,000,000 V-113 Memorial Park Project \$20,000,000 \$20,000,000 V-114 Classrooms Relocation \$7,400,000 \$7,400,000 V-124 Parking Structure 3 Improvement Project \$1,500,000 \$1,500,000 V-125 Gender Neutral Bathrooms \$3,500,000 \$3,500,000 V-126 Athletic Facilities \$5,000,000 \$5,000,000 S-12, V-120 Other Bond Related Expenses \$476,636 \$300,000 \$776,63 V-115 TBD \$10,914,745 \$10,914,745 \$10,914,745 S-16, AA-121, V-121 Cost of Issuance \$119,470 \$498,026 \$800,000 \$1,417,45 AA-122, V-122 Management Reserve \$1,446,709 \$15,500,000 \$16,654,988 \$33,601,69 U-U, S-17, AA-123, V-123 Unissuable \$1,127 \$2,143 \$4,171 \$1,417,45 \$1,417,45		\$321,723	·	mpleted \$
V-113 Memorial Park Project \$20,000,000 \$20,000,000 V-114 Classrooms Relocation \$7,400,000 \$7,400,000 V-124 Parking Structure 3 Improvement Project \$1,500,000 \$1,500,000 V-125 Gender Neutral Bathrooms \$3,500,000 \$3,500,000 V-126 Athletic Facilities \$5,000,000 \$5,000,000 S-12, V-120 Other Bond Related Expenses \$476,636 \$300,000 \$776,636 V-115 TBD \$10,914,745 \$10,914,745 \$10,914,745 S-16, AA-121, V-121 Cost of Issuance \$119,470 \$498,026 \$800,000 \$1,417,49 AA-122, V-122 Management Reserve \$1,446,709 \$15,500,000 \$16,654,988 \$33,601,69 U-U, S-17, AA-123, V-123 Unissuable \$1,127 \$2,143 \$4,171 \$5,500,000 \$7,442	, , , , , , , , , , , , , , , , , , , ,	\$20,000,000		mpleted \$
V-114 Classrooms Relocation \$7,400,000 \$7,400,000 V-124 Parking Structure 3 Improvement Project \$1,500,000 \$1,500,000 V-125 Gender Neutral Bathrooms \$3,500,000 \$3,500,000 V-126 Athletic Facilities \$5,000,000 \$5,000,000 S-12, V-120 Other Bond Related Expenses \$476,636 \$300,000 \$776,63 V-115 TBD \$10,914,745 \$10,914,745 \$10,914,745 S-16, AA-121, V-121 Cost of Issuance \$119,470 \$498,026 \$800,000 \$16,654,988 \$33,601,69 U-U, S-17, AA-123, V-123 Unissuable \$1,127 \$2,143 \$4,171 \$4,171 \$7,44		\$20,000,000		Planning \$19,996,51
V-124 Parking Structure 3 Improvement Project \$1,500,000 \$1,500,000 V-125 Gender Neutral Bathrooms \$3,500,000 \$3,500,000 V-126 Athletic Facilities \$5,000,000 \$5,000,000 S-12, V-120 Other Bond Related Expenses \$476,636 \$300,000 \$776,63 V-115 TBD \$10,914,745 \$10,914,745 \$10,914,745 S-16, AA-121, V-121 Cost of Issuance \$119,470 \$498,026 \$800,000 \$15,654,988 \$33,601,69 U-U, S-17, AA-123, V-123 Unissuable \$1,127 \$2,143 \$4,171 \$4,171 \$7,44		\$7,400,000		mpleted \$113,28
V-126 Athletic Facilities \$5,000,000 \$5,000,000 S-12, V-120 Other Bond Related Expenses \$476,636 \$300,000 \$776,63 V-115 TBD \$10,914,745 \$10,914,745 S-16, AA-121, V-121 Cost of Issuance \$119,470 \$498,026 \$800,000 \$1,417,49 AA-122, V-122 Management Reserve \$1,446,709 \$15,500,000 \$16,654,988 \$33,601,69 U-U, S-17, AA-123, V-123 Unissuable \$1,127 \$2,143 \$4,171 \$4,171 \$4,44	00,000 \$1,500,00	\$1,500,000	\$1,500,000 In	Design \$1,473,71
S-12, V-120 Other Bond Related Expenses \$476,636 \$300,000 \$776,63 V-115 TBD \$10,914,745 \$10,914,745 S-16, AA-121, V-121 Cost of Issuance \$119,470 \$498,026 \$800,000 \$1,417,49 AA-122, V-122 Management Reserve \$1,446,709 \$15,500,000 \$16,654,988 \$33,601,69 U-U, S-17, AA-123, V-123 Unissuable \$1,127 \$2,143 \$4,171 \$4,171 \$7,44	\$3,500,00	\$3,500,000	\$3,500,000 In	Design \$3,440,21
V-115 TBD \$10,914,745 \$10,914,745 S-16, AA-121, V-121 Cost of Issuance \$119,470 \$498,026 \$800,000 \$1,417,49 AA-122, V-122 Management Reserve \$1,446,709 \$15,500,000 \$16,654,988 \$33,601,69 U-U, S-17, AA-123, V-123 Unissuable \$1,127 \$2,143 \$4,171 \$4,171 \$1,445,709 <	\$5,000,00	\$5,000,000	\$5,000,000 In F	Planning \$4,990,56
S-16, AA-121, V-121 Cost of Issuance \$119,470 \$498,026 \$800,000 \$1,417,49 AA-122, V-122 Management Reserve \$1,446,709 \$15,500,000 \$16,654,988 \$33,601,69 U-U, S-17, AA-123, V-123 Unissuable \$1,127 \$2,143 \$4,171 \$4,171 \$4,171 \$5,144		\$776,636		Planning \$55,44
AA-122, V-122 Management Reserve \$1,446,709 \$15,500,000 \$16,654,988 \$33,601,69 U-U, S-17, AA-123, V-123 Unissuable \$1,127 \$2,143 \$4,171 \$4,171 \$5,44		\$10,914,745		Planning \$10,914,74
U-U, S-17, AA-123, V-123 Unissuable \$1,127 \$2,143 \$4,171 \$2,143		\$1,417,496	· , ,	Planning \$55,84
		\$33,601,697	. , ,	Planning \$16,946,70
Destant Table		\$7,441		n-Going \$
Project Totals \$160,000,000 \$143,500,000 \$295,000,000 \$345,000,000 \$40,631,087 \$71,755,419 \$30,952,124 \$1,086,838,63	88,630 \$1,086,838,6	\$1,086,838,630	\$1,086,838,630	\$194,144,16
* SOURCES: City of SM: \$16,868,421; FEMA: \$2,456,388; State: \$38,285,876; Prop T: \$2,618,113; DWP: \$86,245; SCE: \$844,284; Gas Co.: \$106,262; Madison Foundation: \$2,992,576; KCRW: \$6,803,412; Emeritus College Foundation: \$6,803,412; Emeritus	n: \$693.842	ge Foundation: \$692	842.	

SANTA MONICA COMMUNITY COLLEGE DISTRICT

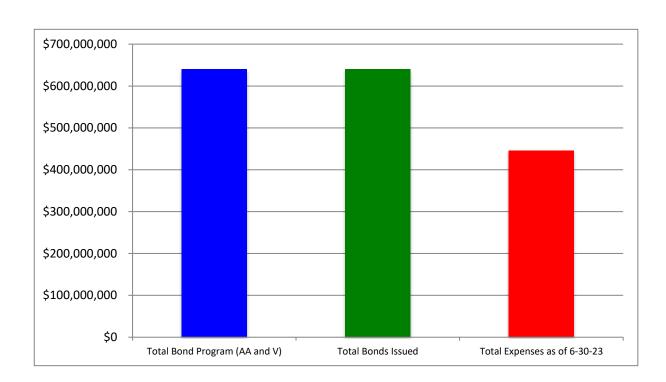
Bond Sales / Expenses Report

As of June 30, 2023

Total Bond Program (AA and V)	\$640,000,000
Total Bonds Issued	\$639,995,829
Total Expenses as of 6-30-23	\$445,851,667
Total Available Remaining	\$194,144,162
Total Unsold Bond	\$4,171

Measure AA Bond \$295,000,000	
Bond Issue Date	Amount
2010	\$100,000,000
2014	\$144,995,829
2017	\$50,000,000
Total Available	\$294,995,829
Expenses as of 6-30-23	\$291,170,424
Total Available Remaining	\$3,825,405
Unsold Bond Amount	\$4,171
Total Available as of 7-1-2023	\$3,829,576

Measure V Bond \$345,000,000	
Bond Issue Date	Amount
2018	\$180,000,000
2022	\$165,000,000
Total Available	\$345,000,000
Expenses as of 6-30-23	\$154,681,243
Total Available Remaining	\$190,318,757
Unsold Bond Amount	\$0
Total Available as of 7-1-2023	\$190,318,757

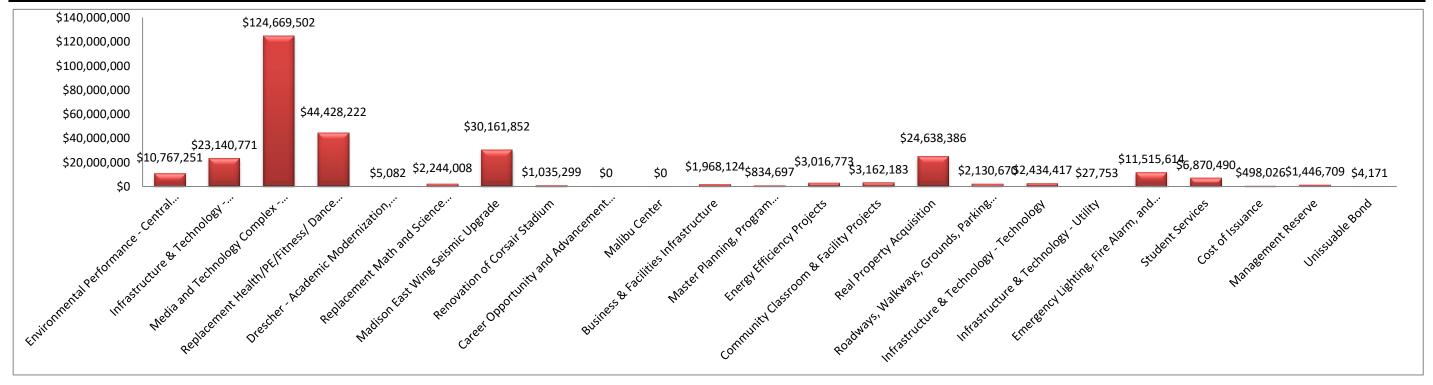


Interest	Measure U	Measure S	Measure AA	Measure V
As of 6-30-23	\$7,034,168	\$12,148,354	\$7,098,976	\$14,349,589
Expenditure / Arbitrage as of 6-30-23	\$7,034,168	\$12,148,354	\$5,192,948	\$0
Available Interest as of 7-1-23	\$0	\$0	\$1,906,028	\$14,349,589

INTEREST TOTALS
\$40,631,087
\$24,375,470
\$16,255,617

SANTA MONICA COMMUNITY COLLEGE DISTRICT Measure AA Bond Budget As of June 30, 2023

	Project Name	Completion	Project Budget	Measure AA Allocation	Other Funding	Measure AA Expenditures as of 6/30/23	Measure AA Expenditures as of 3/31/23	Measure AA Expenditures Last Period	Total Measure AA Remaining
101	Environmental Performance - Central Plant Connections	Completed	\$10,767,251	\$10,767,251	\$0	\$10,767,251	\$10,767,251	\$0	\$0
102	Infrastructure & Technology - Information Technology Relocation	Completed	\$23,160,569	\$23,140,771	\$19,798	\$23,140,771	\$23,140,771	\$0	\$0
103	Media and Technology Complex - Academy Site	Completed	\$131,504,893	\$124,669,502	\$6,835,391	\$123,507,630	\$123,504,117	\$3,513	\$1,161,872
104	Replacement Health/PE/Fitness/ Dance Building with Central Plant	Completed	\$56,240,452	\$44,428,222	\$11,812,230	\$44,428,222	\$44,428,222	\$0	\$0
105	Drescher - Academic Modernization, Bookstore, Pico Promenade	Completed	\$13,005,082	\$5,082	\$13,000,000	\$5,082	\$5,082	\$0	\$0
106	Replacement Math and Science Extension Building	July 2024	\$124,958,336	\$2,244,008	\$122,714,328	\$2,004,184	\$2,004,184	\$0	\$239,824
107	Madison East Wing Seismic Upgrade	Completed	\$30,161,852	\$30,161,852	\$0	\$30,161,852	\$30,161,852	\$0	\$0
108	Renovation of Corsair Stadium	June 2024	\$1,035,299	\$1,035,299	\$0	\$58,299	\$39,899	\$18,400	\$977,000
109	Career Opportunity and Advancement Center (Bundy)	Completed	\$0	\$0	\$0	\$0	\$0	\$0	\$0
110	Malibu Center	Completed	\$61,985,779	\$0	\$61,985,779	\$0	\$0	\$0	\$0
111	Business & Facilities Infrastructure	Completed	\$1,968,124	\$1,968,124	\$0	\$1,968,124	\$1,968,124	\$0	\$0
112	Master Planning, Program Management, Overhead	Completed	\$834,697	\$834,697	\$0	\$834,697	\$834,697	\$0	\$0
113	Energy Efficiency Projects	Completed	\$3,508,088	\$3,016,773	\$491,315	\$3,016,773	\$3,016,773	\$0	\$0
114	Community Classroom & Facility Projects	Completed	\$3,162,183	\$3,162,183	\$0	\$3,162,183	\$3,162,183	\$0	\$0
115	Real Property Acquisition	Completed	\$24,638,386	\$24,638,386	\$0	\$24,638,386	\$24,638,386	\$0	\$0
116	Roadways, Walkways, Grounds, Parking Lots, and Garages	Completed	\$7,022,417	\$2,130,670	\$4,891,747	\$2,130,670	\$2,130,670	\$0	\$0
117	Infrastructure & Technology - Technology	Completed	\$2,434,417	\$2,434,417	\$0	\$2,434,417	\$2,434,417	\$0	\$0
118	Infrastructure & Technology - Utility	Completed	\$27,753	\$27,753	\$0	\$27,753	\$27,753	\$0	\$0
119	Emergency Lighting, Fire Alarm, and Security System	Completed	\$11,515,614	\$11,515,614	\$0	\$11,515,614	\$11,515,614	\$0	\$0
120	Student Services	Completed	\$130,224,164	\$6,870,490	\$123,353,674	\$6,870,490	\$6,870,490	\$0	\$0
121	Cost of Issuance	Completed	\$498,026	\$498,026	\$0	\$498,026	\$498,026	\$0	\$0
122	Management Reserve	On-Going	\$1,446,709	\$1,446,709	\$0	\$0	\$0	\$0	\$1,446,709
123	Unissuable Bond	Completed	\$4,171	\$4,171	\$0	\$0	\$0	\$0	\$4,171
	Project Totals		\$638,653,382	\$295,000,000	\$345,104,262	\$291,170,424	\$291,148,511	\$21,913	\$3,829,576



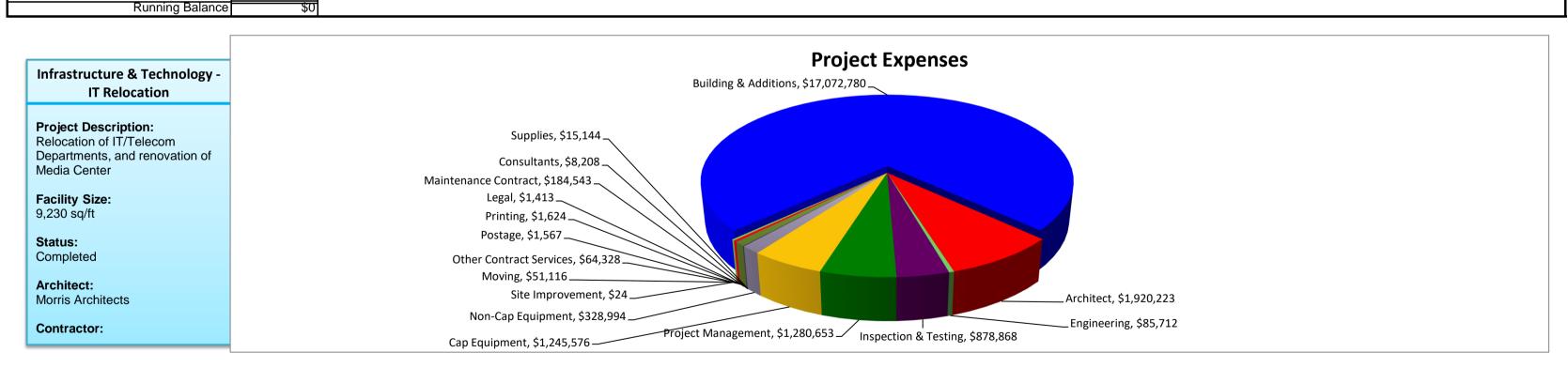
SANTA MONICA COMMUNITY COLLEGE DISTRICT Measure AA Bond Budget History as of June 30, 2023

	Project Name	Completion	Preliminary Measure AA	Measure AA Budget as of	Measure AA Budget as of	Variance	Measure AA Remaining as
	Project Name	Completion	Budget	3/31/23	6/30/23	Validifice	of 6/30/23
101	Environmental Performance - Central Plant Connections	Completed	\$12,034,042	\$10,767,251	\$10,767,251	\$0	\$0
102	Infrastructure & Technology - Information Technology Relocation	Completed	\$13,287,218	\$23,140,771	\$23,140,771	\$0	\$0
103	Media and Technology Complex - Academy Site	Completed	\$57,480,824	\$124,669,502	\$124,669,502	\$0	\$1,161,872
104	Replacement Health/PE/Fitness/ Dance Building with Central Plant	Completed	\$29,232,317	\$44,428,222	\$44,428,222	\$0	\$0
105	Drescher - Academic Modernization, Bookstore, Pico Promenade II	Completed	\$34,026,480	\$5,082	\$5,082	\$0	\$0
106	Replacement Math and Science Extension Building	July 2024	\$68,259,000	\$2,244,008	\$2,244,008	\$0	\$239,824
107	Madison East Wing Seismic Upgrade	Completed	\$6,146,000	\$30,161,852	\$30,161,852	\$0	\$0
108	Renovation of Corsair Stadium	June 2024	\$11,203,000	\$1,035,299	\$1,035,299	\$0	\$977,000
109	Career Opportunity and Advancement Center (Bundy)	Completed	\$32,384,000	\$0	\$0	\$0	\$0
110	Malibu Center	Completed	\$6,069,031	\$0	\$0	\$0	\$0
111	Business & Facilities Infrastructure	Completed	\$17,506,952	\$1,968,124	\$1,968,124	\$0	\$0
112	Master Planning, Program Management, Overhead	Completed	\$2,000,000	\$834,697	\$834,697	\$0	\$0
113	Energy Efficiency Projects	Completed	\$5,371,136	\$3,016,773	\$3,016,773	\$0	\$0
114	Community Classroom & Facility Projects	Completed	\$0	\$3,162,183	\$3,162,183	\$0	\$0
115	Real Property Acquisition	Completed	\$0	\$24,638,386	\$24,638,386	\$0	\$0
116	Roadways, Walkways, Grounds, Parking Lots, and Garages	Completed	\$0	\$2,130,670	\$2,130,670	\$0	\$0
117	Infrastructure & Technology - Technology	Completed	\$0	\$2,434,417	\$2,434,417	\$0	\$0
118	Infrastructure & Technology - Utility	Completed	\$0	\$27,753	\$27,753	\$0	\$0
119	Emergency Lighting, Fire Alarm, and Security System	Completed	\$0	\$11,515,614	\$11,515,614	\$0	\$0
120	Student Services	Completed	\$0	\$6,870,490	\$6,870,490	\$0	\$0
121	Cost of Issuance	Completed	\$0	\$498,026	\$498,026	\$0	\$0
122	Management Reserve	On-Going	\$0	\$1,446,709	\$1,446,709	\$0	\$1,446,709
123	Unissuable Bond	Completed	\$0	\$4,171	\$4,171	\$0	\$4,171
	Project Totals		\$295,000,000	\$295,000,000	\$295,000,000	\$0	\$3,829,576

SANTA MONICA COMMUNITY COLLEGE DISTRICT Measure AA Project Schedule As of June 30, 2023

	Project Name	Completion	202	20		20	21		2022	2		2023	2	024
101	Environmental Performance - Central Plant Connections	Completed												
102	Infrastructure & Technology - Information Technology Relocati	Completed												
103	Media and Technology Complex - Academy Site	Completed												
104	Replacement Health/PE/Fitness/Dance Building with Central Pla	Completed												
105	Drescher - Academic Modernization, Bookstore, Pico Promenad	Completed												
106	Replacement Math and Science Extension Building	July 2024												
107	Madison East Wing Seismic Upgrade	Completed												
108	Renovation of Corsair Stadium	December 2024												
109	Career Opportunity and Advancement Center (Bundy)	Completed												
110	Malibu Center	Completed												
111	Business & Facilities Infrastructure	Completed												
112	Master Planning, Program Management, Overhead	Completed												
113	Energy Efficiency Projects	Completed												
114	Community Classroom & Facility Projects	Completed												
115	Real Property Acquisition	Completed												
116	Roadways, Walkways, Grounds, Parking Lots, and Garages	Completed												
117	Infrastructure & Technology - Technology	Completed												
118	Infrastructure & Technology - Utility	Completed												
119	Emergency Lighting, Fire Alarm, and Security System	Completed												
120	Student Services	Completed												
121	Cost of Issuance	Completed												
122	Management Reserve	On-Going												
123	Unissuable Bond	Completed												
			In I	Plan	ning] 	I	n Cor	nstru	ctio	n			

,		1														
Projects	Budget	09/10 Final	10/11 Final	11/12 Final	12/13 Final	13/14 Final	14/15 Final	15/16 Final	16/17 Final	17/18 Final	18/19 Final	19/20 Final	20/21 Final	21/22 Final	22/23 Final	Combined Total
A A 7100060			<u> </u>								1	T				
AA 7100062	Dlant Connectiv	ono (101)														
Environmental Performance - Central	Plant Connection	, ,	ФО.		\$40 E	Φ0	C O	C O	PO	<u> </u>		ΦΩ	Ф О	ФО	Φ0	MAC
Legal Other Contract Services		\$0 \$0	\$0 \$0	\$0	\$125	\$0 \$0	\$0 \$0	\$0 \$0	\$0 \$0	\$0		\$0 \$0	\$0 \$0		\$0 \$0	\$12
		\$0 \$0	\$0 \$0	\$49,837	\$16,239 \$0	\$0 \$28	\$0 \$0	\$0 \$0	\$0 \$0	\$9,920	\$0	\$0 \$0	\$0 \$0		\$0 \$0	\$75,99
Consultants		\$0 \$0	\$0 \$0	\$0	¥ •					\$0	\$0 \$0	\$0 \$0	\$0 \$0		\$0 \$0	\$2
Building & Additions		\$0 \$0	\$0 \$205	\$0	\$361	\$729	\$640	\$1,328,592	\$6,934,044	\$446,861	\$0	\$0 \$0	\$0		\$0 \$0	\$8,711,22
Architect		\$0	\$385	\$148,311	\$176,897	\$36,256	\$0	\$0	\$0	\$0		\$0 \$0	\$0 \$0		\$0 \$0	\$377,54
Engineering Inspection & Testing		\$48,500	\$0 \$0	\$4,000 \$7,688	\$0 \$0	\$152,010	\$39,638	\$66,918	\$138,887 \$137,150	\$62,883	\$0 \$0	\$0 \$0				\$512,83
		\$0 \$0				\$0 \$64,000	\$0	\$7,310		\$4,382		\$0 \$0	\$0 \$0		\$0 \$0	\$156,52
Project Management		\$0 \$0	\$17,263	\$55,116	\$48,685	\$61,908	\$19,313	\$104,575	\$526,072	\$99,840	\$190	\$0 \$0				\$932,96
Cap Equipment		\$0 \$0	\$0 \$0	\$0 \$0	\$0 \$0	\$0 \$0	\$0 \$0	\$0 \$0	\$0 \$0	\$0 \$0		\$0 \$0	\$0 \$0		\$0 \$0	
Non-Cap Equipment Total		\$48,500	\$17,648			\$2 50,931	\$59,591					\$0 \$0	\$0 \$0			
	¢10.767.054	\$46,300	\$17,048	\$264,951	\$242,307	⊅ ∠50,931	\$59,59T	\$1,507,396	\$7,736,152	\$623,886	\$15,689	\$0	\$0	\$ U	\$0	\$10,767,25
Project Budget Less Other Funding	φ10,767,25T დ Ω															
S	φυ 															
Net Actual Measure AA Expenditures																
Running Balance	. , ,															
Running Balance	\$0															
AA 7100063		1	T			T.			1		ı					
Infrastructure & Technology - IT Reloc	cation (102)															
Supplies	cation (102)	\$0	\$0	\$965	\$8,442	\$3,137	\$2,600	\$0	\$0	\$0	\$0	\$0	\$0	\$0	\$0	\$15,14
Consultants		\$0 \$0	\$0	\$0	\$0,442	\$408	\$0	\$7,800	\$0 \$0			\$0 \$0	\$0 \$0		\$0	\$8,20
Maintenance Contract		\$0 \$0	\$0 \$0	\$0 \$0	\$0 \$0	\$107,390	\$0 \$0	\$77,074	\$79	\$0 \$0		\$0 \$0	\$0 \$0		\$0 \$0	\$184,5 ²
Legal		\$0 \$0	\$0 \$0	\$0 \$0	\$1,363	\$50	\$0 \$0	\$0	\$0			\$0 \$0	\$0 \$0		\$0 \$0	\$1,4
Printing		ΨUI	Ψ0					ΨΟ				ΨΟ	ΨU	Ψ0		
			\$0	0.2	$\cap \mathcal{P}$	\$1.624	0.2	0.2	0.2	0.2	0.2	0.2				
Ü		\$0	\$0 \$0	\$0 \$0	\$0 \$0	\$1,624 \$1,567	\$0 \$0	\$0 \$0	\$0 \$0	\$0 \$0		\$0 \$0	\$0	\$0	\$0	\$1,62
Postage		\$0 \$0	\$0	\$0	\$0	\$1,567	\$0	\$0	\$0	\$0	\$0	\$0	\$0 \$0	\$0 \$0	\$0 \$0	\$1,62 \$1,50
Postage Other Contract Services		\$0 \$0 \$0	\$0 \$0	\$0 \$2,163	\$0 \$15,259	\$1,567 \$23,356	\$0 \$0	\$0 \$19,050	\$0 \$4,500	\$0 \$0	\$0 \$0	\$0 \$0	\$0 \$0 \$0	\$0 \$0 \$0	\$0 \$0 \$0	\$1,62 \$1,56 \$64,32
Postage Other Contract Services Moving		\$0 \$0 \$0 \$0	\$0 \$0 \$0	\$0 \$2,163 \$0	\$0 \$15,259 \$577	\$1,567 \$23,356 \$266	\$0 \$0 \$27,655	\$0 \$19,050 \$22,618	\$0 \$4,500 \$0	\$0 \$0 \$0	\$0 \$0 \$0	\$0 \$0 \$0	\$0 \$0 \$0 \$0	\$0 \$0 \$0 \$0	\$0 \$0 \$0 \$0	\$1,62 \$1,56 \$64,32 \$51,1
Postage Other Contract Services Moving Site Improvement		\$0 \$0 \$0 \$0 \$0	\$0 \$0 \$0 \$0	\$0 \$2,163 \$0 \$0	\$0 \$15,259 \$577 \$24	\$1,567 \$23,356 \$266 \$0	\$0 \$0 \$27,655 \$0	\$0 \$19,050 \$22,618 \$0	\$0 \$4,500 \$0 \$0	\$0 \$0 \$0 \$0	\$0 \$0 \$0 \$0	\$0 \$0 \$0 \$0	\$0 \$0 \$0 \$0 \$0	\$0 \$0 \$0 \$0 \$0	\$0 \$0 \$0 \$0 \$0	\$1,62 \$1,56 \$64,32 \$51,11
Postage Other Contract Services Moving Site Improvement Building & Additions		\$0 \$0 \$0 \$0 \$0 \$0	\$0 \$0 \$0 \$0 \$0	\$0 \$2,163 \$0 \$0 \$0	\$0 \$15,259 \$577 \$24 \$1,767,083	\$1,567 \$23,356 \$266 \$0 \$9,667,362	\$0 \$0 \$27,655 \$0 \$4,288,987	\$0 \$19,050 \$22,618 \$0 \$1,203,916	\$0 \$4,500 \$0 \$0 \$165,229	\$0 \$0 \$0 \$0 -\$19,798	\$0 \$0 \$0 \$0 \$0	\$0 \$0 \$0 \$0 \$0	\$0 \$0 \$0 \$0 \$0 \$0	\$0 \$0 \$0 \$0 \$0 \$0	\$0 \$0 \$0 \$0 \$0 \$0	\$1,62 \$1,56 \$64,32 \$51,17 \$2 \$17,072,78
Postage Other Contract Services Moving Site Improvement Building & Additions Architect		\$0 \$0 \$0 \$0 \$0 \$0 \$105,049	\$0 \$0 \$0 \$0 \$0 \$0 \$482,261	\$0 \$2,163 \$0 \$0 \$0 \$505,580	\$0 \$15,259 \$577 \$24 \$1,767,083 \$183,181	\$1,567 \$23,356 \$266 \$0 \$9,667,362 \$287,201	\$0 \$0 \$27,655 \$0 \$4,288,987 \$236,860	\$0 \$19,050 \$22,618 \$0 \$1,203,916 \$120,091	\$0 \$4,500 \$0 \$0 \$165,229 \$0	\$0 \$0 \$0 \$0 -\$19,798	\$0 \$0 \$0 \$0 \$0 \$0	\$0 \$0 \$0 \$0 \$0 \$0	\$0 \$0 \$0 \$0 \$0 \$0 \$0	\$0 \$0 \$0 \$0 \$0 \$0 \$0	\$0 \$0 \$0 \$0 \$0 \$0 \$0	\$1,62 \$1,56 \$64,32 \$51,11 \$2 \$17,072,78 \$1,920,22
Postage Other Contract Services Moving Site Improvement Building & Additions Architect Engineering		\$0 \$0 \$0 \$0 \$0 \$0 \$105,049 \$0	\$0 \$0 \$0 \$0 \$0 \$0 \$482,261 \$0	\$0 \$2,163 \$0 \$0 \$0 \$505,580 \$10,037	\$0 \$15,259 \$577 \$24 \$1,767,083 \$183,181 \$11,065	\$1,567 \$23,356 \$266 \$0 \$9,667,362 \$287,201 \$17,147	\$0 \$0 \$27,655 \$0 \$4,288,987 \$236,860 \$19,512	\$0 \$19,050 \$22,618 \$0 \$1,203,916 \$120,091 \$25,994	\$0 \$4,500 \$0 \$0 \$165,229 \$0 \$1,956	\$0 \$0 \$0 \$0 -\$19,798 \$0 \$0	\$0 \$0 \$0 \$0 \$0 \$0 \$0 \$0	\$0 \$0 \$0 \$0 \$0 \$0 \$0	\$0 \$0 \$0 \$0 \$0 \$0 \$0 \$0	\$0 \$0 \$0 \$0 \$0 \$0 \$0 \$0	\$0 \$0 \$0 \$0 \$0 \$0 \$0 \$0	\$1,62 \$1,56 \$64,32 \$51,17 \$2 \$17,072,78 \$1,920,22 \$85,77
Postage Other Contract Services Moving Site Improvement Building & Additions Architect Engineering Inspection & Testing		\$0 \$0 \$0 \$0 \$0 \$0 \$105,049 \$0 \$10,291	\$0 \$0 \$0 \$0 \$0 \$0 \$482,261 \$0 \$8,793	\$0 \$2,163 \$0 \$0 \$0 \$505,580 \$10,037 \$21,449	\$0 \$15,259 \$577 \$24 \$1,767,083 \$183,181 \$11,065 \$137,523	\$1,567 \$23,356 \$266 \$0 \$9,667,362 \$287,201 \$17,147 \$499,982	\$0 \$0 \$27,655 \$0 \$4,288,987 \$236,860 \$19,512 \$200,262	\$0 \$19,050 \$22,618 \$0 \$1,203,916 \$120,091 \$25,994 \$568	\$0 \$4,500 \$0 \$0 \$165,229 \$0 \$1,956 \$0	\$0 \$0 \$0 \$0 -\$19,798 \$0 \$0	\$0 \$0 \$0 \$0 \$0 \$0 \$0 \$0 \$0	\$0 \$0 \$0 \$0 \$0 \$0 \$0 \$0	\$0 \$0 \$0 \$0 \$0 \$0 \$0 \$0 \$0	\$0 \$0 \$0 \$0 \$0 \$0 \$0 \$0 \$0	\$0 \$0 \$0 \$0 \$0 \$0 \$0 \$0 \$0	\$1,62 \$1,56 \$64,32 \$51,17 \$2 \$17,072,78 \$1,920,22 \$85,77
Postage Other Contract Services Moving Site Improvement Building & Additions Architect Engineering Inspection & Testing Project Management		\$0 \$0 \$0 \$0 \$0 \$0 \$105,049 \$0 \$10,291 \$33,460	\$0 \$0 \$0 \$0 \$0 \$0 \$482,261 \$0 \$8,793 \$76,290	\$0 \$2,163 \$0 \$0 \$0 \$505,580 \$10,037 \$21,449 \$84,991	\$0 \$15,259 \$577 \$24 \$1,767,083 \$183,181 \$11,065 \$137,523 \$331,754	\$1,567 \$23,356 \$266 \$0 \$9,667,362 \$287,201 \$17,147 \$499,982 \$431,730	\$0 \$0 \$27,655 \$0 \$4,288,987 \$236,860 \$19,512 \$200,262 \$297,951	\$0 \$19,050 \$22,618 \$0 \$1,203,916 \$120,091 \$25,994 \$568 \$22,978	\$0 \$4,500 \$0 \$0 \$165,229 \$0 \$1,956 \$0 \$1,500	\$0 \$0 \$0 \$0 -\$19,798 \$0 \$0 \$0	\$0 \$0 \$0 \$0 \$0 \$0 \$0 \$0 \$0	\$0 \$0 \$0 \$0 \$0 \$0 \$0 \$0 \$0	\$0 \$0 \$0 \$0 \$0 \$0 \$0 \$0 \$0	\$0 \$0 \$0 \$0 \$0 \$0 \$0 \$0 \$0	\$0 \$0 \$0 \$0 \$0 \$0 \$0 \$0 \$0 \$0	\$1,62 \$1,56 \$64,32 \$51,17 \$2 \$17,072,78 \$1,920,22 \$85,77 \$878,86 \$1,280,65
Postage Other Contract Services Moving Site Improvement Building & Additions Architect Engineering Inspection & Testing Project Management Cap Equipment		\$0 \$0 \$0 \$0 \$0 \$0 \$105,049 \$0 \$10,291 \$33,460 \$0	\$0 \$0 \$0 \$0 \$0 \$482,261 \$0 \$8,793 \$76,290 \$0	\$0 \$2,163 \$0 \$0 \$0 \$505,580 \$10,037 \$21,449 \$84,991 \$0	\$0 \$15,259 \$577 \$24 \$1,767,083 \$183,181 \$11,065 \$137,523 \$331,754 \$29,422	\$1,567 \$23,356 \$266 \$0 \$9,667,362 \$287,201 \$17,147 \$499,982 \$431,730 \$645,830	\$0 \$0 \$27,655 \$0 \$4,288,987 \$236,860 \$19,512 \$200,262 \$297,951 -\$29,090	\$0 \$19,050 \$22,618 \$0 \$1,203,916 \$120,091 \$25,994 \$568 \$22,978 \$589,604	\$0 \$4,500 \$0 \$0 \$165,229 \$0 \$1,956 \$0 \$1,500 \$9,811	\$0 \$0 \$0 \$0 -\$19,798 \$0 \$0 \$0	\$0 \$0 \$0 \$0 \$0 \$0 \$0 \$0 \$0 \$0	\$0 \$0 \$0 \$0 \$0 \$0 \$0 \$0 \$0	\$0 \$0 \$0 \$0 \$0 \$0 \$0 \$0 \$0 \$0	\$0 \$0 \$0 \$0 \$0 \$0 \$0 \$0 \$0	\$0 \$0 \$0 \$0 \$0 \$0 \$0 \$0 \$0 \$0	\$1,62 \$1,56 \$64,32 \$51,17 \$2 \$17,072,78 \$1,920,22 \$85,77 \$878,86 \$1,280,65 \$1,245,57
Postage Other Contract Services Moving Site Improvement Building & Additions Architect Engineering Inspection & Testing Project Management Cap Equipment Non-Cap Equipment		\$0 \$0 \$0 \$0 \$0 \$0 \$105,049 \$0 \$10,291 \$33,460 \$0	\$0 \$0 \$0 \$0 \$0 \$482,261 \$0 \$8,793 \$76,290 \$0 \$0	\$0 \$2,163 \$0 \$0 \$505,580 \$10,037 \$21,449 \$84,991 \$0 \$0	\$0 \$15,259 \$577 \$24 \$1,767,083 \$183,181 \$11,065 \$137,523 \$331,754 \$29,422 \$18,344	\$1,567 \$23,356 \$266 \$0 \$9,667,362 \$287,201 \$17,147 \$499,982 \$431,730 \$645,830 \$10,852	\$0 \$27,655 \$0 \$4,288,987 \$236,860 \$19,512 \$200,262 \$297,951 -\$29,090 \$277,219	\$0 \$19,050 \$22,618 \$0 \$1,203,916 \$120,091 \$25,994 \$568 \$22,978 \$589,604 \$1,891	\$0 \$4,500 \$0 \$0 \$165,229 \$0 \$1,956 \$0 \$1,500 \$9,811 \$20,689	\$0 \$0 \$0 \$0 -\$19,798 \$0 \$0 \$0 \$0	\$0 \$0 \$0 \$0 \$0 \$0 \$0 \$0 \$0 \$0	\$0 \$0 \$0 \$0 \$0 \$0 \$0 \$0 \$0 \$0	\$0 \$0 \$0 \$0 \$0 \$0 \$0 \$0 \$0 \$0 \$0	\$0 \$0 \$0 \$0 \$0 \$0 \$0 \$0 \$0 \$0	\$0 \$0 \$0 \$0 \$0 \$0 \$0 \$0 \$0 \$0	\$1,62 \$1,56 \$64,32 \$51,1 \$2 \$17,072,78 \$1,920,22 \$85,7 \$878,86 \$1,280,65 \$1,245,5 \$328,99
Postage Other Contract Services Moving Site Improvement Building & Additions Architect Engineering Inspection & Testing Project Management Cap Equipment Non-Cap Equipment Total	\$23 160 560	\$0 \$0 \$0 \$0 \$0 \$0 \$105,049 \$0 \$10,291 \$33,460 \$0 \$0 \$148,800	\$0 \$0 \$0 \$0 \$0 \$482,261 \$0 \$8,793 \$76,290 \$0 \$0	\$0 \$2,163 \$0 \$0 \$505,580 \$10,037 \$21,449 \$84,991 \$0 \$0	\$0 \$15,259 \$577 \$24 \$1,767,083 \$183,181 \$11,065 \$137,523 \$331,754 \$29,422 \$18,344	\$1,567 \$23,356 \$266 \$0 \$9,667,362 \$287,201 \$17,147 \$499,982 \$431,730 \$645,830	\$0 \$27,655 \$0 \$4,288,987 \$236,860 \$19,512 \$200,262 \$297,951 -\$29,090 \$277,219	\$0 \$19,050 \$22,618 \$0 \$1,203,916 \$120,091 \$25,994 \$568 \$22,978 \$589,604 \$1,891	\$0 \$4,500 \$0 \$0 \$165,229 \$0 \$1,956 \$0 \$1,500 \$9,811 \$20,689	\$0 \$0 \$0 \$0 -\$19,798 \$0 \$0 \$0 \$0	\$0 \$0 \$0 \$0 \$0 \$0 \$0 \$0 \$0 \$0	\$0 \$0 \$0 \$0 \$0 \$0 \$0 \$0 \$0	\$0 \$0 \$0 \$0 \$0 \$0 \$0 \$0 \$0 \$0 \$0	\$0 \$0 \$0 \$0 \$0 \$0 \$0 \$0 \$0 \$0	\$0 \$0 \$0 \$0 \$0 \$0 \$0 \$0 \$0 \$0	\$1,62 \$1,56 \$64,32 \$51,17 \$2 \$17,072,78 \$1,920,22 \$85,77 \$878,86 \$1,280,65 \$1,245,57 \$328,98
Postage Other Contract Services Moving Site Improvement Building & Additions Architect Engineering Inspection & Testing Project Management Cap Equipment Non-Cap Equipment Total Project Budget		\$0 \$0 \$0 \$0 \$0 \$0 \$105,049 \$0 \$10,291 \$33,460 \$0 \$0 \$148,800 **Received	\$0 \$0 \$0 \$0 \$0 \$482,261 \$0 \$8,793 \$76,290 \$0 \$0 \$567,344	\$0 \$2,163 \$0 \$0 \$505,580 \$10,037 \$21,449 \$84,991 \$0 \$0 \$625,185	\$0 \$15,259 \$577 \$24 \$1,767,083 \$183,181 \$11,065 \$137,523 \$331,754 \$29,422 \$18,344	\$1,567 \$23,356 \$266 \$0 \$9,667,362 \$287,201 \$17,147 \$499,982 \$431,730 \$645,830 \$10,852	\$0 \$27,655 \$0 \$4,288,987 \$236,860 \$19,512 \$200,262 \$297,951 -\$29,090 \$277,219	\$0 \$19,050 \$22,618 \$0 \$1,203,916 \$120,091 \$25,994 \$568 \$22,978 \$589,604 \$1,891	\$0 \$4,500 \$0 \$0 \$165,229 \$0 \$1,956 \$0 \$1,500 \$9,811 \$20,689	\$0 \$0 \$0 \$0 -\$19,798 \$0 \$0 \$0 \$0	\$0 \$0 \$0 \$0 \$0 \$0 \$0 \$0 \$0 \$0	\$0 \$0 \$0 \$0 \$0 \$0 \$0 \$0 \$0 \$0	\$0 \$0 \$0 \$0 \$0 \$0 \$0 \$0 \$0 \$0 \$0	\$0 \$0 \$0 \$0 \$0 \$0 \$0 \$0 \$0 \$0	\$0 \$0 \$0 \$0 \$0 \$0 \$0 \$0 \$0 \$0	\$1,62 \$1,56 \$64,32 \$51,17 \$2 \$17,072,78 \$1,920,22 \$85,77 \$878,86 \$1,280,65 \$1,245,57 \$328,99
Postage Other Contract Services Moving Site Improvement Building & Additions Architect Engineering Inspection & Testing Project Management Cap Equipment Non-Cap Equipment Total Project Budget Less Other Funding	\$19,798	\$0 \$0 \$0 \$0 \$0 \$0 \$105,049 \$0 \$10,291 \$33,460 \$0 \$148,800 Received \$19,798	\$0 \$0 \$0 \$0 \$0 \$482,261 \$0 \$8,793 \$76,290 \$0 \$0 \$567,344	\$0 \$2,163 \$0 \$0 \$505,580 \$10,037 \$21,449 \$84,991 \$0 \$0 \$625,185	\$0 \$15,259 \$577 \$24 \$1,767,083 \$183,181 \$11,065 \$137,523 \$331,754 \$29,422 \$18,344 \$2,504,035	\$1,567 \$23,356 \$266 \$0 \$9,667,362 \$287,201 \$17,147 \$499,982 \$431,730 \$645,830 \$10,852	\$0 \$27,655 \$0 \$4,288,987 \$236,860 \$19,512 \$200,262 \$297,951 -\$29,090 \$277,219	\$0 \$19,050 \$22,618 \$0 \$1,203,916 \$120,091 \$25,994 \$568 \$22,978 \$589,604 \$1,891	\$0 \$4,500 \$0 \$0 \$165,229 \$0 \$1,956 \$0 \$1,500 \$9,811 \$20,689	\$0 \$0 \$0 \$0 -\$19,798 \$0 \$0 \$0 \$0	\$0 \$0 \$0 \$0 \$0 \$0 \$0 \$0 \$0 \$0	\$0 \$0 \$0 \$0 \$0 \$0 \$0 \$0 \$0 \$0	\$0 \$0 \$0 \$0 \$0 \$0 \$0 \$0 \$0 \$0 \$0	\$0 \$0 \$0 \$0 \$0 \$0 \$0 \$0 \$0 \$0	\$0 \$0 \$0 \$0 \$0 \$0 \$0 \$0 \$0 \$0	\$1,62 \$1,56 \$64,32 \$51,17 \$2 \$17,072,78 \$1,920,22 \$85,77 \$878,86 \$1,280,65 \$1,245,57 \$328,99
Postage Other Contract Services Moving Site Improvement Building & Additions Architect Engineering Inspection & Testing Project Management Cap Equipment Non-Cap Equipment Total Project Budget Less Other Funding	\$19,798 \$23,140,771	\$0 \$0 \$0 \$0 \$0 \$0 \$105,049 \$0 \$10,291 \$33,460 \$0 \$148,800 Received \$19,798	\$0 \$0 \$0 \$0 \$0 \$482,261 \$0 \$8,793 \$76,290 \$0 \$0 \$567,344	\$0 \$2,163 \$0 \$0 \$505,580 \$10,037 \$21,449 \$84,991 \$0 \$0 \$625,185	\$0 \$15,259 \$577 \$24 \$1,767,083 \$183,181 \$11,065 \$137,523 \$331,754 \$29,422 \$18,344 \$2,504,035	\$1,567 \$23,356 \$266 \$0 \$9,667,362 \$287,201 \$17,147 \$499,982 \$431,730 \$645,830 \$10,852	\$0 \$27,655 \$0 \$4,288,987 \$236,860 \$19,512 \$200,262 \$297,951 -\$29,090 \$277,219	\$0 \$19,050 \$22,618 \$0 \$1,203,916 \$120,091 \$25,994 \$568 \$22,978 \$589,604 \$1,891	\$0 \$4,500 \$0 \$0 \$165,229 \$0 \$1,956 \$0 \$1,500 \$9,811 \$20,689	\$0 \$0 \$0 \$0 -\$19,798 \$0 \$0 \$0 \$0	\$0 \$0 \$0 \$0 \$0 \$0 \$0 \$0 \$0 \$0	\$0 \$0 \$0 \$0 \$0 \$0 \$0 \$0 \$0 \$0	\$0 \$0 \$0 \$0 \$0 \$0 \$0 \$0 \$0 \$0 \$0	\$0 \$0 \$0 \$0 \$0 \$0 \$0 \$0 \$0 \$0	\$0 \$0 \$0 \$0 \$0 \$0 \$0 \$0 \$0 \$0	\$1,62 \$1,56 \$64,32 \$51,17 \$2 \$17,072,78 \$1,920,22 \$85,77 \$878,86 \$1,280,65 \$1,245,57 \$328,99



Projects	Budget	09/10 Final	10/11 Final	11/12 Final	12/13 Final	13/14 Final	14/15 Final	15/16 Final	16/17 Final	17/18 Final	18/19 Final	19/20 Final	20/21 Final	21/22 Final	22/23 Final	Combined Totals
•	<u> </u>			<u> </u>		•				•				•		
AA 7100061																
Media and Technology Complex - Aca	ademy Site (103	3)														
Consultants		\$0	\$0	\$20,675	\$12,576	\$9,488	\$7,789	\$2,102	\$0		\$0	\$0	\$0		\$0	\$65,551
Supplies		\$0	\$0	\$0	\$19,481	\$1,048	\$289	\$0	\$9,251	\$40,519	\$937	\$0	\$0	\$0	\$0	\$71,525
Maintenance Contract		\$0	\$0		\$0	\$0	\$0	\$0	\$15,922	\$23,561	\$0	\$0	\$0	T -	\$0	\$39,483
Legal		\$16,903	\$0	\$7,958	\$43,363	\$5,066	\$26,186	\$49,155	\$15,435	\$36,221	\$26,991	\$121,256	\$100,053	\$200,783	\$169,704	\$819,072
Software Support		\$0	\$0	\$0	\$1,982	\$0	\$0	\$0	\$6,548	\$6,975	\$0	\$0	\$0	T -	\$0	\$15,505
Service Fee		\$0	\$0	\$0	\$0	\$0	\$0	\$0	\$17,000	\$0	\$0	\$0	\$0		\$0	\$17,000
Other Contract Services		\$3,993	\$5,763	\$13,456	\$39,188	\$0	\$0	\$5,853	\$22,622		\$7,690	\$7,550	\$0		\$0	\$124,743
Moving Expenses		\$0	\$0	\$0	\$38,756	\$0	\$0	¥ •	\$0	\$97,543	\$17,556	\$0	\$0		\$0	\$153,855
Site Improvement		\$0	\$0	\$0	\$100,505	\$664	\$606	\$476	\$622	\$526	\$0	\$526	\$0		\$0	\$103,925
Building & Additions		\$0	\$538		\$3,543,657		\$17,734,534	\$23,465,347	. , ,	. , ,	\$219,234	\$626,512	-\$67,164		\$0	\$100,657,570
Architect		\$2,097,553		\$295,753	\$265,481	\$778,015	\$517,794	\$1,048,935	\$991,386	\$869,801	\$151,886	\$43,416	\$90,690	\$240,094	-\$1,327,000	\$8,572,392
Engineering		\$16,459	\$29,293	\$9,102	\$29,223	\$8,203	\$72,993	\$118,368	\$72,786	\$51,971	\$37,259	\$0	\$0		\$0	\$445,657
Inspection & Testing		\$64,905	\$27,527	\$123,842	\$235,287	\$563,746	\$1,381,801		\$525,264		\$27,210	\$1,212	\$0		\$0	\$3,800,005
Project Management		\$121,786	\$233,826	\$269,249	\$506,917	\$800,315	\$930,115	\$1,207,850	\$1,121,670	\$859,779	\$50,681	\$27,825	\$2,450		\$2,188	\$6,134,649
Cap Equipment		\$0	\$0	\$0	\$186,301	\$0	\$0	\$0	\$0	\$1,458,273	\$6,604	\$0	\$0		\$0	\$1,651,178
Non-Cap Equipment		\$0	\$0	\$0	\$10,782	\$0	\$0	\$0	\$326,845		\$7,167	\$0	\$0		\$0	\$835,520
Total		\$2,321,599	\$2,805,534	\$2,238,694	\$5,033,499	\$13,987,159	\$20,672,105	\$26,540,059	\$19,392,902	\$29,722,772	\$553,215	\$828,296	\$126,029	\$440,877	-\$1,155,109	\$123,507,630
	\$131,504,893	Received														
Less Other Funding*		\$6,835,391	* Other Fund													
	\$124,669,502				3,412 received	l										
Actual Measure AA Expenditures			2) Edison \$3	1,979.48 recei	ved											
Running Balance	\$1,161,872															



Project Description:

Renovation and new extension to the existing building, new building for KCRW, and a new parking structure

Facility Size: Building - 116,000 sq/ft Parking Structure - 450 spaces

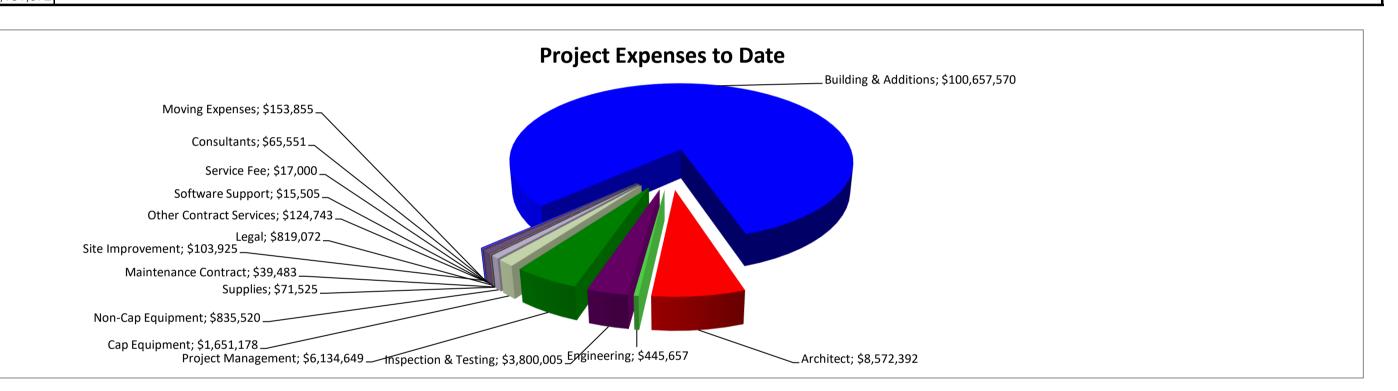
Status: Completed

Architect:

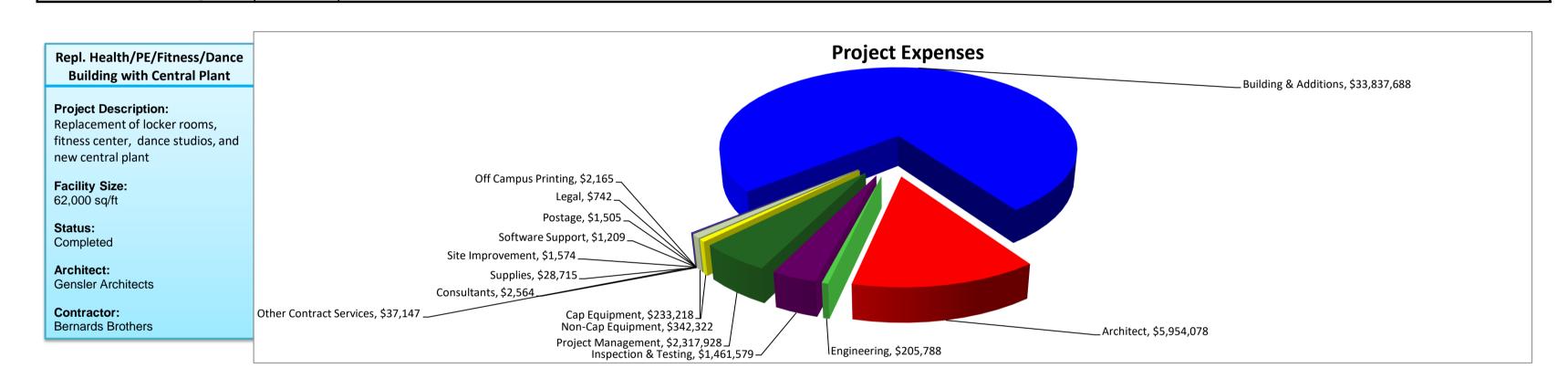
Clive Wilkinson Architects

Contractor:

H.B. Parkco Construction



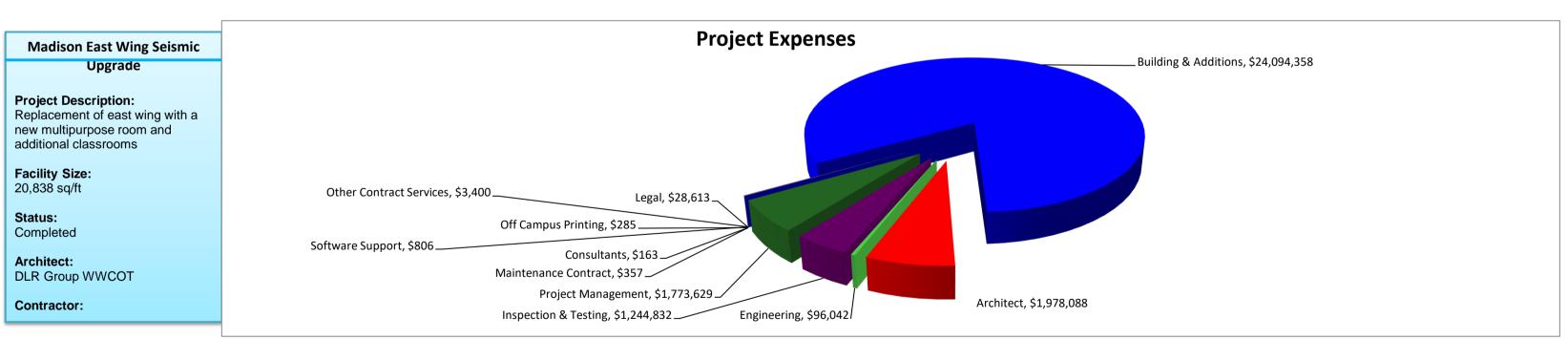
Projects	Budget	09/10 Final	10/11 Final	11/12 Final	12/13 Final	13/14 Final	14/15 Final	15/16 Final	16/17 Final	17/18 Final	18/19 Final	19/20 Final	20/21 Final	21/22 Final	22/23 Final	Combined Totals
•				<u> </u>		•		<u> </u>								
AA 7100060																
Repl. Health/PE/Fitness/Dance Building	ng with Central	Plant (104)														
Consultants		\$0	\$0	\$0	\$14	\$62	\$2,304	\$184	\$0	\$0		\$0	\$0		\$0	\$2,564
Supplies		\$0	\$0	\$0	\$0	\$7,089	\$195	\$484	\$20,947	\$0	\$0	\$0	\$0	\$0	\$0	\$28,715
Legal		\$0	\$0	\$0	\$0	\$0	\$0	\$663	\$80	\$0	\$0	\$0	\$0		\$0	\$742
Software Support		\$0	\$0	\$0	\$0	\$0	\$0	\$0	\$1,209	\$0		\$0	\$0		\$0	\$1,209
Site Improvement		\$0	\$0	\$0	\$0	\$0	\$559	\$440	\$575	\$0	\$0	\$0	\$0	\$0	\$0	\$1,574
Off Campus Printing		\$0	\$0	\$0	\$0	\$0	\$2,165	\$0	\$0	\$0	\$0	\$0	\$0	\$0	\$0	\$2,165
Postage		\$0	\$0	\$0	\$0	\$0	\$1,505	\$0	\$0	\$0	\$0	\$0	\$0	\$0	\$0	\$1,505
Other Contract Services		\$120	\$38	\$112	\$32,634	\$0	\$1,019	\$581	\$0	\$2,644	\$0	\$0	\$0	\$0	\$0	\$37,147
Building & Additions		\$0	\$0	\$0	\$817	\$4,188	\$1,623	\$13,783,023	\$14,880,829	\$5,315,393	-\$148,184	\$0	\$0	\$0	\$0	\$33,837,688
Architect		\$256,076	\$1,568,564	\$1,790,207	\$518,973	\$177,583	\$364,853	\$585,900	\$373,345	\$210,312	\$108,264	\$0	\$0	\$0	\$0	\$5,954,078
Engineering		\$0	\$8,507	\$31,650	\$7,871	\$6,529	\$9,276	\$76,712	\$51,025	\$11,318	\$2,900	\$0	\$0	\$0	\$0	\$205,788
Inspection & Testing		\$36,892	\$490	\$21,150	\$1,285	\$360	\$133,756	\$846,765	\$358,724	\$60,826	\$1,330	\$0	\$0	\$0	\$0	\$1,461,579
Project Management		\$34,968	\$113,379	\$118,783	\$94,768	\$108,528	\$463,418	\$564,240	\$487,065	\$312,539	\$20,242	\$0	\$0		\$0	
Cap Equipment		\$0	\$0	\$0	\$0	\$0	\$0	\$0	\$164,793	\$68,425	\$0	\$0	\$0	\$0	\$0	\$233,218
Non-Cap Equipment		\$0	\$0	\$0	\$0	\$0	\$9,015	\$0	\$206,229	\$127,078	\$0	\$0	\$0	\$0	\$0	\$342,322
Total		\$328,056	\$1,690,978	\$1,961,901	\$656,362	\$304,338	\$989,689	\$15,858,991	\$16,544,820	\$6,108,535	-\$15,448	\$0	\$0	\$0	\$0	
Project Budget	\$56,240,452			<u>.</u>												
Less Other Funding*	\$11,812,230		* Other Fund													
Net	\$44,428,222		1) Measure S	5 - \$11,603,38	3 allocated											
Actual Measure AA Expenditures	\$44,428,222		2) SCE \$190	,847.28, Gas (Co. \$18,000 rec	eived										
Running Balance	\$0															



Projects	Budget	09/10 Final	10/11 Final	11/12 Final	12/13 Final	13/14 Final	14/15 Final	15/16 Final	16/17 Final	17/18 Final	18/19 Final	19/20 Final	20/21 Final	21/22 Final	22/23	Combined Totals
AA 7100065																
Drescher - Academic Modernization, E	Bookstore, Picc	o Promenade (1	05)													
Legal		\$0	\$0	\$0	\$0	\$0	\$0	\$0	\$0	\$0	\$0	\$0	\$0	\$0	\$0	\$0
Other Contract Services		\$0	\$0	\$0	\$0	\$0	\$0	\$0	\$0		\$0	\$0	\$0	\$0	\$0	\$0
Site Acquisition		\$0	\$0	\$0	\$0	\$0	\$0	\$0	\$0	\$0	\$0	\$0	\$0	\$0	\$0	\$0
Inspection & Testing		\$0	\$0	\$0	\$0	\$0	\$0	\$0	\$0	\$0	\$0	\$0	\$0	\$0	\$0	\$0
Project Management		\$0	\$0	\$5,082	\$0	\$0	\$0	\$0	\$0	\$0	\$0	\$0	\$0		\$0	\$5,082
Total		\$0	\$0	\$5,082	\$0	\$0	\$0	\$0	\$0	\$0	\$0	\$0	\$0	\$0	\$0	\$5,082
Project Budget	\$13,005,082															
Less Other Funding	\$13,000,000		* Other Fund	ing Source:												
Net			1) Measure V	′ 13,000,000 a	allocated											
Actual Measure AA Expenditures	\$5,082															
Running Balance	\$0															

Projects	Budget	09/10 Final	10/11 Final	11/12 Final	12/13 Final	13/14 Final	14/15 Final	15/16 Final	16/17 Final	17/18 Final	18/19 Final	19/20 Final	20/21 Final	21/22 Final	22/23 Final	Combined Totals
AA 7100090																
Replacement Math and Science Exter	sion Building (106)														
Legal		\$0	\$0	\$0	\$0			\$0	\$0		\$0	\$0	\$0	\$0	\$0	\$0
Other Contract Services		\$0	\$0	\$0	\$0	\$0	\$0	\$0	\$0	\$1,525	\$0	\$0	\$0	\$0	\$0	\$1,525
Site Acquisition		\$0	\$0	\$0	\$0	\$0	\$0	\$0	\$0	\$0	\$0	\$0	\$0	\$0	\$0	\$0
Building & Additions		\$0	\$0	\$0	\$0			\$0	\$0	\$4,796	\$0	\$0	\$0		\$0	\$4,796
Architect		\$0	\$0	\$0	\$0	\$0	\$0	\$0	\$0	\$1,787,824	-\$94,695	\$0	\$0	\$0	\$0	\$1,693,130
Engineering		\$0	\$0	\$0	\$0	\$0	\$0	\$0	\$0	\$0	\$0	\$0	\$0	\$0	\$0	\$0
Inspection & Testing		\$0	\$0	\$0	\$0	\$0	\$0	\$0	\$0		\$0	\$0	\$0		\$0	\$70,223
Project Management		\$0	\$0	\$0	\$0				\$800		\$0	\$0	\$0		\$0	\$234,510
Total		\$0	\$0	\$0	\$0	\$4,950	\$0	\$0	\$800	\$2,093,128	-\$94,695	\$0	\$0	\$0	\$0	\$2,004,184
Project Budget																
Less Other Funding																
Net	+-, ,		1) Measure L	J \$308,336 2)	Measure V \$	82,317,992 allo ed	cated									
Actual Measure AA Expenditures			3) State of C	alifornia \$40,0	88,000 allocat	ed										
Running Balance	\$239,824															

AA 7100047																
Madison East Wing Seismic Upgrade ((107)															
Supplies		\$0	\$0	\$0	\$0	\$0	\$0	\$0	\$6,197	\$0	\$0	\$0	\$0	\$0	\$0	\$6,197
Consultants		\$0	\$0	\$0	\$0	\$135	\$28	\$0	\$0	\$0	\$0	\$0	\$0	\$0	\$0	\$163
Off Campus Printing		\$0	\$0	\$0	\$0	\$0	\$285	\$0	\$0	\$0	\$0	\$0	\$0	\$0	\$0	\$285
Maintenance Contract		\$0	\$0	\$0	\$0	\$0	\$0	\$0	\$357	\$0	\$0	\$0	\$0	\$0	\$0	\$357
Legal		\$0	\$0	\$0	\$0	\$0	\$0	\$0	\$7,579	\$11,822	\$8,263	\$950	\$0	\$0	\$0	\$28,613
Software Support		\$0	\$0	\$0	\$0	\$0	\$0	\$0	\$806	\$0	\$0	\$0	\$0	\$0	\$0	\$806
Other Contract Services		\$0	\$364	\$997	\$0	\$0	· /	\$711	\$0	\$0	\$0	\$0	\$0	\$0	\$0	\$3,400
Building & Additions		\$0	\$656	\$312,643	\$0	\$4,248	\$6,030,371	\$8,829,626	\$4,949,223		\$0	\$0	\$0	\$0	\$0	\$24,094,358
Architect		\$76,073	\$398,050	\$550,589	\$65,444	\$57,480	\$199,100	\$404,764	\$122,764	\$103,824	\$0	\$0	\$0	\$0	\$0	\$1,978,088
Engineering		\$0	\$0	\$10,707	\$778	\$0	\$13,792	\$33,184	\$37,491	\$90	\$0	\$0	\$0	\$0	\$0	\$96,042
Inspection & Testing		\$0	\$19,848	\$16,752	\$3,036	\$5,851	\$676,323	\$405,443	\$112,876		\$0	\$0	\$0	\$0	\$0	\$1,244,832
Project Management		\$5,557	\$128,878	\$112,573	\$67,447	\$118,242	\$494,874	\$481,165	\$322,379	\$31,230	\$11,286	\$0	\$0	\$0	\$0	\$1,773,629
Cap Equipment		\$0	\$0	\$30,603	\$0	\$0	\$0	\$0	\$537,627	\$0	\$0	\$0	\$0	\$0	\$0	\$568,230
Non-Cap Equipment		\$0	\$0	\$71,827	\$9,788	\$0	\$0	\$0	\$285,236	\$0	\$0	\$0	\$0	\$0	\$0	\$366,851
Total		\$81,630	\$547,796	\$1,106,691	\$146,492	\$185,956	\$7,416,101	\$10,154,894	\$6,382,534	\$4,119,259	\$19,549	\$950	\$0	\$0	\$0	\$30,161,852
Project Budget	\$30,161,852															
Less Other Funding	\$0															
Net	\$30,161,852															
Actual Measure AA Expenditures	\$30,161,852															
Running Balance	\$0															



Projects	Budget	09/10 Final	10/11 Final	11/12 Final	12/13 Final	13/14 Final	14/15 Final	15/16 Final	16/17 Final	17/18 Final	18/19 Final	19/20 Final	20/21 Final	21/22 Final	22/23 Final	Combined Totals
A 4 7 4 0 0 0 0 0	-												7	1		
AA 7100068																
Renovation to Corsair Stadium (108)																
Other Contract Services		\$0	\$0	\$0	\$0	\$0	\$0	\$0	\$0	\$0	\$0	\$0	\$0	\$0	\$0	\$0
Building & Additions		\$0	\$0	\$0	\$0	\$0	\$0	\$0	\$0	\$0	\$0	\$0	\$0	\$0	\$0	\$0
Architect		\$0	\$30,759	\$0	\$0	\$0	\$0	\$0	\$0	\$0	\$0	\$0	\$0	\$0	\$23,000	\$53,759
Engineering		\$0	\$0	\$0	\$0	\$0	\$0	\$0	\$0	\$0	\$0	\$0	\$0	\$0	\$0	\$0
Inspection & Testing		\$0	\$0	\$0	\$0	\$0	\$0	\$0	\$0	\$0	\$0	\$0	\$0	\$0	\$0	\$0
Project Management		\$0	\$4,540	\$0	\$0	\$0	\$0	\$0	\$0	\$0	\$0	\$0	\$0	\$0	\$0	\$4,540
Total		\$0	\$35,299	\$0	\$0	\$0	\$0	\$0	\$0	\$0	\$0	\$0	\$0	\$0	\$23,000	\$58,299
Project Budget	\$1,035,299															
Less Other Funding	\$0															
Net	\$1,035,299															
Actual Measure AA Expenditures	\$58,299															
Running Balance	\$977,000															

AA 7100067, 7100152, 7100155, 71001																
Business & Facilities Infrastructure (1	l 11)															
Supplies		\$0	\$0	\$0	\$1,493	\$4,840	\$0	\$0	\$0	\$0	\$0	\$0	\$0	\$0	\$0	\$6,333
Service Fee		\$0	\$0	\$0	\$12,885	\$0	\$0	\$0	\$0	\$0	\$0	\$0	\$0		\$0	\$12,885
Consultants		\$0	\$0	\$0	\$0	\$14	\$8	\$0	\$0		\$0	\$0			\$0	\$22
Maintenance Contract		\$0	\$0	\$0	\$0	\$1,366	\$0	\$0	\$0	\$0	\$0	\$0			\$0	\$1,366
Legal		\$0	\$0	\$75	\$0	\$0	\$0	\$1,105	\$0	\$0	\$0	\$0	\$0	\$0	\$0	\$1,180
Software License		\$0	\$0	\$0	\$0	\$375	\$0	\$0	\$0		\$0	\$0			\$0	\$375
Other Contract Services		\$0	\$6,289	\$6,988	\$750	\$0		\$0	\$0	\$0	\$0	\$0			\$0	\$16,236
Moving Services		\$0	\$0	\$0	\$395	\$0		\$0	\$0	\$0	\$0	\$0			\$0	\$395
Building & Additions		\$0	\$34,672	\$198,667	\$200,585	\$284,668	\$0	\$0	\$0	\$0	\$0	\$0	\$0	\$0	\$0	\$718,592
Architect		\$0	\$0	\$80,626	\$170,132	\$37,906	\$0	\$0	\$0	\$0	\$0	\$0			\$0	\$288,664
Engineering		\$0	\$0	\$0	\$3,705	\$9,735	\$6,840	\$0	\$0	\$0	\$0	\$0			\$0	\$20,280
Inspection & Testing		\$0	\$0	\$8,142	\$10,938	\$10,500		\$0	\$0	\$0	\$0	\$0			\$0	\$29,580
Project Management		\$0	\$3,073	\$154,904	\$87,291	\$139,821	\$3,571	\$0	\$0	\$0	\$0	\$0	\$0	\$0	\$0	\$388,659
Cap Equipment		\$0	\$0	\$0	\$35,892	\$80,090		\$0	\$0	\$0	\$0	\$0			\$0	\$115,982
Non-Cap Equipment		\$0	\$89,204	\$0	\$84,590	\$193,782	\$0	\$0	\$0	\$0	\$0	\$0			\$0	\$367,576
Total		\$0	\$133,238	\$449,401	\$608,656	\$763,095	\$12,628	\$1,105	\$0	\$0	\$0	\$0	\$0	\$0	\$0	\$1,968,124
Project Budget	\$1,968,124															
Less Other Funding	\$0															
Net	\$1,968,124															
Actual Measure AA Expenditures	. , ,															
Running Balance	\$0															

AA 7100004	T															
Master Planning, Program Manageme	nt, Overhead (1	12)														
Supplies		\$0	\$0	\$0	\$0	\$0	\$0	\$0	\$0	\$0	\$0	\$0	\$0	\$0	\$0	\$0
Architect		\$0	\$0	\$0	\$0	\$0	\$0	\$139,302	\$187,927	\$245,329		\$0	\$0	\$0	\$0	\$573,828
Project Management		\$0	\$0	\$0	\$0	\$76,015	\$150	\$0	\$49,170	\$135,533	\$0	\$0	\$0	\$0	\$0	\$260,868
Cap Equipment		\$0	\$0	\$0	\$0	\$0	\$0	\$0	\$0	\$0	\$0	\$0	\$0	\$0	\$0	\$0
Non-Cap Equipment		\$0	\$0	\$0	\$0	\$0	\$0	\$0	\$0	\$0	\$0	\$0	\$0	T -	\$0	\$0
Total		\$0	\$0	\$0	\$0	\$76,015	\$150	\$139,302	\$237,097	\$380,863	\$1,270	\$0	\$0	\$0	\$0	\$834,697
Project Budget												,				
Less Other Funding	·															
Net	\$834,697															
Actual Measure AA Expenditures																
Running Balance	\$0															

Projects	Budget	09/10 Final	10/11 Final	11/12 Final	12/13 Final	13/14 Final	14/15 Final	15/16 Final	16/17 Final	17/18 Final	18/19 Final	19/20 Final	20/21 Fina	1 21/22 Final	22/23 Final	Combined Totals
AA 7100154																
Energy Efficiency Projects (113)																
Legal		\$0	\$0	\$0	\$0	\$0	\$0	\$0	\$0	\$0	\$0	\$0	\$(50	\$0	\$0
Other Contract Services		\$0	\$0	\$0	\$0	\$0	\$0	\$0	\$0	\$0	\$0	\$0	\$(50	\$(\$0
Building & Additions		\$0	\$0	\$189	\$2,108,853	\$990,389	-\$97,621	\$0	\$0	\$0	\$0	\$0	\$(50 \$0	\$(\$3,001,810
Architect		\$0	\$0	\$0	\$0	\$0	\$0	\$0	\$0	\$0	\$0	\$0	\$(50 \$0	\$(\$0
Engineering		\$0	\$0	\$0	\$0	\$0	\$0	\$0	\$0	\$0	\$0	\$0	\$(50 \$0	\$(\$0
Inspection & Testing		\$0	\$0	\$0	\$4,020	\$0	\$10,118	\$0	\$0	\$0	\$0	\$0	\$(50 \$0	\$(\$14,138
Project Management		\$0	\$0	\$0	\$0	\$0	\$825	\$0	\$0	\$0	\$0	\$0	\$(50 \$0	\$(\$825 \$0
Non-Cap Equipment		\$0	\$0	\$0	\$0	\$0	\$0	\$0	\$0	\$0	\$0	\$0	\$(50 \$0	\$(\$0
Total		\$0	\$0	\$189	\$2,112,873	\$990,389	-\$86,678	\$0	\$0	\$0	\$0	\$0	\$(\$0	\$0	\$3,016,773
Project Budget	\$3,508,088			-	-										-	
Less Other Funding	\$491,315]	* Other Fund	ling Source:												
Net	\$3,016,773		1) DWP \$18.	715.00 receive	ed											
Actual Measure AA Expenditures	\$3,016,773			,519.77 receiv												
Running Balance	\$0	1	3) Gas Co. \$	26,080 receive	ed											

AA 7400064																
AA 7100064 Community Classroom & Facility Proje	octs (114)	-														
Supplies	,013 (114)	\$0	\$0	\$0	\$124	\$0	\$0	\$0	\$0	\$0	\$0	\$0	\$0	\$0	\$0	\$124
Legal		\$0	\$0	\$1,867	\$1,418	\$0	\$0	\$0	\$0	\$0	\$0	\$0	\$0	\$0	\$0	\$3,285
Other Contract Services		\$0	\$3,720	\$1,869	\$0	\$0	\$0	\$0	\$0	\$0	\$0	\$0	\$0	\$0	\$0	\$5,588
Building & Additions		\$0	\$434,578		\$408,696	-\$1,003	\$0	\$0	\$0	\$0	\$0	\$0	\$0	\$0	\$0	\$2,211,712
Architect		\$0	\$263,833	\$48,120	\$1,318	\$0	\$0	\$0	\$0	\$0	\$0	\$0	\$0	\$0	\$0	\$313,272
Engineering		\$0	\$3,220	\$3,143	\$0	\$0	\$0	\$0	\$0	\$0	\$0	\$0	\$0	\$0	\$0	\$6,363
Inspection & Testing		\$0	\$41,002	\$80,885	\$1,495	\$0	\$0	\$0	\$0	\$0	\$0	\$0	\$0	\$0	\$0	\$123,382
Project Management		\$135	\$117,247	\$143,780	\$27,570	\$0	\$0	\$0	\$0	\$0	\$0	\$0	\$0	\$0	\$0	\$288,732
Non-Cap Equipment		\$0	\$0	\$209,726	\$0	\$0	\$0	\$0	\$0	\$0	\$0	\$0	\$0	\$0	\$0	\$209,726
Total		\$135	\$863,599	\$1,858,831	\$440,621	-\$1,003	\$0	\$0	\$0	\$0	\$0	\$0	\$0	\$0	\$0	\$3,162,183
Project Budget	\$3,162,183															
Less Other Funding	\$0															
Net	\$3,162,183															
Actual Measure AA Expenditures Running Balance	\$3,162,183															
Running balance	ΦU															

AA 7100057								I								
Real Property Acquisition (115)																
Legal		\$0	\$0	\$0	\$0	\$0	\$0	\$0	\$0	\$659	\$0	\$0	\$0	\$0	\$0	\$659
Other Contract Services		\$0	\$39	\$7,000	\$0	\$15,800	\$0	\$0	\$0	\$0	\$0	\$0	\$0	\$0	\$0	\$22,839
Site Acquisition		\$1,739,979	\$4,001,204	\$9,022,207	\$0	\$0	\$0	\$0	\$5,013,226	\$4,821,600	\$0	\$0	\$0	\$0	\$0	\$24,598,214
Inspection & Testing		\$8,689	\$7,986	\$0	\$0	\$0	\$0	\$0	\$0	\$0	\$0	\$0	\$0	\$0	\$0	\$16,674
Project Management		\$0	\$0	\$0	\$0	\$0	\$0	\$0	\$0	\$0	\$0	\$0	\$0	\$0	\$0	\$0
Total			\$4,009,228	\$9,029,207	\$0	\$15,800	\$0	\$0	\$5,013,226	\$4,822,259	\$0	\$0	\$0	\$0	\$0	\$24,638,386
Project Budget	\$24,638,386															
Less Other Funding	\$0															
	\$24,638,386															
Actual Measure AA Expenditures																
Running Balance	\$0															

Projects	Budget	09/10 Final	10/11 Final	11/12 Final	12/13 Final	13/14 Final	14/15 Final	15/16 Final	16/17 Final	17/18 Final	18/19 Final	19/20 Final	20/21 Final	21/22 Final	22/23 Final	Combined Totals
AA 7100058, 7100151, 7100156, 7100	059				1								I	Τ		
Roadways, Walkways, Grounds, Parl		Sarages (116)												1		
Supplies		\$0	\$0	\$0	\$0	\$4,616	\$0	\$0	\$0	\$0	\$0	\$0	\$0	\$0	\$0	\$4,616
Legal		\$0	\$0	\$0	\$125	\$0	\$0	\$0	\$0	\$0	\$0	\$0	\$0	\$0	\$0	
Consultants		\$0	\$0	\$0	\$48,090	\$5,018	\$0	\$0	\$0	\$0	\$0	\$0	\$0	\$0	\$0	\$53,108
Other Contract Services		\$218	\$770	\$122	\$25,249	\$0	\$0	\$0	\$0	\$0	\$0	\$0	\$0	\$0	\$0	\$26,358
Building & Additions		\$185,345	\$6,731	\$113,784	\$321,603	\$975,401	\$0	\$0	\$0	\$0	\$0	\$0	\$0	\$0	\$0	\$1,602,864
Architect		\$0	\$0	\$0	\$103,569	\$19,225	\$1,240	\$0	\$0	\$0	\$0	\$0	\$0	\$0	\$0	\$124,035
Engineering		\$0	\$0	\$0	\$1,095	\$1,445	\$0	\$0	\$0	\$0	\$0	\$0	\$0		\$0	\$2,540
Inspection & Testing		\$13,380	\$7,865	\$13,553	\$20,126	\$42,865	\$0	\$0	\$0	\$0	\$0	\$0	\$0	\$0	\$0	\$97,787
Project Management		\$24,404		\$21,945	\$54,095	\$104,943	\$1,411	\$0	\$0	\$0	\$0	\$0	\$0	\$0	\$0	\$219,237
Total		\$223,347	\$27,804	\$149,403	\$573,951	\$1,153,512	\$2,652	\$0	\$0	\$0	\$0	\$0	\$0	\$0	\$0	\$2,130,670
Project Budget																
Less Other Funding	, , , ,		* Other Fund													
Net	+-1:1			S: \$3,891,747												
Actual Measure AA Expenditures	\$2,130,670		2) Measure \	/: \$1,000,000	allocated											
Running Balance	\$0															

AA 7100069															
Infrastructure & Technology - Technology (117)															
Software	\$0	\$0	\$0	\$0	\$0	\$218	\$0	\$0	\$0	\$0	\$0	\$0	\$0	\$0	\$21
Supplies	\$0	\$0	\$13,646	\$7,587	\$0	\$16,966	\$0	\$0	\$0	\$0	\$0	\$0	\$0	\$0	\$38,20
Maintenance Contract	\$0	\$9,472	\$46,300	\$210,581	\$18,944	\$42,415	\$9,472	\$0	\$0	\$0	\$0	\$0	\$0	\$0	\$337,18
Other Contract Services	\$0	\$0	\$0	\$0	\$0	\$49,589	\$0	\$0	\$0	\$0	\$0	\$0	\$0	\$0	\$49,58
Building & Additions	\$0	\$0	\$0	\$0	\$0	\$0	\$0	\$0	\$0	\$0	\$0	\$0	\$0	\$0	\$
Project Management	\$0	\$0	\$0	\$0	\$0	\$0	\$0	\$0	\$0	\$0	\$0	\$0	\$0	\$0	\$
Cap Equipment	\$0	\$207,423	\$33,063	\$576,294	\$0	\$1,145,668	\$0	\$0	\$0	\$0	\$0	\$0	\$0	\$0	\$1,962,44
Non-Cap Equipment	\$0	\$0	\$42,827	\$500	\$0	\$3,447	\$0	\$0	\$0	\$0	\$0	\$0	\$0	\$0	\$46,77
Total	\$0	\$216,896	\$135,838	\$794,963	\$18,944	\$1,258,304	\$9,472	\$0	\$0	\$0	\$0	\$0	\$0	\$0	\$2,434,41
Project Budget \$2,434,	,417														
Less Other Funding	\$0														
Net \$2,434,															
Actual Measure AA Expenditures \$2,434,	,417														
Running Balance	\$0														

AA 7100150																
Infrastructure & Technology - Utility (118)																
Software License		\$0	\$12,000	\$0	\$0	\$0	\$0	\$0	\$0	\$0	\$0	\$0	\$0	\$0	\$0	\$12,000
Legal		\$0	\$0	\$0	\$0	\$0	\$0	\$0	\$0	\$0	\$0	\$0	\$0	\$0	\$0	\$0
Building & Additions		\$0	\$0	\$0	\$0	\$0	\$0	\$0	\$0	\$0	\$0	\$0	\$0	\$0	\$0	\$0
Architect		\$0	\$0	\$0	\$0				\$0	\$0	\$0	\$0	\$0		\$0	\$0
Inspection & Testing		\$0	\$4,979	\$0	\$0	\$0	\$0			\$0	\$0	\$0	\$0		\$0	\$4,979
Project Management		\$0	\$3,240	\$0	\$0	\$0	\$0	\$0	\$0	\$0	\$0	\$0	\$0	\$0	\$0	\$3,240
Cap Equipment		\$0	\$0	\$7,534	\$0	\$0	\$0	\$0	\$0	\$0	\$0	\$0	\$0		\$0	\$7,534
Non-Cap Equipment		\$0	\$0	\$0	\$0				\$0	\$0	\$0	\$0	\$0	\$0	\$0	\$0
Total		\$0	\$20,219	\$7,534	\$0	\$0	\$0	\$0	\$0	\$0	\$0	\$0	\$0	\$0	\$0	\$27,753
Project Budget	\$27,753															
Less Other Funding	\$0															· ·
Net	\$27,753															
Actual Measure AA Expenditures	\$27,753															ļ
Running Balance	\$0															,

Projects	Budget	09/10 Final	10/11 Final	11/12 Final	12/13 Final	13/14 Final	14/15 Final	15/16 Final	16/17 Final	17/18 Final	18/19 Final	19/20 Final	20/21 Final	21/22 Final	22/23 Final	Combined Totals
-	•			•		•		•								
AA 7100153																
Emergency Lighting, Fire Alarm, and Se	ecurity Systen															
Supplies		\$0	\$0	\$0	\$0	\$2,348	\$0	\$0	\$2,671	\$0		\$0	\$0		\$0	\$5,020
Consultants/Legal		\$0	\$0	\$0	\$0	\$0	\$16	\$0	\$0	\$0		\$0	\$0	·	\$0	\$458
Telecom Fee		\$0	\$0	\$0	\$0	\$0	\$800	\$0	\$0	\$0		\$0	\$0		\$0	
Maintenance Contract		\$0	\$0	\$648	\$0	\$39,700	\$0	\$2,700	\$0	\$0		\$0	\$0		\$0	\$43,048
Software Support		\$0	\$0	\$24,765	\$0	\$106,367	\$0	\$2,232	\$0	\$0		\$0	\$0		\$0	\$133,365
Other Contract Services		\$0	\$0	\$0	\$0	\$47,695	\$0	\$4,643	\$1,560	\$0	\$0	\$0	\$0	\$0	\$0	\$53,897
Building & Additions		\$0	\$0	\$0	\$0	\$110	\$2,648,866	\$4,129,145	\$1,308,230	\$763,170	\$26,375	\$79,172	\$0	\$0	\$0	\$8,955,068
Architect		\$0	\$0	\$0	\$0	\$0	\$18,925	\$0	\$0	\$5,047	\$0	\$0	\$0		\$0	\$23,972
Engineering		\$0	\$0	\$0	\$0	\$211,030	\$389,013	\$156,247	\$255,798	\$358,560	\$114,585	\$0	\$0		\$0	
Inspection & Testing		\$0	\$0	\$0	\$0	\$0	\$0	\$58,831	\$4,800	\$0	\$0	\$0	\$0		\$0	
Project Management		\$0	\$0	\$0	\$0	\$51,008	\$52,044	\$79,285	\$16,500	\$49,738	\$240	\$0	\$0		\$0	
Cap Equipment		\$0	\$0	\$0	\$0	\$89,415	\$0	\$5,871	\$0	\$0	\$0	\$0	\$0		\$0	
Non-Cap Equipment		\$0	\$0	\$6,087	\$0	\$392,586	\$8,348	\$0	\$0	\$0	\$0	\$0	\$0		\$0	
Total		\$0	\$0	\$31,500	\$0	\$940,259	\$3,118,012	\$4,438,953	\$1,589,560	\$1,176,515	\$141,642	\$79,172	\$0	\$0	\$0	\$11,515,614
Project Budget	\$11,515,614															
Less Other Funding	\$0															
	\$11,515,614															
	\$11,515,614															
Running Balance	\$0															

AA 7100142																
Student Services (120)																
Supplies		\$0	\$0	\$0	\$0	\$0	\$0	7 -	T -		\$0	\$0	\$0		\$0	\$0
Consultants		\$0	\$0	\$0	\$0	\$0	\$0	· ·				\$0	\$0		\$0	\$0
Telecom Fee		\$0	\$0	\$0	\$0	\$0	\$0				\$0	\$0	\$0	\$0	\$0	\$0
Maintenance Contract		\$0	\$0	\$0	\$0	\$0	\$0					\$0	\$0		\$0	\$0
Software Support		\$0	\$0	\$0	\$0	\$0	\$0					\$0	\$0		\$0	\$0
Other Contract Services		\$0	\$0	\$0	\$0	\$0	\$0					\$0	\$0		\$0	\$0
Building & Additions		\$0	\$0	\$0	\$0	\$0	\$0		\$0	\$3,165,626	\$3,704,864	\$0	\$0		\$0	\$6,870,490
Architect		\$0	\$0	\$0	\$0	\$0	\$0		T -		\$0	\$0	\$0		\$0	\$0
Engineering		\$0	\$0	\$0	\$0	\$0	\$0					\$0	\$0		\$0	\$0
Inspection & Testing		\$0	\$0	\$0	\$0	\$0	\$0					\$0	\$0		\$0	\$0
Project Management		\$0	\$0	\$0	\$0	\$0	\$0					\$0	\$0		\$0	\$0
Cap Equipment		\$0	\$0	\$0	\$0	\$0	\$0				\$0	\$0	\$0		\$0	\$0
Non-Cap Equipment		\$0	\$0	\$0	\$0	\$0	\$0					\$0	\$0		\$0	\$0
Total		\$0	\$0	\$0	\$0	\$0	\$0	\$0	\$0	\$3,165,626	\$3,704,864	\$0	\$0	\$0	\$0	\$6,870,490
Project Budget	\$6,870,490															
Less Other Funding	\$0		Other Funding													
Net	40,010,100	1)	State of Califo	rnia \$1,321	,000 received											
Actual Measure AA Expenditures	\$6,870,490		Measure U \$2				asure V \$33,62	4,909 allocated								
Running Balance	\$0	3)	Measure U, S	& AA intere	ests \$21,681,3	08 allocated										

Cost of Issuance (121)																
Cost of Issuance		\$0	\$0	\$0	\$0	\$0	\$285,000	\$0	\$213,026	\$0	\$0	\$0	\$0	\$0	\$0	\$498,026
Total		\$0	\$0	\$0	\$0	\$0	\$285,000	\$0	\$213,026	\$0	\$0	\$0	\$0	\$0	\$0	\$498,026
Project Budget	\$498,026															
Less Other Funding	\$0															
Net	\$498,026															
Actual Measure AA Expenditures	\$498,026															

Grand Total	\$4.900.734 \$10.935.584 \$17.864.407	\$13.113.759 \$30.388.248 \$39.049.510 \$60.741.756 \$5	57.313.878 \$52.193.046 \$4.326.286 \$908.418	\$126,029 \$440,877 -\$1,132,109	\$201 170 <i>1</i> 23

Measure AA Interest		18/19 Final
Parking Garage and Grounds - Studer	nt Services (9)	
Site Improvement		\$0
Building & Additions		\$5,192,948
Architect		\$0
Engineering		\$0
Inspection & Testing		\$0
Project Management		\$0
Total		\$5,192,948
Project Budget	\$5,192,948	
ctual Measure AA Interest Expenditures	\$5,192,948	
Running Balance	\$0	


Actual Measure AA Expenditures
Running Balance

SANTA MONICA COMMUNITY COLLEGE DISTRICT

Measure V Bond Budget

As of June 30, 2023

	Project Name	Completion	Project Budget	Measure V Allocation	Other Funding	Measure V Expenditures as of 6/30/23	Measure V Expenditures as of 3/31/23	Measure V Expenditures Last Period	Total Measure V Remaining
101	Replacement Math and Science Extension Building	July 2024	\$124,958,336	\$82,317,992	\$42,640,344	\$48,021,587	\$52,666,542	-\$4,644,955	\$34,296,405
102	Student Services	Completed	\$130,224,164	\$33,624,909	\$96,599,255	\$24,724,171	\$24,607,893	\$116,278	\$8,900,738
103	Malibu Center	Completed	\$61,985,779	\$34,558,420	\$27,427,359	\$27,208,246	\$25,228,900	\$1,979,346	\$7,350,174
104	Early Childhood Development/Childcare	Completed	\$30,925,771	\$15,405,517	\$15,520,254	\$13,101,278	\$13,080,495	\$20,783	\$2,304,239
105	Art Building Replacement	August 2025	\$63,433,040	\$52,532,040	\$10,901,000	\$2,011,886	\$1,801,665	\$210,221	\$50,520,154
106	Business Building Renovation	December 2026	\$25,017,000	\$12,547,000	\$12,470,000	\$3,400	\$3,400	\$0	\$12,543,600
107	Air Conditioning	Completed	\$10,777,654	\$10,777,654	\$0	\$10,130,737	\$10,130,737	\$0	\$646,917
108	ADA	On-Going	\$4,000,000	\$4,000,000	\$0	\$0	\$0	\$0	\$4,000,000
109	Master Planning	December 2023	\$1,000,000	\$1,000,000	\$0	\$783,808	\$746,558	\$37,250	\$216,192
110	Drescher Hall Modernization	On-Going	\$13,005,082	\$13,000,000	\$5,082	\$0	\$0	\$0	\$13,000,000
111	Outdoor Classroom	On-Going	\$321,723	\$321,723	\$0	\$321,723	\$321,723	\$0	\$0
112	John Adams MS Auditorium (SMMUSD)	Completed	\$20,000,000	\$20,000,000	\$0	\$20,000,000	\$20,000,000	\$0	\$0
113	Memorial Park Project	On-Going	\$20,000,000	\$20,000,000	\$0	\$3,481	\$0	\$3,481	\$19,996,519
114	Classrooms Relocation	Completed	\$7,400,000	\$7,400,000	\$0	\$7,286,719	\$7,286,719	\$0	\$113,281
124	Parking Structure 3 Improvement Project	June 2024	\$1,500,000	\$1,500,000	\$0	\$26,282	\$6,866	\$19,416	\$1,473,718
125	Gender Neutral Bathrooms	June 2025	\$3,500,000	\$3,500,000	\$0	\$59,788	\$0	\$59,788	\$3,440,212
126	Athletic Facilities	June 2026	\$5,000,000	\$5,000,000	\$0	\$9,431	\$1,735	\$7,696	\$4,990,569
115	TBD	On-Going	\$10,914,745	\$10,914,745	\$0	\$0	\$0	\$0	\$10,914,745
120	Other Bond Related Expenses	On-Going	\$300,000	\$300,000	\$0	\$244,553	\$244,554	-\$1	\$55,447
121	Cost of Issuance	On-Going	\$800,000	\$800,000		\$744,152	\$744,152	\$0	\$55,848
122	Management Reserve	On-Going	\$15,500,000						
123	Unissuable Bond	On-Going	\$0	\$0		-		-	•
	Project Totals		\$550,563,294	\$345,000,000	\$205,563,294	\$154,681,242	\$156,871,939	-\$2,190,697	\$190,318,758



SANTA MONICA COMMUNITY COLLEGE DISTRICT Measure V Bond Budget History as of June 30, 2023

			Preliminary	Measure V	Measure V		Measure V
	Project Name	Completion	Measure V	Budget as of	Budget as of	Variance	Remaining as
			Budget	3/31/23	6/30/23		of 6/30/23
101	Replacement Math and Science Extension Building	July 2024	\$82,317,992	\$82,317,992	\$82,317,992	\$0	\$34,296,405
102	Student Services	Completed	\$21,130,252	\$33,624,909	\$33,624,909	\$0	\$8,900,738
103	Malibu Center	Completed	\$25,000,000	\$34,558,420	\$34,558,420	\$0	\$7,350,174
104	Early Childhood Development/Childcare	Completed	\$15,405,517	\$15,405,517	\$15,405,517	\$0	\$2,304,239
105	Art Building Replacement	August 2025	\$24,000,000	\$24,000,000	\$52,532,040	\$28,532,040	\$50,520,154
106	Business Building Renovation	December 2026	\$12,547,000	\$12,547,000	\$12,547,000	\$0	\$12,543,600
107	Air Conditioning	Completed	\$10,777,654	\$10,777,654	\$10,777,654	\$0	\$646,917
108	ADA	On-Going	\$4,000,000	\$4,000,000	\$4,000,000	\$0	\$4,000,000
109	Master Planning	December 2023	\$450,000	\$1,000,000	\$1,000,000	\$0	\$216,192
110	Drescher Hall Modernization	On-Going	\$13,000,000	\$13,000,000	\$13,000,000	\$0	\$13,000,000
111	Outdoor Classroom	On-Going	\$10,000,000	\$321,723	\$321,723	\$0	\$0
112	John Adams MS Auditorium (SMMUSD)	Completed	\$20,000,000	\$20,000,000	\$20,000,000	\$0	\$0
113	Memorial Park Project	December 2025	\$20,000,000	\$20,000,000	\$20,000,000	\$0	\$19,996,519
114	Classrooms Relocation	Completed	\$0	\$7,400,000	\$7,400,000	\$0	\$113,281
124	Parking Structure 3 Improvement Project	June 2024	\$0	\$1,500,000	\$1,500,000	\$0	\$1,473,718
125	Gender Neutral Bathrooms	June 2025	\$0	\$3,500,000	\$3,500,000	\$0	\$3,440,212
126	Athletic Facilities	June 2026	\$0	\$5,000,000	\$5,000,000	\$0	\$4,990,569
115	TBD	On-Going	\$57,271,585	\$39,446,785	\$10,914,745	-\$28,532,040	\$10,914,745
120	Other Bond Related Expenses	On-Going	\$300,000	\$300,000	\$300,000	\$0	\$55,447
121	Cost of Issuance	On-Going	\$800,000	\$800,000	\$800,000	\$0	\$55,848
122	Management Reserve	On-Going	\$28,000,000	\$15,500,000	\$15,500,000	\$0	\$15,500,000
123	Unissuable Bond	On-Going	\$0	\$0	\$0	\$0	\$0
	Project Totals		\$345,000,000	\$345,000,000	\$345,000,000	\$0	\$190,318,758

SANTA MONICA COMMUNITY COLLEGE DISTRICT

Measure V Project Schedule As of June 30, 2023

	Project Name	Completion	2020	2021	2022	2023	2024	2025	2026
101	Replacement Math and Science Extension Building	July 2024							
102	Student Services	Completed							
103	Malibu Center	Completed							
104	Early Childhood Development/Childcare	Completed							
105	Art Building Replacement	August 2025							
106	Business Building Renovation	December 2026							
107	Air Conditioning	Completed							
108	ADA	On-Going							
109	Master Planning	December 2023							
110	Drescher Hall Modernization	On-Going							
111	Outdoor Classroom	On-Going							
112	John Adams SMMUSD	Completed							
113	City of Santa Monica	On-Going							
114	Classrooms Relocation	Completed							
124	Parking Structure 3 Improvement Project	June 2024							
125	Gender Neutral Bathrooms	June 2025							
126	Athletic Facilities	June 2026							
127	Memorial Park Project	December 2026							
115	TBD	On-Going							
120	Other Bond Related Expenses	On-Going							
121	Cost of Issuance	On-Going							
122	Management Reserve	On-Going							
123	Unissuable Bond	On-Going							
			In Planr	ning In	Constructio	n			

Projects	Budget	17/18 Final	18/19 Final	19/20 Final	20/21 Final	21/22 Final	22/23 Final	Combined Totals
V 7100090								
Replacement Math and Science Extens	sion Building (101)							
Legal		\$0	\$0	\$0	\$0	\$0	\$2,101	\$2,101
Other Contract Services		\$0 \$0	\$0	\$0 \$0	\$0	\$0	\$2,101 \$0	\$2,101 \$0
Moving Services		\$0	\$0	\$67,242	\$0	\$0	\$0 \$0	\$67,242
Building & Additions		\$675	\$12,987		\$3,697,529		\$21,826,672	\$38,784,124
Architect		\$2,047,911	\$14,446		\$653,770		\$688,244	\$4,186,203
Engineering		\$0	\$0	\$19,622	\$6,966		\$0	\$37,529
Inspection & Testing		\$30,804	\$44,077	\$60,666	\$225,542		\$632,956	\$1,913,733
Project Management		\$130,874	\$617,805	\$347,350	\$474,483		\$503,615	\$2,940,224
Cap Equipment		\$0	\$0	\$0	\$0	\$0	\$0	\$0
Non-Cap Equipment		<u> </u>	\$0	\$0	\$0	\$0	\$90,431	\$90,431
Total		\$2,210,264	\$689,315	\$726,781	\$5,058,290	•	\$23,744,019	
Project Budget	\$124,958,336	Received	. , ,	,	. , ,	. , , ,	. , ,	. , ,
Less Other Funding	\$42,640,344	\$31,713,876	* Other Funding Sou	rce:				
Net	\$82,317,992	.	1) Measure U \$308,336	 2) Measure AA \$2,244,0	008 allocated			
Actual Measure V Expenditures	\$48,021,587		3) State of California \$40					
Running Balance	\$34,296,405		,	, ,				
8	70 700							
V 7100142								
Student Services Building (102)								
Supplies		\$0	\$71,445	\$38,162	\$0	\$0	\$0	\$109,607
Other Contract Services		\$0	\$0	\$59,784	\$6,935	\$0	\$0	\$66,719
Consultants		\$0	\$0	\$687	\$0		\$0	\$687
Software Support		\$0	\$189,120	\$0	\$0	\$0	\$0	\$189,120
Moving Services		\$0	\$55,062	\$9,056	\$0	\$0	\$0	\$64,118
Building & Additions		\$0	\$12,355,060	\$4,201,966	\$355,441	\$0	\$75,811	\$16,988,278
Architect		\$0	\$419,829	\$530,797	\$186,296	\$27,836	\$13,527	\$1,178,284
Engineering		\$0	\$140,458	\$67,481	\$0	\$0	\$0	\$207,939
Inspection & Testing		\$55,202	\$296,732	\$131,128	\$21,146	\$0	\$26,636	\$530,844
Project Management		\$0	\$900,333	\$219,425	\$85,310	\$13,020	\$0	\$1,218,088
Cap Equipment		\$0	\$1,565,928	\$90,915	\$0	\$0	\$0	\$1,656,844
Non-Cap Equipment		\$0	\$2,279,541	\$196,313	\$37,790	\$0	\$0	\$2,513,644
Total		\$55,202	\$18,273,508	\$5,545,714	\$692,918	\$40,856	\$115,974	\$24,724,171
Project Budget	\$130,224,164		* Other Funding Sou	rce:				
Less Other Funding	\$96,599,255	1) State of California \$1,321,000 received						
Net	\$33,624,909		2) Measure U \$21,131,1	35 3) Measure S 45,59	95,322,			
Actual Measure V Expenditures	\$24,724,171	.,171 4) Measure AA \$6,870,490 allocated						
Running Balance	\$8,900,738		5) Measure U, S & AA in	terests \$21,681,308 allo	ocated			

			AS OF JULIE	3 00, 2020				
Projects	Budget	17/18 Final	18/19 Final	19/20 Final	20/21 Final	21/22 Final	22/23 Final	Combined Totals
		1	1		1			
V 7100015								
Malibu Site Acquisition and Center (103)							
Supplies		\$0	\$0	\$0	\$0	\$0	\$11,134	\$11,134
Software Support		\$0	\$0	\$0	\$0	\$0	\$8,281	\$8,281
Legal		\$0	\$0	\$0	\$0	\$0	\$181,450	\$181,450
Other Contract Services		\$0	\$0	\$2,713	\$38,163	\$0	\$136,245	\$177,121
Consultants		\$0	\$0	\$0	\$0	\$0	\$51,422	\$51,422
Moving Services		\$0	\$0	\$0	\$0	\$0	\$23,871	\$23,871
Building & Additions		\$0	\$0	\$2,642,861	\$3,388,666	\$8,734,478	\$7,418,550	\$22,184,555
Architect		\$0	\$0	\$0	\$155,448	\$493,355	\$262,129	\$910,932
Engineering		\$0	\$0	\$8,482	\$0	\$15,268	\$8,641	\$32,392
Inspection & Testing		\$0	\$0	\$51,754	\$633,723	\$511,002	\$159,283	\$1,355,761
Project Management		\$0	\$0	\$49,588	\$581,175	\$626,405	\$406,040	\$1,663,208
Cap Equipment		\$0	\$0	\$0	\$0	\$0	\$60,513	\$60,513
Non-Cap Equipment		\$0	\$0	\$0	\$0	\$12,015	\$535,594	\$547,608
Total		\$0	\$0	\$2,755,398	\$4,797,174	\$10,392,522	\$9,263,151	\$27,208,246
Project Budget	\$61,985,779		•	<u> </u>				
Less Other Funding	\$27,427,359	k -	Other Funding Source	<u>ce:</u>				
Net	\$34,558,420	1	1) Measure S \$25,132,56	58				
Actual Measure V Expenditures	\$27,208,246		2) Interest Allocated \$2,2					
Running Balance	\$7,350,174		,	,				
	<i>+1,000,21</i>							
V 7100104								
Early Childhood Development/Childcare	e (104)							
Supplies		\$0	\$0	\$35,150	\$5,332	-\$500	-\$96	\$39,886
Other Contract Services		\$0	\$0	\$35,344	\$15,128	\$0	\$0	\$50,472
Consultants		\$0	\$0	\$16	\$0	\$0	\$0	\$16
Software Support		\$0	\$0	\$6,158	\$0	\$5,677	\$5,677	\$17,513
Legal		\$0	\$0	\$96	\$0	\$0	\$0	\$96
Building & Additions		\$0	\$0	\$8,879,770	\$1,603,432	\$0	\$73,242	\$10,556,444
Architect		\$0	\$0	\$262,660	\$275,924	\$105,158	\$27,846	\$671,588
Engineering		\$0	\$0	\$19,448	\$0	\$15,550	\$3,149	\$38,146
Inspection & Testing		\$0	\$0	\$349,661	\$135,767	\$3,700	\$13,249	\$502,377
Project Management		\$0	\$0	\$384,279	\$384,714	\$2,144	\$0	\$771,137
Cap Equipment		\$0	\$0	\$32,448	\$0	\$0	\$0	\$32,448
Non-Cap Equipment		\$0	\$0	\$328,242	\$92,913	\$0	\$0	\$421,155
Total		\$0	\$0	\$10,333,272	\$2,513,210	\$131,730	\$123,066	\$13,101,278
Project Budget	\$30,925,771	Received	73	; -,, <u>-</u>	, , ,	,,	, ===,===	, -, ,
Less Other Funding	\$15,520,254	\$6,661,598	*	Other Funding Sou	rce:			
	, , , , , , , , , , , , , , , , , , ,	, , - ,						

\$15,405,517 \$13,101,278 \$2,304,239

Net
Actual Measure V Expenditures

Running Balance

1) City of Santa Monica \$6,661,598 committed

2) Measure S \$8,858,656 allocated

Projects	Budget	17/18 Final	18/19 Final	19/20 Final	20/21 Final	21/22 Final	22/23 Final	Combined Totals
LV 7400040	т		т т		<u> </u>			
V 7100240								
Art Complex (105)		<u> </u>	ćo	¢14 011	¢0	ćo	Ć11 F47	¢26.250
Legal Other Contract Convices		\$0		\$14,811	\$0		\$11,547	\$26,359
Other Contract Services		\$0		\$0	\$0	\$0	\$0 \$0	\$0
Consultants Maying Sorvices		\$0		\$20,991	\$40,710		\$0	\$63,045
Moving Services		\$0	-	\$0	\$0	\$0	\$0	\$0 \$521,240
Building & Additions		\$184		\$3,040	\$0	·	\$108,857	\$521,240
Architect		\$0		\$39,542	\$569,178	\$28,572	\$85,055	\$722,347
Engineering		\$0		\$0	\$0	\$40,750	\$0	\$40,750
Inspection & Testing		\$0	· · · · · ·	\$25,052	\$43,653	\$45,227	\$12,852	\$162,279
Project Management		\$0	+	\$85,708	\$85,978		\$117,875	\$475,867
Cap Equipment		\$0		\$0	\$0	\$0	\$0	\$0
Non-Cap Equipment		\$0	· ·	\$0	\$0	\$0	\$0	\$0
Total		\$184	\$444,464	\$189,143	\$739,518	\$302,390	\$336,186	\$2,011,886
Project Budget	\$63,433,040	Received						
Less Other Funding	\$10,901,000	\$506,957	* Other Funding Sou					
Net	\$52,532,040		1) State of California \$1	0,901,000 pending				
Actual Measure V Expenditures	\$2,011,886							
Running Balance	\$50,520,154							
V 7100243								
Business Building Replacement (106)								
Legal		\$0	\$0	\$0	\$0	\$0	\$0	\$0
Other Contract Services		\$0	\$0	\$0	\$0	\$0	\$0	\$0
Consultants		\$0	\$0	\$0	\$0	\$0	\$0	\$0
Moving Services		\$0		\$0	\$0	\$0	\$0	\$0
Building & Additions		\$0		\$0	\$0	\$0	\$0	\$0
Architect		\$0		\$0	\$0		\$0	\$0
Engineering		\$0		\$0	\$0	\$0	\$0	\$0
Inspection & Testing		\$0		\$0	\$0	\$0	\$0	\$0
Project Management		<u> </u>		\$3,400	\$0		\$0	\$3,400
Cap Equipment		 \$0		\$0	\$0	\$0	\$0	\$0
Non-Cap Equipment		\$0		\$0	\$0		\$0	\$0
Total		\$0		\$3,400			\$0	·
Project Budget	\$25,017,000	*-	7-1	Ŧ-,	<u> </u>	7-1	**	4 -7 00
Less Other Funding	\$12,470,000		* Other Funding Sou	rce:				
Net	\$12,547,000		1) State Funding \$12,47					
Actual Measure V Expenditures	\$3,400		I, State Fallanis YIZ, T/					
Running Balance	\$12,543,600							
running balance	\$12,543,000							

Projects	Budget	17/18 Final	18/19 Final	19/20 Final	20/21 Final	21/22 Final	22/23 Final	Combined Totals
Trojects	Duaget	17710 I IIIai	10/13 1 11141	13/20 1 11141	20/21 Tillai	Z I/ZZ I IIIdi	ZZ/ZJ i iiiai	Combined Totals
V 7100188			1					
Air Conditioning (107)								
Other Contract Services		\$0	\$0	\$0	\$0	\$0	\$0	\$(
Consultants		\$0	\$0	\$0	\$0	\$0	<u> </u>	\$(
Building & Additions		\$0 \$0	\$0	\$2,451	\$7,537,201	\$733,457	<u> </u>	\$8,273,110
Architect		\$0 \$0	\$79,000	\$0	\$0	\$39,872	\$3,280	
Engineering		\$417,960	\$217,966	\$26,992	\$81,868	\$109,823	\$3,280	
Inspection & Testing		\$0	\$54,810	\$776	\$253,936	\$125,639	راد,در \$0	\$435,160
Project Management		\$4,370	\$4,570	\$35,700	\$365,350	\$32,340	\$0 \$0	\$442,330
Total		\$422,330	\$356,346	\$65,919	\$8,238,355	\$1,041,132	\$6,6 5 5	
Project Budget	\$10,777,654	Ψ+22,330	Ψ330,340	ψ05,919	ψ0,230,333	Ψ1,0-1,132	Ψ0,033	φ10,130,737
Less Other Funding	\$10,777,034							
	·							
Net Net Net Net Net	\$10,777,654							
Actual Measure V Expenditures	\$10,130,737							
Running Balance	\$646,917							
V 7100004						1		
Master Plan (109)								
Other Contract Services		\$0	\$0	\$0	\$0	\$0	\$0	\$(
Consultants		\$0 \$0	\$0 \$0	\$0	\$0	\$48,000	\$0	\$48,000
Advertising		\$0 \$0	\$641	\$0	\$0	\$48,000	<u> </u>	
Architect		\$0 \$0	\$112,073	\$528,182	\$37,861	\$0	\$52,150	
Engineering		\$0 \$0	\$112,073	\$328,182	\$0	\$0	\$32,130 \$0	\$730,200
Inspection & Testing		\$0 \$0	\$0	\$0	\$0	\$0	\$0	\$(
Project Management		\$0 \$0	\$3,800	·	\$0	\$0 \$0	\$0	'
Total		\$0 \$0	\$116,515	\$1,100 \$529,282	\$37,861	\$48, 000	\$52,150	\$4,900 \$783,80 8
	\$1,000,000	ΦΟ	\$110,313	\$329,202	\$37,001	Ψ40,000	φ52,150	\$703,000
Project Budget	\$1,000,000 \$0							
Less Other Funding	· ·							
Net	\$1,000,000							
Actual Measure V Expenditures	\$783,808							
Running Balance	\$216,192							
LV.7400007								
V 7100237								
Outdoor Classroom (111)		60	ć 0	60	ćo	Ć0	Ċ0	.
Other Contract Services		\$0	\$0	\$0	\$0	\$0	\$0	\$(
Building & Additions		\$0	\$0	\$0	\$0	\$0	\$0	\$(
Architect		\$100,000	\$102,023	\$102,495	\$0	\$0	\$0	\$304,518
Engineering		\$0	\$0	\$0	\$0	\$0	\$0	·
Inspection & Testing		\$0	\$0	\$0	\$0	\$0	\$0	\$(
Project Management		\$0	\$17,205	\$0	\$0	\$0	\$0	\$17,205
Total	4004 -00	\$100,000	\$119,228	\$102,495	\$0	\$0	\$0	\$321,723
Project Budget	\$321,723							
Less Other Funding	\$0							
Net	\$321,723							
Actual Measure V Expenditures	\$321,723							
<u> </u>								

Projects	Budget	17/18 Final	18/19 Final	19/20 Final	20/21 Final	21/22 Final	22/23 Final	Combined Totals
1/ 7100200								
V 7100268 Parking Structure 2 Imp Project (124)								
Parking Structure 3 Imp Project (124) Other Contract Services		\$0	\$0	¢Ω	ćn	\$0	\$0	¢Ω
		\$0	\$0	\$0 \$0	\$0 \$0	\$0	<u> </u>	\$0 \$0
Building & Additions		-	\$0	\$0 \$0	\$0	\$0		
Architect		\$0 \$0	\$0	\$0 \$0	\$0	\$0	\$26,282 \$0	\$26,282 \$0
Engineering Inspection & Testing		\$0	\$0	\$0 \$0	\$0	\$0	 \$0	\$0 \$0
Project Management		\$0	\$0	\$0 \$0	\$0	\$0	\$0	\$0 \$0
Total		\$0 \$0	\$ 0	\$ 0	\$0 \$0	\$0	\$26,282	\$26,282
	\$1,500,000	ΨΟ	Φ0	φυ	ΨΟ	Φ0	\$20,202	\$20,202
Project Budget Less Other Funding	\$1,500,000 \$0							
	•							
Net	\$1,500,000							
Actual Measure V Expenditures	\$26,282							
Running Balance	\$1,473,718							
V 7100270			1					
Gender Neutral Bathroom Project (125)								
Other Contract Services		\$0	\$0	\$0	\$0	\$0	\$0	\$0
Building & Additions		\$0	\$0	\$0	\$0	\$0	\$0	\$0
Architect		\$0	\$0	\$0	\$0	\$0	\$46,298	\$46,298
Engineering		\$0	\$0	\$0	\$0	\$0	\$0	\$0
Inspection & Testing		\$0	\$0	\$0	\$0	\$0	\$13,490	\$13,490
Project Management		\$0	\$0	\$0	\$0	\$0	\$0	\$13,430
Total		\$0	\$0	\$0	\$0		\$59,788	\$59,788
Project Budget	\$3,500,000	Ψ•	ΨΨ	ΨΟ	ΨΟ	Ψ	φοσ,τοσ	Ψ00,100
Less Other Funding	\$0							
Net	\$3,500,000							
Actual Measure V Expenditures	\$59,788							
Running Balance	\$3,440,212							
V 7100271								
Athletic Facilities (126)								
Legal		\$0	\$0	\$0	\$0	\$0	\$9,431	\$9,431
Other Contract Services		\$0	\$0	\$0	\$0	\$0	\$0	\$0
Building & Additions		\$0	\$0	\$0	\$0	\$0	\$0	\$0
Architect		\$0	\$0	\$0	\$0	\$0	\$0	\$0
Engineering		\$0	\$0	\$0	\$0	\$0	\$0	\$0
Inspection & Testing		\$0	\$0	\$0	\$0	\$0	\$0	\$0
Project Management		\$0	\$0	\$0	\$0	\$0	\$0	\$0
Total		\$0	\$0	\$0	\$0		\$9,431	\$9,431
Project Budget	\$5,000,000	, -1	, , ,	γ-	* - 1	7 - 1	,	, , , , , ,
Less Other Funding	\$0							
Net	\$5,000,000							
Actual Measure V Expenditures	\$9,431							
Running Balance	\$4,990,570							
Naming Balance	7 ,,,,,,,,,,,,,,,,,,,,,,,,,,,,,,,,,,,,							

Projects	Budget	17/18 Final	18/19 Final	19/20 Final	20/21 Final	21/22 Final	22/23 Final	Combined Totals
V 7100272								
Memorial Park Project (113)								
Legal		\$0	\$0	\$0	\$0	\$0	\$3,481	\$3,481
Other Contract Services		\$0	\$0	\$0	\$0	\$0	\$0	\$0
Building & Additions		\$0	\$0	\$0	\$0	\$0	\$0	\$0
Architect		\$0	\$0	\$0	\$0	\$0	\$0	\$0
Engineering		\$0	\$0	\$0	\$0	\$0	\$0	\$0
Inspection & Testing		\$0	\$0	\$0	\$0	\$0	\$0	\$0
Project Management		\$0	\$0	\$0	\$0	\$0	\$0	\$0
Total		\$0	\$0	\$0	\$0	\$0	\$3,481	\$3,481
Project Budget	\$20,000,000							
Less Other Funding	\$0							
Net	\$20,000,000							
Actual Measure V Expenditures	\$3,481							

\$19,996,519

Running Balance

V 7100243								
Classrooms Relocation (114)								
Supplies		\$0	\$0	\$0	\$0	\$11,963	\$0	\$11,963
Other Contract Services		\$0	\$0	\$0	\$0	\$0	\$0	\$0
Building & Additions		\$0	\$3,467	\$5,709,329	\$391,967	\$0	\$0	\$6,104,763
Supplies		\$0	\$0	\$4,982	\$0	\$0	\$0	\$4,982
Architect		\$0	\$184,434	\$78,179	\$92,082	\$0	\$0	\$354,695
Engineering		\$0	\$0	\$0	\$0	\$0	\$0	\$0
Inspection & Testing		\$0	\$16,795	\$115,194	\$25,996	\$0	\$0	\$157,985
Project Management		\$0	\$61,520	\$476,831	\$55,650	\$0	\$0	\$594,001
Non-Cap Equipment		\$0	\$0	\$58,331	\$0	\$0	\$0	\$58,331
Total		\$0	\$266,216	\$6,442,846	\$565,695	\$11,963	\$0	\$7,286,719
Project Budget	\$7,400,000							
Less Other Funding	\$0							
Net	\$7,400,000							
Actual Measure V Expenditures	\$7,286,719							
Running Balance	\$113,281							

Projects	Budget	17/18 Final	18/19 Final	19/20 Final	20/21 Final	21/22 Final	22/23 Final	Combined Totals
V 7100255								
John Adams MS Auditorium - SMMUSD	(112)							
Building and Additions		\$0	\$0	\$0	\$15,000,000	\$5,000,000	\$0	\$20,000,000
Total		\$0	\$0	\$0	\$15,000,000	\$5,000,000	\$0	\$20,000,000
Project Budget	\$20,000,000	<u>. </u>						
Less Other Funding	\$0							
Net	\$20,000,000							
Actual Measure V Expenditures	\$20,000,000							
Running Balance	\$0							
S7100048								
Other Bond Related Expenses (116)								
Consultants		\$0	\$0	\$0	\$0	\$0	\$0	\$0
Lease/Rental		\$0	\$13,590	\$18,171	\$6,814	\$0	\$0	\$38,576
Supplies		\$0	\$0	\$0	\$0	\$0	\$0	\$0
Legal		\$0	\$0	\$0	\$0	\$0	\$0	\$0
Software License		\$0	\$0	\$0	\$0	\$0	\$0	\$0
Advertising		\$0	\$0	\$0	\$770	\$900	\$0	\$1,670
Other Contract Services		\$0	\$0	\$0	\$0	\$0	\$0	\$0
Building & Additions		\$184	\$191,065	\$0	\$0	\$0	\$0	\$191,249
Inspection & Testing		\$0	\$13,060	\$0	\$0	\$0	\$0	\$13,060
Project Management		\$0	\$0	\$0	\$0		\$0	\$0
Cap Equipment		\$0	\$0	\$0	\$0	\$0	\$0	\$0
Non-Cap Equipment		\$0	\$0	\$0	\$0	\$0	\$0	\$0
Total		\$184	\$217,715	\$18,171	\$7,584	\$900	\$0	\$244,554
Project Budget	\$300,000							
Less Other Funding	\$0							
Net	\$300,000							
Actual Measure V Expenditures	\$244,554							
Running Balance	\$55,446							

Projects	Budget	17/18 Final	18/19 Final	19/20 Final	20/21 Final	21/22 Final	22/23 Final	Combined Totals
Cost of Issuance (117)								
Cost of Issuance		\$291,277	\$0	\$0	\$0	\$452,875	\$0	\$744,152
Total		\$291,277	\$0	\$0	\$0	\$452,875	\$0	\$744,152
Project Budget	\$800,000							
Less Other Funding	\$0							
Net	\$800,000							
Actual Measure V Expenditures	\$744,152							
Running Balance	\$55,848							

Grand Total	\$3,079,440	\$20,483,307	\$26,712,421	\$37,650,605	\$33,015,286	\$33,740,184	\$154,681,243

SMC Bond Program (Measure AA and V) Bond Contractor List as of 6-30-2023 FINAL

Student Services (Measure U #0, Measure S #9, Measure AA #120, Measure V #102):

Architect - Steinberg Architects, Morris Architects, SVA Architects

Contractor - Minco, Bernards Brothers, Spinitar, Nazerian

Engineering – IVA, Cogent Energy Engineering, XL Fire

Inspection & Testing – Geo Labs, BTC Labs - Vertical V, Peak Survey, LPI Rango Inc., Twining, AGE

Project Management - LPI, YNL, Vanir

Replacement Health/PE/Fitness/Dance Building (Measure S #4, Measure AA #104):

Architect - Gensler Architects

Contractor - Bernards Brothers

Engineering - IVA, Glumac

Inspection & Testing - Geolabs, Ellis Environmental, Twining, Rango

Inspection, AGE

Project Management - LPI

Early Childhood Development (Measure S #5, Measure V #104):

Architect - Carde Ten Architects, SVA Architects

Consultant - Child Educational Center

Contractor - The Nazerian Group, USA Shade

Engineering – Jacobs

Inspection & Testing - Geolabs, Rango Inspection, Twining

Project Management - LPI, Vanir, YNL

Malibu Site (Measure S #6, Measure AA #110, Measure V #103):

Architect - Quatro Design Group (QDG)

Contractor - Master Contracting, Icon West

Consultant – m2 Strategic, Parker Environmental, M6 Consultants

Engineering - Ensitu Services, Jacobs, CNA

Inspection & Testing – Peak Surveys, Ellis Environmental, JL Inspection, Ninyo

& Moore, Geolabs, Twining, B2E

Project Management - LPI, m6 Strategic, Vanir, YNL

Energy Efficiency Projects (Measure S #7, Measure AA #113):

Architect - N/A

Contractor – Compass Energy Solutions, Johnson Controls

Engineering – Compass Energy Solutions, Johnson Controls

Inspection & Testing - Ellis Environmental

Environmental Performance (Measure AA #101):

Architect - Kishimoto Architects

Contractor – SJ Amoroso Construction

Engineering – P2S Engineering

Inspection & Testing – Cannon, Peak Surveys

Project Management - LPI

Information Technology Relocation (Measure AA #102):

Architect – Morris Architects

Contractor - Minco, Bernards Brothers, Eidim AV Technology

Engineering – IVA, P2S Engineering

Inspection & Testing - Cannon, Peak Surveys, Geo Labs, Ellis Environmental,

Twining, JL Inspection, Rango Inc.

Project Management - LPI, CCS Presentation

Media and Technology Complex (Measure AA #103):

Architect - Clive Wilkinson Architects, Morris Architects

Contractor – H.B. Parkco Construction, Fast Track Construction, CW

Driver, Dimension Data, Key Code Media, Omega Construction

Consultant - EEG Services

Engineering – IVA, P2S Engineering

Inspection & Testing – Twining, Geo Labs, BTC Labs – Vertical V,

JL Inspection, EEG Services, Ellis Environmental, Rango

Inc., Cannon

Project Management - LPI

Madison East Wing Seismic Upgrade (Measure AA #107):

Architect - DLR Group - WWCOT, LPI

Contractor - Trimax, Bernards Brothers, Dimension Data

Engineering – IVA, Glumac

Inspection & Testing – Twining, Peak Surveys, LPI, All Group Engineering, EEG

Services, Ellis Environmental

Project Management - LPI

Business & Facilities Infrastructure (Measure AA #111):

Architect - LPI, Gwynne Pugh Urban Studio

Contractor – REC+S, Inc., Omega Construction,

Concept Consultant, Inc.

Engineering – N/A

Inspection & Testing - Ellis Environmental, JL Inspection

Project Management – LPI

Community Classroom & Facility Project (Measure AA #114)

Architect - Morris Architects

Contractor – Waisman Construction, Spinitar, Trimax

Engineering – IVA

Inspection & Testing – LPI, Twining

Project Management - LPI

Roadways, walkways, Grounds, Parking Lots, and Garages (Measure AA #116)

Architect - LPI, DLR Group - WWCOT

Contractor - Trimax, Pub Construction

Consultant - Walker Parking

Engineering – MK Engineering

Inspection & Testing - Ellis Environmental, Peak Surveys, LPI

Project Management - LPI

Emergency Lighting, Fire Alarm, and Security System (Measure AA #119)

Contractor – Red Hawk Fire and Security, Nexus

Engineering - MDC Engineers

Inspection & Testing - Rango Inc.

Project Management - LPI

Math and Science Addition (Measure AA #106/Measure V #101)

Architect - Cannon Design

Contractor – Icon West, The Nazerian Group

Consultant – N/A

Engineering – Arup

Inspection & Testing – AGE, Geolabs, Twining, B2E

Project Management - Vanir, YNL

Classrooms Relocation (Measure V #114)

Architect – Gwynne Pugh

Contractor - The Nazerian Group

Inspection & Testing - AGE

Project Management - Vanir, YNL

Art Building Replacement (Measure V #105)

Architect – Little Architects

Consultant – Fehr and Peers

Contractor – PCN3, Inc.

Engineering – tk1sc, CNA

Inspection & Testing – B2 Environmental, Geolabs, CAN, Rango

Project Management - Vanir, YNL

Air Conditioning (Measure V #107)

Architect - P2S

Contractor – A&B Construction, Inc

Engineering – tk1sc, P2S

Inspection & Testing - Rango Inc., Koury, B2 Environmental

Project Management - Vanir, YNL

Parking Structure 3 Improvement Project (Measure V #124)

Architect – SVA Architects

Gender Neutral Bathrooms (Measure V #125)

Architect - TSK Architects

Athletic Facilities (Measure V #126)

Architect - TBD



Paid Vendors List

(Vendors that Received Payments from Bond Funds)

For the 12 month period July 1, 2022 to June 30, 2023 (FY 2022-23)

Adaptive Building Group

All Group Engineering (AGE)

ARC Printing
B2 Environmental
Cannon Design

Charter Communications
Chris Nelson and Associates

Commline

Dell Computer Dick Blick Art

Division of State Architect (DSA)

DLR Architects

Fagen Friedman and Fulfrost (FFF)

GeoLabs Grainger Inc

Harding Larmore Kuther

Icon West Construction Company

Identiv

ITSavvy

Jacobs Engineering
JH Technologies
JL Inspection

Little Architects

LPI

M6 Consulting McMurray Stern

Montgomery Hardware Nazerian Construction

Nth Generation

P2S

Pacific Office Design QDG Architecture Rango Inspection School Health Corp School Outfitters Shade Structures Inc Suttles Plumbing SVA Architects

TSK Architects

Twining

tk1sc

Vanir Construction Management

Virco Manufacturing Williams Scotsman